

EPHRAIM MOGALE LOCAL MUNICIPALITY

DRAFT INTEGRATED DEVELOPMENT PLAN

2020/2021

Table of Contents	
List of Acronyms	
Municipal Vision, Mission & Values	
Foreword by Municipal Mayor	9
Executive Summary by Municipal Manager	10
Chapter One – The Planning Framework	13
1.1 Introduction	13
1.2 Legislative Background and Policy Imperatives	13
1.3 Powers and Functions	22
1.4 IDP Institutional Mechanism	23
1.5 IDP Process Overview	24
1.6 Basis for IDP Review Process	31
1.7 MEC COMMENTS	31
Chapter Two – Municipal Profile	32
Description of Municipal Area	
2.1 Demographic Profile	
2.1.1 Population Trends and Ward Distribution	
2.1.2 Age and Gender Distribution	
2.1.3 Number of gender headed households.	
2.1.4 Educational Profile.	
2.1.4 Educational Frome	
2.1.3 Households Characteristics	
2.1.5 Employment Profile	
2.1.6 Income Categories	
2.1.7 Disability Analysis	38
Chapter Three – Situational Analysis	
3.1 Spatial Rationale	
3.1.1 Purpose of Spatial Analysis	
3.1.2 Hierarchy of Settlements	39
3.1.3 The settlement hierarchy of municipality	40
3.1.4 Land Use Composition and Management Tools	41
3.1.5 Land Claims Analysis	42
3.1.6 Spatial Rationale SWOT Analysis	43
Chapter Four – Environmental, Social and Economic Analysis	
4.1 Environmental Analysis	
4.1.1 Climate	
4.1.2 Land Form: Geology- Topography	
4.1.3 Pollution: Air – Water - Land	
4.1.4 Other Environmental issues.	
4.2 Social Analysis	
4.2.1 Integrated Human Settlements	
4.2.2 Health and Social Development	
4.2.3 Safety and Security	
4.2.4 Education	
4.2.5 Sports, Arts and Culture	
4.2,6 Telecommunication Services	
4.2.7 Cemetery and Cremation	52
4.3 Economic Analysis	52

4.3.1 The Structure of the Economy	
4.3.2 Key economic sectors	
4.3.3 Comparative and Competitive Economic Challenges	54
Chapter Five – Basic Services	57
5.1 Water and Sanitation Analysis	57
5.1.1Water Sources and Catchment Areas	57
5.1.2Access and Backlogs	58
5.1.3 District Initiatives	58
5.1.4 Free Basic Services	60
5.2 Energy and Electricity	61
5.2. 1Access and Backlogs	
5.2.2 Sources of Energy.	62
5.2.3 Alternative Sources of Energy	
5.2.4 Electricity and Energy Challenges	62
5.2.5 FBE Status Quo	
5.3 Roads and Storm-water	63
5.3.1 Access and Backlogs	
5.3.2Roads classification.	
5.3.3 State of Roads and Storm water	66
5.3.4Roads and Storm-water Challenges	
5.4 Waste Management	
5.4.1 Access and Backlogs	
5.4.2State of Waste Management	
5.4.3State of Land Fill Site	
5.4.4Waste Management Challenges	
5.5 Public Transport	
5.5.1Access and Backlogs	
5.5.2State of Public Transport	
5.5.3 State of Public Transport Facilities	
5.5.4Public Transport Challenges	
Chapter Six – Financial Analysis	69
Financial Viability	
6.1Municipal Financial Management Legislative Prescripts	
6.2Assessment of Municipal financial Status.	
6.3Revenue Management.	
6.4Expenditure Management	
6.5 Capital Expenditure	
6.6Asset and Liability Management	
Chapter Seven – Good Governance and Public Participation	75
7.1 Functionality of Mayoral Council and Committees	
·	
7.2 Relationship with Traditional Leaders	
7.3 IGR Structures	
7.4 State of Financial Entities	
7.5 State of CDWs	
7.6 Outline of Municipal Audit Outcomes	
7.7 Outline of Public Participation programmes	79
Chapter Eight – Municipal Transformation and Organizational Development	
8.1Institutional Analysis	
8.2 Institutional Structure/Organogram: Political and Administrative	
8.2.2State of Vacancy Rate	81

8.3 Human Resource Management System	82
8.4 Institutional HIV/AIDS Mainstreaming	
8.5 Council Special Programmes	
8.6 Performance Management System	
8.7 Information Communication Technology System (Internal and External)	83
Chapter Nine – Cross-cutting analysis	84
Chapter Ten – Municipal Priorities	86
Chapter Eleven – Municipal Strategies	113
Chapter Twelve-Projects and Budget Summary	200
Chapter Thirteen – Integration.	244
Approval	246

ACRONYMS

CBO: Community Base Organizations

COGTA: Corporative Governance and Traditional Affairs

COGHSTA: Corporative Government Human Settlements and Traditional Affairs

CFO: Chief Financial Officer

CMRA: Centre for Municipal Research & Advice

CPF: Community Policing Forum
CSF: Community Safety Forum

EU: European Union

EXCO: Executive Committee

EPMLM: Ephraim Mogale Local Municipality
EPWP: Expanded Public Works Programme

FMG: Finance Management Grant

GAMAP/GRAP: Generally Accepted Municipal Accounting Practice Generally Recognized

Accounting Practice

HIV/AIDS Human Immune Virus Acquired Immune Deficiency Syndrome

HOD'S: Head of Departments

IDP: Integrated Development Plan

ICT: Information Communication Technology

LGWSETA: Local Government Water Sector Education Training Authority

KPA: Key Performance Area

KPI: Key Performance Indicator

LED: Local Economic Development

LDP: Limpopo Development Plan

LNW: Lepelle North Water

LUMS: Land Use Management System

MFMA: Municipal Finance Management Act

MIG: Municipal Infrastructure Grant

MSCOA: Municipal Standards Chart of Accounts

MSIG: Municipal Systems Improvement Grant

MTAS: Municipal Turn-Around Strategy

NGO: Non-Governmental Organizations

NDP: National Development Plan
OHS: Occupational Health & Safety

OPMS: Organizational Performance Management System

PGDS: Provincial Growth & Development Strategy

PMS: Performance Management System

PR: Proportional Representative

PRO: Public Relations Officer

RDP: Reconstruction & Development Program

SABS: South African Bureau of Standards

SCM: Supply Chain Management

SDBIP: Service Delivery Budget Implementation Plan

SDF: Spatial Development FrameworkSDM: Sekhukhune District Municipality

SETA: Sector Education Training Authority

SLA: Service Level Agreement

SONA: State of the Nation Address

SOPA: State of the Province Address

SODA: State of the District Address

SPLUMA: Spatial Planning Land Use Management Act

SWOT: Strength Weakness Opportunity Threats

TLC: Transitional Local Council

TRC: Transitional Regional Council

VIP: Ventilated Improved Pit latrine

WTW: Water Treatment Works

WWTW: Waste Water Treatment Works

VISION, MISSION & VALUES

a) VISION

Vision and Mission statements are the starting points for strategy development. As a rule, vision and mission are determined early on in the strategic planning process. There is an on-going debate about which begets which

- Does mission stem from vision?
- Does vision evolve from mission?
- Is it an iterative process?

In fact, vision is that igniting spark that can inspire and energise people to do better. The focus of a vision is to reach out hungrily for the future and drag it into the present. To quote Tom Peters, "Developing a vision and living it vigorously are essential elements of leadership". The latest trend in many organisations is to apply the "VIP" approach i.e. "Vision Integrated Performance."

Articulating a vision is the soul-searching activity, where an organisation tries to answer the critical questions like `why are we here' and 'where are we today'? This analysis of the present is essential, because it provides the true picture of today from where we begin the journey towards the future. The vision is a compelling but not controlling force that shows us where we want to be.

The vision, mission and values of the municipality were reviewed and debated during last years' Lekgotla and the following statement reflects the vision adopted by Council:

"Agricultural Hub of choice"

The political and administrative delegates attending the 2020/21 Lekgotla concurred that the vision statement crafted the previous year will articulate the future destination of the Ephraim Mogale Local municipality for the next 20 years and beyond.

c) MISSION

As in the case of the vision statement the political and administrative delegates agreed that the existing mission statement crafted last year would remain without amendment.

The existing Mission statement of the Ephraim Mogale Local municipality reads as follows

"To involve the community in the economic, environment and social development for sustainable service delivery"

Subsection 2 of section 152 of the Constitution is prescriptive in what the municipality must strive to achieve, within its financial and administrative capacity, to achieve the objectives set out in subsection (1). The mission statement outlined above fully conforms to section 152 of the constitution as it guides the municipality towards ensuring that the mission statement adheres to the intent of the constitution for local government organisations.

d) VALUES

It is commonly known that incorrect assumptions about an organisational value system can lead to misunderstandings at best and result in failed projects and lack of provision of basic services at worst.

Hence, a value system is a fundamental belief that is inculcated and practiced in the organisation. In fact, the organisational culture is often dependent on its value systems. It must be remembered that unless these values are internalised by one and all in the organisation, they derive into the so called "nice to have kind of thing" or beautiful wall hangings.

The key fact about culture stands out, namely organisational value systems impact the way the organisation progresses and poses the following questions:

- What is important to our organisation?
- How are decisions made?
- Who is in charge?
- How do I relate to other employees and groups within our organisation?
- What behaviour is rewarded and recognised?
- What is compensation based upon?

These are cardinal questions of which if answered honestly will define the culture of the organisation. As in the case of the vision and mission statements the opportunity was taken last year to review the existing value system of Ephraim Mogale Local Municipality and it was agreed by all delegates to amend the current values from seven (7) to six (6), which are reflected in the table as follows

Value	Description
Communication	Everybody is empowered within the whole community
Transparency	Invite and encourage public sharing and democratic participation in council's activities.
Commitment	Focus and concentrate on council's core activities in a consistent manner.
Transparency	Conduct council's business in a fair, responsible, flexible, equitable and honest manner.
Accountability	Report regularly to all stakeholders regarding council's actual performance.
Teamwork	In all aspects of conducting ourselves and our mandate, we will focus on service excellence.



Foreword by Municipal Mayor

During the first year in the office after the local government election, municipalities are required to draft a five years Integrated Development Plan (IDP), which the Ephraim Mogale Local Municipality has drafted 2016 - 2021 IDP. Year-on-year, municipalities are required to review the IDP and adopted it with the new financial year budget. The main reason why Annual Budget and IDP are adopted by council together is to make sure that both two documents talk or are align to each other.

The reviewed IDP is developed as per requirement of Chapter 4 of System Act (no 32 of 2000) were communities are required and encouraged to participate in the affairs of the municipalities. A through consultations with our communities in all 16 Wards and stakeholders of the municipality was done and new priorities of service deliveries made, the new priorities as out-line in the review IDP are part of the commitment by our municipality and understanding of limited resources by our communities in making a better life for all.

The Ephraim Mogale Local Municipality's IDP and the draft Budget allocation for the upcoming financial years will always be a balance between the community needs and developmental strategies as advocated by both the National Development plan (NDP) and Limpopo Development Plan (LDP).

The Ephraim Mogale Local Municipality, just like any other municipality is faced with limited financial resources. As rural or main characterised by its rural nature, the municipality cannot collect maximum revenue to channel it into the development that will improve the life of our communities.

The draft Annual Budget as aligned to IDP, is presented with those challenged that it won't address all the needs of our communities, but to, contribute towards the betterment of the life of our communities. As municipality, we believed that little as it is, it will make a huge different in our lives.

Our sincere gratitude goes to our Communities, Magoshi (Traditional Leaders) and Stakeholders for understanding the municipality during this consultation processed, Members of the Executive Committee, Councillors, and officials. You all always shows a maximum commitment and participated and gave unwavering support to all of us and your municipality in general.

Thank you for ensuring that we have aligned IDP and Budget that will enhance economic growth, assist with sustainable service delivery and strive for a better life for all.

CLLR MOTHOGWANE MD THE HONORABLE MAYOR

Executive Summary of the Municipal Manager



The IDP has to be reviewed annually in order to:

- Ensure its relevance as the Municipality's Strategic plan
- Inform other components of the Municipal business process including institutional, financial, planning and budgeting
- Inform the cyclical inter-governmental planning and budgeting cycle.

For the IDP to remain relevant, a municipality must assess its performance and the achievements of its targets and strategic objectives. The IDP will therefore have to reflect the impact of successes as well as corrective measures to address challenges. The IDP , as Ephraim Mogale Municipality's strategic plan, informs municipal decision-making as well as all business processes, The IDP process must inform the municipality's financial and institutional planning and most importantly, the drafting of the annual budget.

The IDP and budget processes are two distinct but integrally linked processes which must be coordinated to ensure the IDP and budget related policies and the tabled budget are mutually consistent and credible.

The IDP process will address internal and external circumstances that impact on the propriety issues, objectives, strategies, projects and programs of integrated as reflected below figure 1.

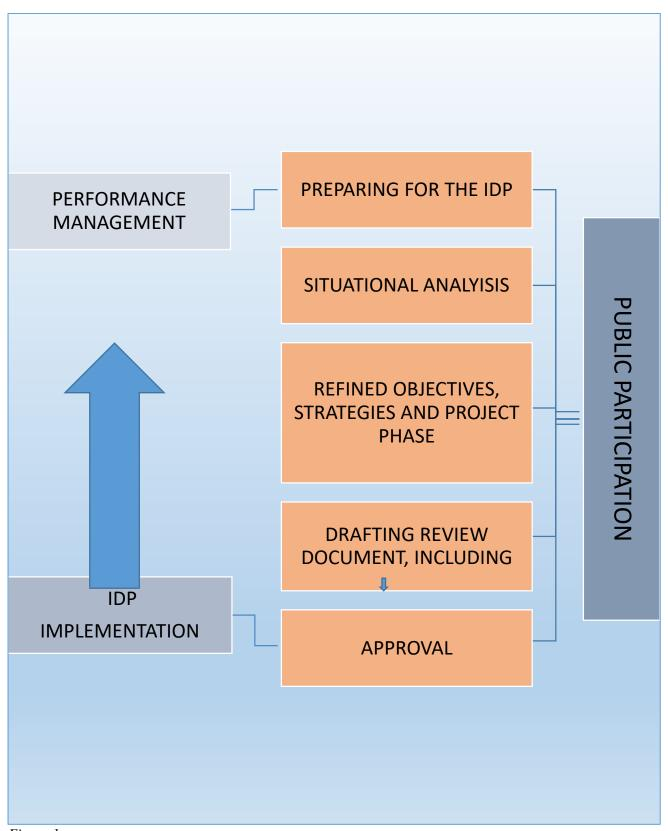


Figure 1

Key Elements to be addressed during this Process

During the process of deepening strategic influence of the IDP, consideration to the constantly changing environment impacting on the municipality needs to be considered too. In general terms the review then also addresses the following:

- Incorporation of comments from various Role Players
- Incorporate comments from Provincial MEC
- Review and inclusion of new/additional information
- Weakness through self-assessment
- Alignment of Sector Plans
- Alignment of IDP with Provincial Programmes and Policies

This executive summary gives a concise overview of the municipality, its current situation, key challenges and opportunities. It also highlights priorities, strategic to improve the situation, how progress will be measured as well as powers and functions of the municipality.

CHAPTER 1 – THE PLANNING FRAMEWORK

1.1 Introduction

The IDP as a primary outcome of the process of integrated development planning, is a tool for bridging the gap between the current reality and the vision of alleviating poverty and meeting the short-term developmental needs of the community and stakeholders within the municipality area and eradicating poverty from our municipality over a long-term in an effective, efficient and sustainable manner.

1.2 Legislative background and policy imperative

The constitution of the Republic of South Africa (Act 108 of 1996) is the supreme law of the country and has fundamental aims to protect human rights and promote democratic governance. The constitution also provides for a new approach to govern on national, provincial, and local government levels. The constitutional mandate that the constitution gives to local government, is to:

- Provide democratic and accountable government for all communities.
- Ensure the provision of services to communities in a sustainable manner.
- Promote social and economic development.
- Promote a safe and healthy environment.
- Encourage the involvement of communities and community organizations in the matters of local government.

The White Paper on Local Government expects municipalities to be working with citizens and groups within the community to fin sustainable ways to meet their economic, social and material needs plus improve the quality of their lives.

The Municipal Systems Act (MSA 2000) defines the IDP as one of the core functions of a municipality and makes it a legal requirement for every council to adopt a single, inclusive and strategic plan for the development of its municipality.

Other laws amongst others that provide guidelines for the development of IDPs include:

The Local Government Translation Act second Amendment Act 1996 (Act 97 of 1996);

The Municipal Demarcation Act, 1998 that provides the framework for the on-going demarcation process;

The Municipal Structures Act, 1998 that defines the institutional settings for the municipalities and describe core functions and responsibilities; The National Environment Management Act 1998; The Water Service Act, 1997; Regulations passed in terms of the Environment Conversation Act, 1989; and Municipal Finance Management Act 56 of 2003 that seeks to secure sound and sustainable management of the financial affairs of the municipalities and other institutions of the local sphere of government.

1.2.1 Framing the 2020/2021 IDP

The 2020/21 IDP was prepared within the legal and policy requirements, opportunities provided and challenges posed by the local, provincial and national context.

1.2.2 The National Planning Context

Ephraim Mogale Local Municipality is aware of the critical challenges facing the country as a whole, as well as the National Strategies Priority Areas to meet those challenges. The government has identified five priority areas for the next five years:

• Creation of decent work and sustainable livelihoods;

- Education;
- Health:
- Rural Development, food security and land reform; and
- The fight against crime and corruption.

In order to achieve these objectives the performances and development impact of the state will have to vastly be improved. While capacity building, better systems, a greater focus on implementation, and improved performance management will play a key part in this endeavour, integration, alignment and strategy between the actions of the three spheres government are important.

As decided by Cabinet around aligning the NDP, LDP and IDPs, the key to this activity is ensuring that the three spheres of government use the common platform of (1)"need/poverty" and (2) "developmental potential" as espoused in the NDP to analyse the space economy of their areas of jurisdiction. In addition to this decision it requires for the role of the IDPs of the municipalities in determining and structuring public investment and development spending to be drastically strengthened. This means that municipalities should play a greater role in determining priorities and resources allocation. The IDPs have become far more decisive on the areas of need and development.

The National Development Plan focuses amongst others on the following;

- The active efforts and participation of all South Africa in their own development
- Redressing the injustices of the past effectively
- Faster economic growth and higher investment and employment
- Rising standards of education, a healthy population and effective social protection
- Strengthening the links between economic and social strategies
- Collaboration between the private and public sector

The Local Government Back To Basics Strategy

The Local Government Back to Basics Strategy (B2B) its main core services that local government provides i.e. clean drinking water, sanitation, electricity, shelter, waste removal and roads which are the basic human rights enshrined in our constitution and Bill of Rights. This strategy comes after local government facing challenges in rendering services to the communities and majority of municipalities in the country to account mainly in financial management and continuous negative audit outcomes. The following are Local government programmes which municipalities will work to ensure:

1. Basic Service: Creating conditions for decent living

- Municipalities must deliver the basic services (basic water, sanitation, electricity, waste removal etc.)In addition to the above, municipalities must ensure that services such as cutting grass, patching potholes, working robots and street lights and consistent refuse removal are provided.
- Council to ensure proper maintenance and immediate addressing of outages or maintenance issues to ensure continuity of service provision
- Municipalities must improve mechanisms to deliver new infrastructure at a faster pace whilst adhering to the relevant standards
- Increase of Community Work Programme sites targeting the unemployed youth in informal settlements to render day to day services such as cutting grass, patching potholes, cleaning cemeteries, etc.
- Extend reach of basic services to communities living in informal settlements by providing temporary services such as:(i)potable water,(ii)temporary sanitation facilities,(iii)grading of gravel roads and (iv)refuse removal

2. Good governance

- Municipalities will ensure transparency, accountability and regular engagements with communities.
- All municipal structures must be functional and meet regularly.
- Council meetings to sit at least quarterly.
- All Council Committees must sit and process items for council decisions.
- Clear delineation of roles and responsibilities between key leadership structures.
- Functional oversight committees must be in place, e.g. Audit committee and Municipal Public Accounts Committees (MPAC)

3. Public Participation: Putting people first

- Implement community engagement plans targeting hotspots and potential hotspots areas.
- Municipalities to implement responsive and accountable processes with communities.
- Ward committees must be functional and Councillors must meet and report to their constituencies at least quarterly
- Utilise the Community Development Workers (CDWs), Ward committees and Ward councillors to communicate projects earmarked for implementation.
- PR Councillors need to represent the interests of the municipality as a whole and ensure that effective oversight and leadership functions are performed.
- Municipalities must communicate their plans to deal with backlogs.
- Municipalities to monitor and act on complaints, petitions and other feedback.

4. Sound financial management

- All municipalities must have a functional financial management system which includes rigorous internal controls.
- Cut wasteful expenditure.
- Supply Chain structures and controls must be in place according to regulations and with appropriate oversight.
- All Budgets to be cash backed.
- Ensure that Post Audit Action Plans are addressed.
- Act decisively against fraud and corruption.
- Conduct campaigns on "culture of payment for services" led by Councillors.
- Conduct campaigns against "illegal connections, cable theft, manhole covers" etc.

5. Building capable institutions and Administrations

- All municipalities enforce competency standards for Managers and appoint persons with the requisite skills, expertise and qualifications.
- All staff to sign performance agreements.
- Implement and manage performance management systems.
- Municipal management to conduct regular engagements with labour.

1.2.3. Limpopo Provincial Government Strategic Objectives

The Limpopo Development Plan (LDP) is an official directive for development planning in the Province of Limpopo for the planning periods **2015-2020**. The thrust of the plan is to identify the areas of economic significance or unlock competitive sectors of development, **with six specific objectives reassembled below:**

- Create decent employment through inclusive economic growth and sustainable livelihoods
- Improve the quality of life of citizens
- Ensure sustainable development
- Raise the effectiveness and efficiency of a developmental public service
- Promote vibrant and equitable sustainable rural communities
- Prioritise social protection and social investment

1.2.4 The Local Planning Context

At the local level, a number of fundamental issues impact on the planning processes of Ephraim Mogale Local Municipality. Firstly, the municipality is informed by National, Provincial and District programmes such NDP, New Growth Path, NDP, IDP and the District Growth and Development Summit (DGDS).

Secondly, and most important its geographical location and key features such agro-processing and tourism if optimal utilised may see the rapid development.

The 2019/20 Ephraim Mogale Local Municipality IDP is a continuation of the drive towards the alleviation of poverty over a short term and eliminating of endemic poverty over the longer period. This IDP also focuses on the Presidential call around the alignment of the National Development Perspective (NDP), Provincial Employment Growth and Development Plan (LDP) and the Municipalities IDPs.

At the core of the 2020/21 IDP is the challenge and commitment to;

- Deepen local democracy,
- Enhance political and economic leadership,
- Accelerate service delivery,
- Build a developmental local government,
- Ensure that the municipal planning and implementation are done in an integrated manner within all spheres of government.

1.2.5 Summary of Actions in the State of the Nation Address 13th February 2020

President Cyril Ramaphosa as he opened his address noted;

It is 30 years since Nelson Rolihlahla Mandela walked out of the gates of Victor Verster Prison, a moment in our history that signalled perhaps more vividly than any other that freedom was at hand. As he stood on the balcony of Cape Town City Hall to address the masses who had come in their tens of thousands to welcome him, he said: "Our march to freedom is irreversible. We must not allow fear to stand in our way."

Now, 30 years later, as we continue our onward march to improve the lives of our people, as we confront great challenges, as we endure troubled times, we too cannot allow fear to stand in our way.

The President has delivered his inaugural state of the nation address (Sona) as head of state, one which took a stern stance on land reform, economic transformation, improving various sectors and fighting corruption.

Transformation

Support black industrialists – to build a new generation of black and women producers that are able to build enterprises of significant scale and capability.

Use competition policy to open markets to new black entrants.

Invest in the development of township and rural enterprises.

Infrastructure

Auditor-General works to reduce irregular expenditure, by shifting government spending from consumption expenditure to investment in infrastructure, aiming to improve the state of public finances.

Small business, co-ops, township enterprises

National Youth Development Agency and the Department of Small Business Development will provide grant funding and business support to 1.000 young entrepreneurs in the next 100 days – starting tomorrow

Create a larger market for small businesses-designate 1.000 locally produced products that must be procured from Small, Medium and Micro Entreprises.

Land and agriculture

Implementation of key recommendations of the Presidential Advisory Panel on Land Reform and Agriculture to accelerate land redistribution, expand agricultural production and transform the industry.

Government stands ready – following the completion of the Parliamentary process to amend section 25 of the Constitution –to table an Expropriation Bill that outlines the circumstances under which expropriation of land without compensation would be permissible.

Fourth industrial revolution

The Presidential Commission on the Fourth Industrial Revolution has made far-reaching recommendations that impact on nearly every aspect of the economy and in many areas of our lives.

Health and NHI

6.8 million South Africans know their HIV status, about the five million people who have been initiated on antiretroviral treatment and the 4.2 million people whose HIV viral load is, as a consequence, undetectable.

Noted the enthusiastic support from South Africans during public hearings on the National Health Insurance (NHI) and are putting in place mechanisms for its implementation following conclusion of the Parliamentary process. In preparation for the NHI, 44 million people have been registered at over 3.000 clinics in the electronic Health Patient Registration System, and are now implementing this system in hospitals.

Education

It is the reality of a youthful population that has more access to education than ever before and which is achieving steadily improving outcomes.

About 2.4 million children are in Early Childhood Development (ECD) centres and pre-school.

81% of learners passed matric last year, with an increasing proportion coming from rural and township schools.

720.000 students received state funding for Technical and Vocational Education and Training (TVET) colleges and universities last year.

State/governance

Several state-owned enterprises (SOEs) are in distress, and our public finances are under severe pressure.

After years of state capture, corruption and mismanagement, the government is working to ensure that all SOEs are able to fulfil their developmental mandate and be financially sustainable.

Fixing public finances- low levels of growth mean that the state is not generating enough revenue to meet its expenses, public debt is heading towards unsustainable levels, and spending is misdirected towards consumption and debt-servicing rather than infrastructure and productive activities.

Corruption/State Capture

The public sector fights against corruption and state capture. And sectors should work together to root out corruption and strengthen the rule of law.

The need to upgrade current culture of reporting crime when we see it being committed.

The Zondo Commission of Inquiry into State Capture continues with its critical work with the full support of government and other institutions.

1.2.6 2019 SOPA highlights

Premier Chupu Stanley Mathabatha gave feedback and told guests more about government's successes and plans for the year ahead in his State of the Province Address (SOPA) at the fifth opening of the Limpopo Legislature last Friday February 27, 2019

Basic services:

Through the Municipal Infrastructure Grant (MIG) alone an additional 75 491 households have been provided with potable drinking water, 2 167 more households connected to decent sanitation facilities, an additional 135 559 households provided with access to refuse removal and an additional 15 620 households electrified.

Housing:

The premier expressed his concern on the slow pace at which houses are being built, with only just over 700 new housing units built this year and over 300 houses rectified which had structural defects. Altogether 1 700 sites were handed over to those who can afford and are willing to build their own houses. This will increase to 2 841 by the end of this financial year.

Premier Mathabatha said Limpopo can no longer afford to return allocated budget (grants) while people continue to be homeless and he has directed the MEC of Cooperative Governance, Human Settlements and Traditional Affairs (CoGHSTA) to develop and implement a turn-around plan to ensure capacity to deliver more houses is enhanced. He added Limpopo needs to strengthen the spending of MIG as there is a strong relationship between adequate MIG spending and proper planning.

Water challenges:

Mathabatha said domestic, agriculture and mining users should begin to take practical steps to save water. In October a provincial water and sanitation summit will be convened to review progress made on the implementation of the resolutions of the last summit.

House of Traditional Leaders:

The Kgatla Commission, tasked to deal with traditional leadership disputes, has completed its job.

"We will be working with the Provincial House of Traditional Leaders and all affected leaders to deal with any other outstanding matter, including the findings and recommendations of the commission," Premier Mathabatha said.

Economy:

Despite Limpopo recording the largest employment gains with 62 000 new jobs created in the second and third quarters last year, in quarter four the province lost 35 000 jobs, largely attributed to the decline in the mining sector, where 15 000 jobs were lost, and trade sectors.

The appointment of the Musina-Makhado Special Economic Zone (SEZ) board is in the process of being finalised. This will be followed by the recruitment and appointment of technical staff to support and implement the SEZ projects. An amount of R147 million has been set aside to support the roll-out of basic infrastructure in the receiving SEZ municipalities of Musina and Makhado.

Infrastructure rollout:

Premier Matahbatha said starting from March, 62 storm-damaged schools will be renovated at around R730 million. An amount of almost R250 million was set aside to improve healthcare infrastructure across the province. Altogether R32 million was budgeted for the construction of the Molemole Agricultural Offices, construction of which is expected to commence by May this year and R20 million was set aside for the maintenance of 211 Early Childhood Development (ECD) facilities in Limpopo.

Agriculture:

Five districts were affected with an insurgence of fall army worm, posing a serious threat to food security in the province. Farmers were urged to be in touch with the Department of Agriculture and Rural Development at first sight of any strange worms on their farms.

Tourism:

There is a challenge for the province to do more to attract a greater number of foreign tourists and Premier Mathabatha directed the MEC of Economic Development, Environment and Tourism (Ledet) to develop a tourism strategy to address this challenge.

Limpopo Connexion, a subsidiary of the Limpopo Economic Development Agency (Leda), started with the first phase of the rollout of a broadband telecommunication network infrastructure.

Health

The number of healthcare facilities that have reached the ideal clinic status has increased from 77 to 115 and 56 of the primary healthcare facilities operate on a 24-hour basis, while almost 270 of the public health facilities have access to broadband connectivity.

Neo-natal infrastructure projects have been completed at hospitals and four clinics built. Five new clinics will be finalised this financial year, the Thabazimbi Hospital mortuary, the out-patient departments at Matlala, Philadelphia and Dr CN Phatudi Hospitals will also be completed this year.

Maternal HIV vertical transmission has decreased from 1,2% last year to 0,96% this year.

Transport and community security:

Construction of the state-of-the-art Limpopo Traffic College facility is expected to commence in August at an estimated value of R53 million.

The province dominated the recent SAPS National Excellence Awards function and Premier Mathabatha saluted the men and women in blue who represented the province at this function.

Corruption:

Provincial departments, the State-owned Enterprises (SOEs) and municipalities were directed to ensure all outstanding investigations related to corruption and maladministration are concluded without any further delay. Consequence management should be implemented without fear or favour.

Premier Mathabatha committed himself to strengthen the Limpopo Anti-Corruption Forum to coordinate the efforts against corruption.

Electronic Vehicle Trip Monitoring Systems were installed on 425 subsidised buses to ensure government gets value for money and all buses will be equipped with these tracking systems.

Youth:

During the 2019/20 financial year, more than 2 300 young people were placed in internship and learnership programmes. A significant number of these have since been absorbed permanently by both the government and the private sector. Through the Construction Skills Education Training Authorities (Seta), R17 million was used to train 420 young people as artisans and 170 young people are recruited currently in partnership with the Manufacturing and Engineering SETA in a R19,9 million programme. More than 1 000 young people received bursaries last year.

To support and nurture young sporting talent, more than 860 schools, clubs and hubs will be supplied with supporting equipment and attire. Capacity building training for coaches, technical officials and team managers will be provided.

Governance:

HODs for all provincial departments were appointed last year. Premier Mathabatha commended the Treasury and the Limpopo Gambling Board for receiving clean audit opinions and urged all departments and municipalities to strive towards achieving clean audits.

1.3 Powers and functions

Function	Municipal Authority	District Authority	Remarks
1.Air Pollution	Yes		
2.Building regulations	Yes		
3.Child care facilities	Yes		

Function	Municipal Authority	District Authority	Remarks
4.Electricity reticulation	Yes		Municipality holds distribution license for Marble Hall town only and ESKOM holds license to distribute to all other villages/residential areas.
5.Fire fighting	No	Yes	
6.Local tourism	Yes		
7.Municipal airport	Yes		
8.Municipal planning	Yes		
9.Municipal Health Service		Yes	
10.Municipal Public Transport	Yes		Bus & Taxi rank in private ownership
11.Pontoons & Ferries	Yes		
12.Storm water	Yes		
13.Trading regulations	Yes		
14.Water (potable)		Yes	
15.Sanitation		Yes	
16.Beaches and amusement facilities	Yes		
17.Billboards and the display of advertisements in public places	Yes		
18.Cemetries,funeral parlours and crematoria	Yes		
19.Cleansing	Yes		
20.Control of public nuisance	Yes		
21.Control of undertakings that sell liquor to the public	Yes		
22. Facilities for the accommodation, care and burial of animals	Yes		
23.Fencing and fences	Yes		
24.Licensing of dogs	Yes		
25.Licensing and control of undertakings that sell food to the public	Yes		
26.Local amenities	Yes		
27.Local sports facilities	Yes		
28.Markets	Yes		
29.Municipal Abattoirs	Yes		
30.Municipal parks and recreation	Yes		
31.Municipal roads	Yes		
32.Noise pollution	Yes		
33.Pounds	Yes		
34.Public places	Yes		
35.Refuse removal refuse dumps and solid waste disposal	Yes		The land fill site in Marble Hall town is licenced and authorised
36.Street trading	Yes		
37.Street lighting	Yes		
38.Traffic and parking	Yes		
39.Registration authority	Yes		

1.4 IDP INSTITUTIONAL MECHANISM

The following table portrays the structures/stakeholders, composition, and their roles and responsibilities in respect of the Integrated Development Planning Process in Ephraim Mogale Local Municipality

IDP STRUCTURES, ROLES and RESPONSIBILITIES

Structure/Stake holders	Composition	Roles and Resposibilities	
Council Executive Committee	 All Councillors Mayor, Portfolio Chairpersons and members of the management Committee 	 Approves the Process Plan, IDP and Budget Mayor Chairs IDP Forum meetings EXCO decides on the Process Plan and makes recommendation to the council 	
IDP (Technical) Committee	 Municipal Manger IDP/PMS Manager Section 57 Managers (Infrastructure Services, Budget & Treasury services , Planning & Economic Development, Community services, Corporate services) Portfolio Committee Sectional Heads Communication Officer 	 Provide technical expertise and support Ensure that the annual municipal budget and Service Delivery and Budget Implementation Plan are linked to and based on the IDP 	
IDP Representative Forum	 Mayor Executive Committee Members Councillors IDP Steering Committee Traditional Leaders Ward Committees Representative of Organised Groups Sector Departments and Parastatals Sekhukhune District Municipality 	 Review organisational performance, IDP and discuss future plans Consider and comment on departmental business plans and the draft budget for the identified projects in the business plans Represent interest of their constituents in the IDP process Provide organizational mechanism for discussion, negotiation and decision making amongst stakeholders Monitor the performance of the planning and implementation process 	
Ward Committees and Ward Councillors	All Ward Councillors	 Link the planning process to their wards Assist in the organising of public consultation and participation Review ward development plans in line with changing circumstances by giving details of village situational analysis and the progress on implementation of projects in each village 	

1.5 IDP PROCESS OVERVIEW: STEPS AND EVENTS

The IDP/Budget process Plan was approved by Ephraim Mogale Local Municipality Council on 26 July 2019.

The activities that transpired during the Ephraim Mogale Local Municipality IDP review are presented in the following table

IDP & BUDGET PROCESS PLAN

TARGET DATE	OUTPUT REQUIRED	COORDINATO	STAKEHOLDERS
Dlammin a Dhaga		R	
Planning Phase 05 July 2019	Refinement of the draft approved process plan and awareness in accordance with provincial and district.	IDP manager and CFO	MM, Directors and Managers
08 July 2019	Submission draft Process plan to portfolio committee	IDP Manager	MM, Managers and Directors
18 July 2019	Submission Draft Process Plan to Exco	Mayor and Exco	Mayor, Exco, MM, and Directors
26 July 2019	Table the process plan to council	Mayor and Exco	Mayor, Exco, All councillors, MM and Directors.
Analysis phase			
12 July- 20 September 2019	 b) Leadership Guidelines c) Municipality Technical Development Analysis d) Community and Stakeholders Development Analysis. e) Institutional analysis f) Economic analysis g) Socio-economic analysis h) Spatial analysis i) In-depth analysis and identification of key Development priorities 	IDP Office	All wards
04 October 2019	IDP Technical committee	MM	MM, Directors and Managers
08 October 2019	IDP Steering Committee	Mayor and Exco	Exco, MM, Directors and Managers
10 October 2019	IDP rep forum	Mayor and Exco	Mayor, Exco, All Councillors, MM, Directors and Managers
11 October 2019	Table the analysis phase to portfolio committee	IDP Manager	MM, Directors and Managers
17 October 2019	Table Analysis Phase to Exco	MM	Mayor, Exco, MM and Directors
23 October 2019	Table the analysis phase to council	Mayor	Exco and all Councillors
Strategies Phase			•
22 October-15 November 2019	Departmental Strategic Phase session	IDP manager	All Directors

TARGET DATE	OUTPUT REQUIRED	COORDINATO R	STAKEHOLDERS
27-29 November 2019	Institutional strategic planning session	Mayor and Exco	Mayor, Exco, All councillors MM, directors and Managers
05 December 2019	IDP Rep Forum	Mayor, Exco	Mayor, MM, and Directors
06 December 2019	Table the strategic phase to Exco	MM	Mayor, Exco, MM and Directors.
6 December 2019	Table the strategic Phase to Council	MM	Mayor, Exco and all Councillors, MM and all Directors
Project Phase			
10 January 2020	IDP/Budget/PMS Technical Committee to consider projects	MM	MM, Directors And Managers
17 January 2020	IDP/Budget/PMS Steering committee to consider projects	Mayor and Exco	Mayor, Exco, MM, and Directors
24 January 2020	IDP/Budget/PMS Rep forum	IDP Manager	Mayor, Exco, all councillors, Sector Departments, ward committee and CDW's.
Integration phase	Andit Committee	IDD Managan	Marian MM and
03 February 2020	Audit Committee Consider IDP	IDP Manager	Mayor, MM, and Directors
06 March 2020	Joint Portfolio Committee Consider Draft IDP	IDP manager	MM, Directors and Managers
18 March 2020	Draft IDP and Budget Table to Exco	IDP Manager	MM, Directors and Managers
27 March 2020	Draft IDP and Budget table to Council	Mayor and Exco	Exco and All Councillors
10 4 '1 2010	Consider Draft IDP/Budget	IDD 1	C '4' 1 4
10 April 2019	Issue public notice on the tabled 2019/2020 Draft IDP/Budget in newspaper and placement of the document on the municipal website.	IDP and Communication	Communities and other stakeholders
10 April 2020	Submit Draft IDP and Budget to relevant authorities for assessment (CoGHSTA, National & provincial treasuries and direct Municipality) 10 Days after tabling	MM and CFO	IDP/ Budget
13-24 April 2020	Public participation on Draft IDP/Budget in all Clusters	Public Participation, IDP and Budget	Community and Stakeholders
Approval			
30 April 2020	IDP/Budget Technical Committee Considering input from Community	IDP manager	MM, Directors and Managers
03 May 2020	Considering input from Community IDP Steering Committee	Mayor and Exco	Mayor, Exco, MM and
	Consider input from the community		Directors

TARGET DATE	OUTPUT REQUIRED	COORDINATO R	STAKEHOLDERS
07 May 2020	Audit Committee	MM	MM, Directors and Managers
08 May 2020	Joint Portfolio Committee Consider final IDP/Budget	IDP manager	MM, Directors and Managers
20 May 2020	Final IDP/Budget to Exco	MM	Mayor, Exco, MM and Directors
27 May 2020	Final IDP and Budget table to Council Consider final IDP/Budget	IDP Manager	MM, Directors and Managers
05 June 2020	Issue Public Notice on the adopted 2020/21 IDP/ Budget in newspapers and placement of documents on the municipal website	IDP, Communication	Communities
06 June 2020	Submit adopted IDP and Budget to relevant Authorities (CoGHSTA, National & provincial treasuries, district Municipality) 10 Days after adoption	MM & CFO	IDP/Budget

Performance Management Timetable

ACTIVITY	SUBMISSION DATES	RESPONSIBILITY	CO- ORDINATOR
Fourth Quarter Performance	PMS	All Departments	PMS Section
Report 2018-2019	08 July 2019	The 2 sparsing mass	
	Internal Audit		
	10 July 2019		
	Audit Committee		
	13 July 2019		
	Portfolio Committee		
	15 July 2019		
	EXCO Lekgotla		
	23 July 2019		
	EXCO		
	23 July 2019		
	Council		
	26 July 2019		
	Submission to CoGHSTA,		
	CoGTA, LPT & NT		
	31 July 2019		
Annual Performance Report		All Departments	PMS Section
2018-2019	01 August 2019		
	Internal Audit		
	05 August 2019		
	Audit Committee		
	13 August 2019		
	Portfolio Committee		
	15 August 2019		
	EXCO		
	21 August 2019		
	Council		

ACTIVITY	SUBMISSION DATES	RESPONSIBILITY	CO- ORDINATOR
	28 August 2019 Submission to CoGHSTA, CoGTA, LPT & NT 30 August 2019		
First Quarter Performance Report 2019-2020	PMS 07 October 2019 Internal Audit 09 October 2019 Audit Committee 14 October 2019 Portfolio Committee 15 October 2019 EXCO Lekgotla 23 October 2019 EXCO 23 October 2019 Council 29 October 2019 Submission to CoGHSTA, CoGTA, LPT & NT	All Departments	PMS Section
Second Quarter Performance Report 2019-2020	31 October 2019 PMS 10 January 2020 Internal Audit 13 January 2020 Audit Committee 14 January 2020 Portfolio Committee 15 January 2020 EXCO 16 January 2020 EXCO Lekgotla 22 January 2020 Council 29 January 2020 Submission to CoGHSTA, CoGTA, LPT & NT 31 January 2020	All Departments	PMS Section
Mid-Term Performance Report 2019-2020	PMS 10 January 2020 Internal Audit 13 January 2020 Audit Committee 14 January 2020 Portfolio Committee 15 January 2020 EXCO 16 January 2020 EXCO Lekgotla 22 January 2020	All Departments	PMS Section

ACTIVITY	SUBMISSION DATI	ES	RESPONSIBILITY	CO- ORDINATOR
	Council 29 January 2020 Submission to CoGTA, LPT & NT 31 January 2020 Submission to CoGTA, LPT & NT 30 July 2019	CoGHSTA,		
Annual Report 2018-2019	PMS 10 January 2020 Internal Audit 13 January 2020		All Departments	PMS Section
	Audit Committee 14 January 2020 Portfolio Committee			
	15 January 2020 EXCO 16 January 2020			
	Council 29 January 2020 Submission to CoGTA, LPT & NT	CoGHSTA,		
	31 January 2020 Submission to CoGTA, LPT & NT 30 July 2019	CoGHSTA,		
Third Quarter Performance Report 2019-2020	PMS 06 April 2020 Internal Audit 09 April 2020		All Departments	PMS Section
	Audit Committee 13 April 2020 Portfolio Committee 15 April 2020 EXCO			
	21 April 2020 EXCO Lekgotla 22 April 2020 Council 29 April 2020			
	Submission to CoGTA, LPT & NT 30 April 2020	CoGHSTA,		

1.6 Basis for IDP Review Process

The preparation and review of the IDP is a continuous process providing a framework for all development planning in the municipality. As such the IDP is not only annually assessed in terms of delivery and the prevailing conditions in the municipality, but also improved upon each and every year. The following aspects informed the 2020/21 IDP Review process:

- Updating baseline information to ensure sound decision-making in addressing service delivery gaps;
- Meeting the national targets in terms of service provisioning;
- Responding to key issues rose in the 2020 State of the Nation and Provincial Addresses focusing on "job creation through massive infrastructure development".
- Aligning Sector Departments' strategic plans to the municipality service delivery programmes;
- Strengthening focused Community and stakeholder participation in the IDP processes;
- Meeting targets in terms of the KPAs of the local government strategic agenda;
- Responding to the Community priorities for 2020/21
- Responding to issues raised during the municipality Assessment (SWOT);
- Updating and developing pending sector plans and programmes of the IDP
- Revising the vision, mission, objectives, strategies, programmes and projects; and
- Alignment of IDP, Budget and PMS activities.
- National Key Priority Areas and the National Outcomes

•

1.6 MEC comments

2015/2016	2017/18	2019/2020
High	High	High

CHAPTER 2 – MUNICIPAL PROFILE

Description of Municipal Area

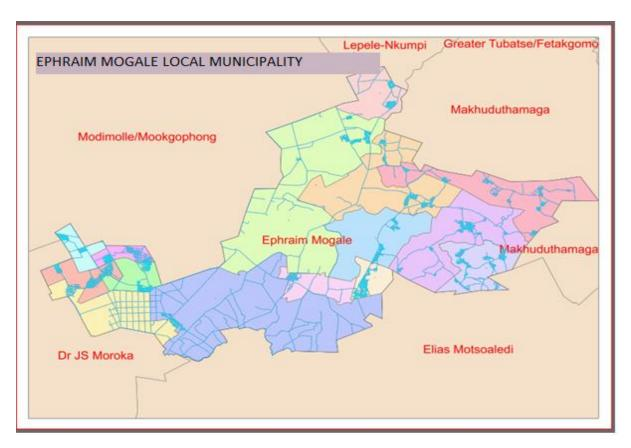
2.1 Demographic Profile

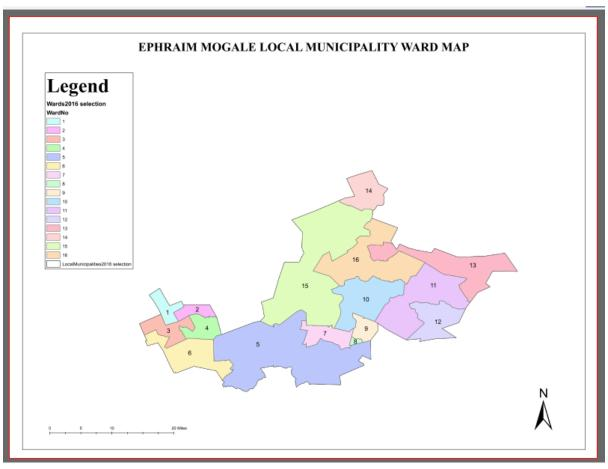
Ephraim Mogale's population is youthful, with Sepedi being the main language. The following analogy provides an overview of the important demographic Indicators of Ephraim Mogale Local Municipality. It covers the population size, age distribution, unemployment, income generation, educational levels and services backlogs. The socio-economic profile of the Municipality provides an indication of poverty levels, development prospectus and breaks it down from villages to wards. The population size is 123 648. The population in the municipality constitutes 97, 8% black Africans, 1, 6% whites, with other population groups making up the remaining 0, 6%. The sex ratio in the municipality is 88.9, meaning that for every 100 women there are 88 men.

The name of the Municipality was changed from Greater Marble-Hall to Ephraim Mogale by an amendment of section 12 notice in Provincial Gazette No 1721 by General notice 10 of 2010 on the 28th January 2010 with new Logo and slogan-RE HLABOLLA SECHABA which means "WE DEVELOP OUR PEOPLE".

The Ephraim Mogale Local municipality is composed of the former Marble Hall New City, Moutse West, and Leeuwfontein/Moganyaka, portion of former Hlogotlou/Lepelle TRC, portion of former Greater Nebo North TRC, the entire area of former Middle Lepelle TRC, portion of Naboomspruit/Roedtan, Thusang TLC area and part of the former Springbokvlakte TLC.

The municipality was established soon after the elections in 2005 in terms of section 12 notice no .302 dated 1 October 2000. The municipality was a cross boundary municipality which compromises of 16 villages, Marble hall town and farming areas in Mpumalanga and 2 townships and 47 villages in Limpopo. The municipality has been incorporated in Limpopo province in accordance with proclamation no.422 dated 27 December 2005. The municipality is named after the struggle hero Ephraim Mogale. The municipality borders Makhuduthamaga local municipality in the south, Elias Motswaledi local municipality in the east Lepelle Nkumpi local municipality in Capricorn District, Mookgopong local municipality in Waterberg and Mpumalanga's Dr JS Moroka local municipality. It is situated about 150km from Polokwane, 100km from Mokopane, 145km from Pretoria, and 250km from Mbombela. The municipality is the second smallest of the five local municipalities in the district, constituting 14.4% of the area with 1911.07 square kilometers of the district's 13 264 square kilometer. land ownership is mostly traditional and the municipality is predominantly rural with about 56 settlements, most of which are villages. The municipality has 16 wards.





Ward Map

2.1 Demographic Analysis

2.1.1 Population characteristics

Ephraim Mogale Local Municipality has a total population of 127168 and 33936 households. According to the census community surveym 2016 figures indicates that the municipality has a youthful population. The community survey 2016 statistics conducted, the number of households has increased by 12%. The following analogy provides an overview of the important demographic Indicators which covers the population size, age distribution, employment, income, and educational levels.

Population	2011	2016	Households	2011	2016	Youth	2011	2016
Total	123 082	127 168	Total	32 284	33 936	Total	42 964	51 829

Source: As per the community survey 2016 statistics conducted, the number of households has increased by 12%

2.1.1 POPULATION TRENDS AND WARD DISTRIBUTION

Ward	Total population	No of house holds
WARD 1	9218	1676
WARD 2	12570	2234
WARD 3	10139	1844
WARD 4	7162	1363
WARD 5	9239	1949
WARD 6	13676	2414
WARD 7	9532	2157
WARD 8	9765	2105
WARD 9	8138	2298
WARD 10	6984	1740
WARD 11	12969	2359
WARD 12	13307	2237
WARD 13	16975	3001
WARD 14	15650	2845
WARD 15	16488	2998
WARD 16	9169	1717
Grand Total	127168	33 936

Census 2011

2.1.2 Age and Gender Distribution

Age	Male	Female	Grand Total
0 - 4	8412	8146	16558
5 – 9	7308	6938	14246
10 – 14	6795	6310	13105
15 – 19	7323	6802	14125
20 - 24	6036	5980	12016

Age	Male	Female	Grand Total	
25 - 29	4434	5178	9611	
30 - 34	3262	3941	7203	
35 – 39	2704	3684	6388	
40 - 44	2326	3159	5485	
45 – 49	2099	3028	5127	
50 – 54	1765	2538	4304	
55 – 59	1548	2147	3694	
60 - 64	1328	1877	3206	
65 – 69	918	1766	2684	
70 - 74	886	1324	2209	
75 – 79	393	954	1347	
80 - 84	333	905	1238	
85+	326	755	1081	
Grand Total	59736	67432	127168	Ü

Source: Census 2011

2.1.3 Number of gender headed households

Gender	Total
Male	16386
Female	17550
Grand Total	33936

2.1.4 Educational Profile

Village	No schooling	Some Primary	Completed Primary	Some Secondary	Grade 12 / Std 10	Higher	Grand Total
Dichoeung	184	426	81	391	122	23	1227
Marble Hall NU	2715	3611	1467	4773	1497	453	14516
Tsantsabela	670	1179	243	1303	427	21	3842
Mbuzini	142	436	58	298	71	9	1015
Elandskraal	715	1714	349	1698	744	177	5395
Hinlopen	122	313	47	233	79	6	799
Morarela	229	409	51	228	38	1	956
Mogalatsana	270	207	34	157	72	11	751
Phetwane	66	270	49	274	82	36	777
Mafisheng	36	239	64	301	106	34	780
Arabie	2	36	4	33	17	76	169
Mareleng	12	42	3	34	20	2	112

Village	No schooling	Some Primary	Completed Primary	Some Secondary	Grade 12 / Std 10	Higher	Grand Total
Moomane	105	313	59	333	106	16	931
Mohlotsi	77	228	29	200	92	11	637
Motselope	62	171	23	139	53	1	448
Frischgewaagd	24	43	1	26	10	-	104
Klipspruit	29	32	10	37	17	6	131
Gereagopola	13	78	12	73	56	9	241
GaMasha	86	250	27	186	69	7	624
Ditholong	323	392	66	455	124	36	1395
Letebejane	113	432	53	480	170	33	1280
Matlala	1	8	2	15	17	66	109
Tsimanyane	116	381	61	426	254	155	1394
Mooihoek	149	456	69	390	162	50	1276
Manotolwaneng	85	113	25	107	8	23	361
Mathukuthela	53	326	52	230	102	8	771
GaMmela	6	11	2	18	6	3	46
Makhutso	38	82	23	60	40	1	244
Goru	25	42	13	86	43	19	227
GaMakharankana	333	516	105	516	166	31	1667
Mmakgatle	70	119	19	113	36	4	363
Mohlalaotoane	506	1074	186	1125	549	153	3593
Selebaneng	34	67	16	67	24	8	217
Doornspruit	92	192	30	154	76	2	546
Malebitsa	471	1229	250	1094	340	61	3445
Matilo	80	102	9	123	30	3	347
Driefontein	302	765	108	622	197	19	2013
Seriteng	192	332	74	298	142	25	1063
Mamphokgo	724	1442	289	1616	632	51	4753
Mmotwaneng	249	307	61	316	148	31	1112

Village	No schooling	Some Primary	Completed Primary	Some Secondary	Grade 12 / Std 10	Higher	Grand Total
Mabitsi B	66	146	27	105	65	13	422
Uitvlugt	769	1627	246	1335	278	27	4283
Rathoke	740	1578	286	1342	505	104	4554
Mabitsi A	131	503	89	466	155	32	1375
Vaalbank	148	302	47	262	106	-	866
Keerom	-	-	1	2	2	-	5
Metsanangwana	551	741	130	691	262	75	2450
Doornlaagte	227	438	97	418	150	23	1353
Masanteng	19	15	5	12	10	-	61
Paardenzoek	9	19	5	18	6	1	57
Spitspunt	323	944	175	711	185	23	2361
Moeding	118	226	50	221	98	9	722
Moganyaka	382	806	138	914	392	51	2683
Manapsane	457	1521	311	1688	695	96	4767
Leeufontein	775	1877	328	2554	1248	374	7157
Phuleng	38	72	12	101	23	5	253
GaMakgatle	35	92	21	110	57	2	317
Ngwalemong	178	539	79	608	213	24	1642
Marble Hall	159	338	87	572	594	550	2300
GaMakena	66	86	33	116	55	4	361
Matlerekeng	615	1374	280	1343	453	38	4103
Tshikanosi	202	585	103	460	166	45	1561
Matlala Ramoshebo	549	989	141	1062	490	48	3279
Grand Total	16077	33201	6814	34141	13150	3228	106610

Source: Census 2011

2.1.5 Employment Profile

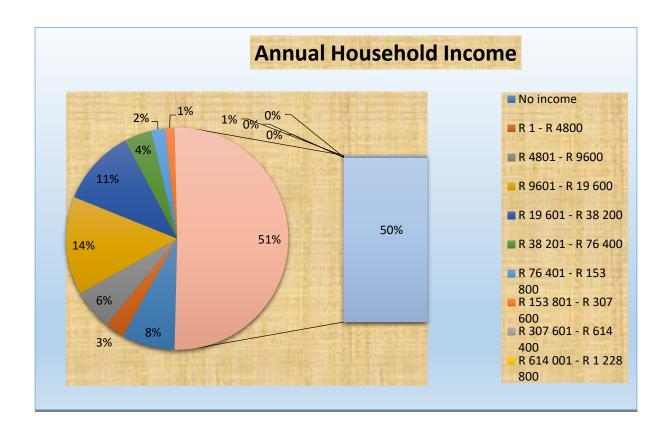
Table depicts employment status

Employed	18345

Unemployed	12943
Discouraged work-seeker	5299
Other not economically active	34572
Not applicable	52470

2.1.6 Annual Household Income

Income Category	No. of household
No income	5240
R 1 – R 4800	2023
R 4801 – R 9600	3794
R 9601 – R 19 600	9422
R 19 601 – R 38 200	7503
R 38 201 – R 76 400	2744
R 76 401 – R 153 800	1417
R 153 801 – R 307 600	989
R 307 601 – R 614 400	435
R 614 001 – R 1 228 800	172
R 1 228 801 – R 2 457 600	104
R 2 457 601 or more	92
Grand Total	33 936



2.1.7 People with Disabilities

Disability	Grand total
Seeing	9592
Hearing	4334
Communication	3821
Physical	5532
Intellectual	6674
Multiple	8576
Total	38 529

SOURCE: STATSSA 2011

CHAPTER 3 – SITUATIONAL ANALYSIS

Background

Ephraim Mogale local municipality borders Makhuduthamaga local municipality in the south, Elias Motswaledi local municipality in the east Lepelle Nkumpi local municipality in Capricorn District, Mookgopong local municipality in Waterberg and Mpumalanga's Dr JS Moroka local municipality. It is situated about 150km from Polokwane, 100km from Mokopane, 160km from Pretoria, and 250km from Mbombela. The municipality is the second smallest of the five local municipalities in the district, constituting 14.4% of the area with 1911.07 square kilometers of the district's 13 264 square kilometer the area covers 16 wards. Land ownership is mostly traditional and the municipality is predominantly rural with about 56 settlements, most of which are villages.

3.1 Spatial Rationale

The municipality is a major producer of citrus and table grapes. Cotton and vegetable production is also substantial. Cattle ownership among subsistence farmers is significant. Production areas are scenically attractive and, together with the Flag Boshielo Dam; provide supply side opportunities for tourism development. The Schuinsdraai Nature Reserve, which is adjacent to Flag Boshielo Dam, adds to this opportunity. Mining activity includes dolomite and dimension stone. Marble Hall town has a very large, but underutilized industrial park. The only manufacturer of note is McCains and Tiger Brand Foods vegetable processing. Supplementary tenants in the industrial park are mostly distributors and businesses that repair motor vehicles and other equipment. The local construction industry is very small, but is growing rapidly. Wholesale and retail trade development has always been overshadowed by facilities that are available in the adjacent Groblersdal. A large network of informal traders operates throughout the municipal area.

3.1.1 **Settlement Patterns**

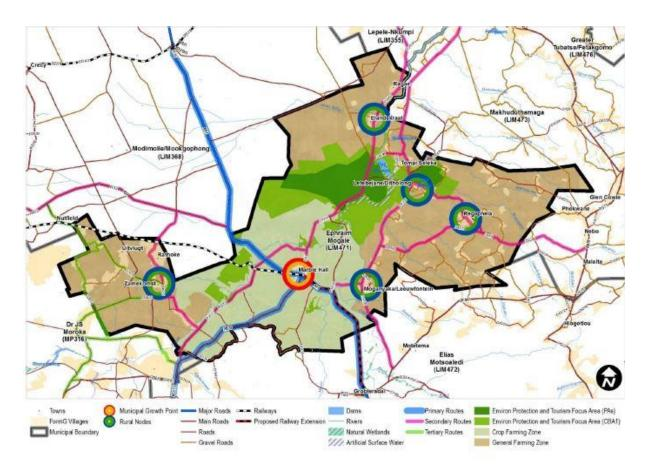
The configuration of the municipal area and the existing spatial pattern (topography, population distribution and sprawl) together with causal factors (land ownership, established land uses) are impediments to the successful implementation of a Development Strategy to achieve the four developmental outcomes proposed in the White Paper on Local Government. Restricted access to land by the Municipality due to inhibitive land cost (privately owned land) and statutory deterrents (state – owned land under tribal custodianship) would exacerbate attempts by the Council to orchestrate and encourage the development of a beneficial spatial pattern within the municipal area.

Marble Hall is a clustered or nucleated settlement within the municipal area found at the intersection of the N11 National route and the R-573. The settlements from Moganyaka/Leeufontein northwards up to Mamphokgo North can be classified as linear settlements along District Road D-4100. All other settlements in the municipal area can be regarded as scattered settlements dispersed over a large area, mainly towards the eastern and northeastern parts of the municipal area. There are also some scattered settlements in the western corner of the municipal area in the vicinity of Zamekomst and Rathoke.

3.1.3 The settlement hierarchy of the municipality is as follows

3.1.4. Growth Points/Nodal Points

In terms of the Ephraim Mogale Spatial Development Framework, 2018, the municipality comprise a number of nodal points classified as follows:



Ephraim Mogale Nodal Points, Source Municipal Spatial Development Framework

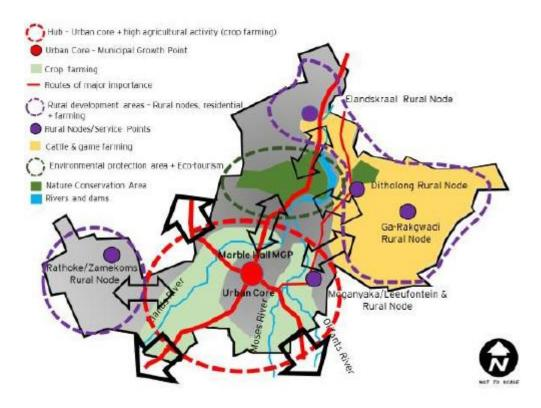
The nodal points are further escribed as follows:

TYPE		AREA	DESCRIPTION	CLUSTER
First Settlement 2nd Settlements	Order Order	Marble Hall (Urban Core) Leeuwfontein/Moganyaka (Rural Node)	This Growh point is the urban core and the centre of economic activity in the municipal area This rural Node is strategically located close to Marble Hall	None -
		Elandskraal (Rural Node)	Municipal Growth Point node It is surrounded by tourism hubs such as Flag-Boshielo Dam and the Environmental protection tourism areas	Regae (Van der Merweskraal); Doornpoort; Mogalatsana; Phetwane and Weltevrede (Ga- Mapuru).
		Rathoke/Zamenkomnst (Rural Node)	To serve in the rural residential needs of the	Spitspunt; Kwamatabane

		community in support of the General Farming Zone (GFZ) and the Crop Farming Zone (CFZ) and also to serve as service	(Malebitsa); Driefontein Metsanangwana (Keerom); Mmakola (Doornlaagte) and Tshikanosi
		point for the rural hinterland/lower order settlements.	(Leeukuil).
	Ditholong (Rural Node)	The cluster is however far bigger and it is estimated that the population will reach just over the 10,000 people by 2030, if a high growth scenario is used	Arabie; Magatle A and B (Makharankana) and Matseding (Tompi Seleka Agricultural College);
3rd Order Settlements	Mohlalaotwane/Vooruitsig (Rural Node)	The Development Edge of node settlement, includes an area of 1,081ha and currently accommodates about 3,900 persons or 990 households.	Mabitsi A and B; Ngwalemong A and B; Mmotweng; Vaalbank; Seriteng and Ga-Magatle.

3.1.4 Land Use Composition and Management tools

Ephraim Mogale is characterized by clearly identifiable land use areas which predominately: extensive agriculture areas, dominated by the growing of citrus fruit; game reserves and nature reserves, including game lodges; sprawling rural residential villages. Essentially the land use composition is residential, agricultural, game lodges/nature land use activities and including two mines in Marble Hall town.



Land Use Composition

Implementation of Spatial Planning and Land Management Act, 16 of 2013

The advent of Spatial Planning and Land Use Management Act, 16 of 2013, has brought about changes in relations to the manner in which land was administered. Unlike previous planning laws, this Act provide a framework for spatial planning and land use management on different spheres of government. It provides for the two pillars of planning, namely spatial forward planning and land use management or land development administration. This has necessitated the need to repeal other pieces of legislations and/or also caused some to dysfunction so as to achieve a uniform spatial approach pertaining to land activities.

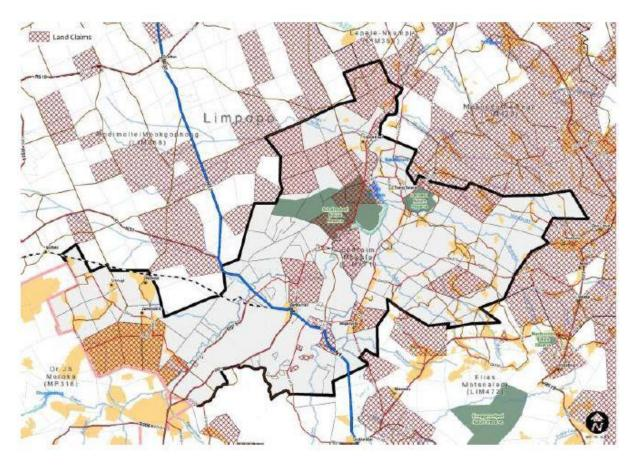
As a result, the municipality has since been working its finger to the bone with objectives to put management tools and/or systems in place conforming to the provisions of the surpra act. The progress is herein summarized as follows:

EPHRAIM MOGALE LOCAL MUNICIPALITY	Y STATE OF SPLUMA IMPLEMENTATION		
ITEM	PROGRESS		
1.SPLUMA compliant By-law	The municipality has during the financial year 2016/17 gazetted a by-law on Municipal		
	Planning and Land Use Management. The by-		
	law is applicable to the entire jurisdiction of the		
	Municipality.		
2.Spatial Development Framework (SDF)	The Municipality has reviewed its Spatial		
	Development Framework, 2006 during 2017/18		
	financial year as it was obsolete in terms of		
	SPLUMA, 16 of 2013. It is the Spatial plan		
	illustrating the desired form of current and future		
	land development, thereby supporting the spatial		
	vision, objectives, strategies and projects		
	identified in the Integrated Development Plan		

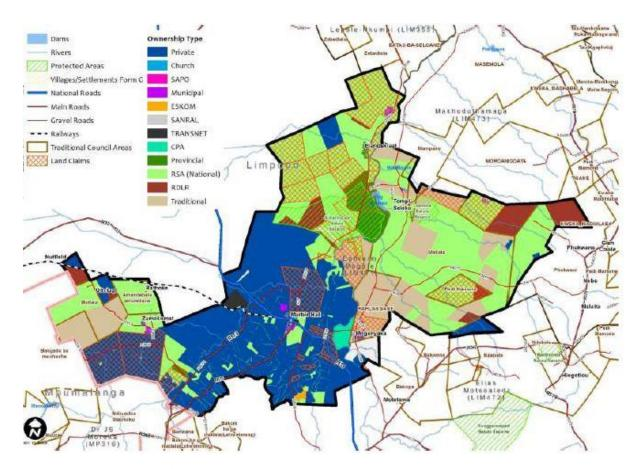
	(IDP). The SDF became effective from the 1 st February 2019.
3.Land Use Scheme (LUS)	Previously, the municipality only had 1 (one) town planning scheme (Marble Hall Town Planning Scheme, 2001), which only included Marble Hall and excluded all other areas in the jurisdiction of the Municipality. As per the requirements of SPLUMA, the municipality has now developed a wall to wall Land Use Scheme
	that will be used to regulate on land developments within the jurisdiction. The LUS became effective on the 1 st February 2019.
4.Geographic Information System (GIS)	Additional to the above, a GIS software was also bought to complement the implementation of the afore-stated tools.
5.Other Management tools	Land Invasion, Property Encroachment, Conflicting property/building, Outdoor Advertising and Signage, Telecommunication Mast Infrastructure, SMME's on residential stands By-laws have also been put in place and are currently enforced.

3.1.6 Land Claims and their Socio-Economic Implications

Land claims have been made in respect of Schuinsdraai nature reserve and representatives of claimants have been included in the PAC for second phase development of the reserve by DEAT. The Flag Boshielo Dam which can provide supply side opportunities for tourism development. The Schuinsdraai Nature Reserve, which is adjacent to Flag Boshielo Dam, adds to this opportunity. Further opportunity is the industrial land available in Marble Hall town which is in ownership of the municipality. The state of land claims in the municipality appears as follows:



State of Land claims, Source: Municipal Spatial Development Framework, 2018



Land Ownership vs Land Claims

3.1.7 Illegal Occupation of land/ Informal Settlements

Marble Hall town has been invaded by informal dwellers on the property description Remainder of the farm Loskop Noord 12-JS (direct north-east of Marble Hall town). The municipality in currently engaging the department of public works in possible relocations/evictions of the dwellers. Large areas of land (75%) in Marble Hall is private owned and not easily accessible for development. State-Owned land is mostly under the custodianship of traditional Authorities

Spatial Challenges

- Scattered settlements are becoming too costly to provide services.
- Marble Hall which is the economic hub is located far away from the villages and it is not easily accessible by the poor.
- The apartheid residential settlement layout is still very much evident with sprawling rural villages situated in traditional authority areas located far away from employment opportunities, consequently it becomes too costly for people to travel to their working places.
- Large areas of land in Marble Hall are privately owned and not easily accessible for development.
- State-Owned land is mostly under the custodianship of traditional Authorities.
- Proliferation of irregular shaped settlements as a result of informal settlements demarcations by traditional authorities.

Opportunities

• Ephraim Mogale is characterized by clearly identifiable land use areas, including: extensive agriculture areas, predominated by the growing of citrus fruit; game reserves and nature reserves, including game lodges; sprawling rural residential villages.

- Marble Hall include areas identified as a Functional Region in the Sekhukune District Rural Development Plan (DRDP);
- Monyaka, Leeufontein and Mamphokgo is identified as Intervention Area in the Sekhukune DRDP;
- The proposals for the fish processing plant at Tompi Seleka in support of the Sekhukhune DRDP provides additional opportunities for the local community and tourism potential in this area;
- The Flag Boshielo Dam and Schuinsdraai and Leswena Nature Reserve provide a great opportunity for tourism and is recognised in several provincial and district spatial plans

CHAPTER 4: Environmental, Social and Economic Analysis

4.1. Environmental Analysis

4.1.1 Climate

The average temperatures show moderate fluctuation with average summer temperature 23°C, with a maximum of 28°C and a minimum of 18°C. In winter the average is 13, 5°C with a maximum of 20°C and a minimum of 7°C as measured at the Sekhukhune Land Weather Station. With the

Current climate change challenges the Municipality needs also to actively attend the relevant forums and needs to be proactive in this regard

4.1.2. LAND FORM

Geology

The south-western part of the municipal area is underlain by the acid and intermediate intrusive rocks of the Waterberg Group, as well as small areas of mafic and ultramafic formations. The western portion is underlain by extensive Karoo Supergroup formations, principally basalts of the Lebombo Group and Clarens Formation sandstones, with smaller areas of Ecca Group shales, siltstones and mudstones. The central and eastern portions are underlain by a variety of rocks of the Bushveld igneous Complex. The most important of these are the Lebowa Granite suite, with outcrops of the Rashoop Granophyre Suite, followed by rocks of the Rustenburg Layered Suite further to the north and east. Much of the northern part of the area is underlain by rocks of the Transvaal Sequence, with the silicified sandstones and quartzites of the Black Reef Quartzite Formation being very prominent, together with Chuniespoort dolomites and Pretoria group shales, hornfels and quartzites.

According to Soils occurring in the municipal area can be divided into the following groups: In the west: Shallow to moderately deep sandy-clay loam soils on flat and undulating terrain overlying rocks of the Ecca Group, principally shales and silicified sandstones; In the east: Deep, black, blocky vertisols of the Springbok Flats; Moderate to deep sandy loam soils lining long stretches of the Olifants River valley in its middle reaches.

Most of the soils are suitable for commercial agriculture when sufficient water is available. Virtually all of the areas with suitable soils, particularly the area downstream of the Loskop and Flag Boshielo dams, are contained within the jurisdiction of formal irrigation boards or Government Water Control Areas. Further away from the main river channels, land use is given over to small- and medium-scale livestock farming operations. A relatively wide variety of crops are produced on the irrigated and rain-fed areas, primarily maize, wheat, sorghum, cotton, tobacco, Lucerne, potatoes, vegetables, table grapes ,sunflowers and soya bean.

Topography

To the south-west of the municipal area the Olifants River is located on an open floodplain area and to the north the river is located in a valley surrounded by the Strydpoort Mountains (parallel hills and lowlands). Strips of erosion can be found in the valleys alongside most of the perennial and non-perennial rivers

Water Sources

Water

Due to the predominantly rural character of the municipality's area of jurisdiction there is no bulk water provided in most of the villages in Moutse West. Water is provided by means of water tanker trucks and boreholes

One very large impoundment on the Olifants River, the Flag Boshielo (Arabie) Dam, provides water supplies to numerous small towns and settlements in the sub-catchment, as well as large volumes of water for irrigation schemes along both banks of the Olifants River. Nine other medium-sized dams are also located in this sub-catchment and supply water for domestic use and for irrigation. Many of the mines and industries in this sub-catchment, as well as numerous small and large settlements, rely on water supplied from these ten dams, or use local boreholes or direct run-of-river abstraction from perennial rivers and streams. There are also over 500 small farm dams located in this sub-catchment and these trap water for domestic purposes and for limited areas of small-scale irrigation, as well as livestock watering.

Overgrazing

The major influencing factor in this regard is the overstocking by practicing farmers and then it became a situation were by no one takes responsibly of the pieces of land they all used for grazing. Lack of land ownership is settlement areas which results mainly in traditional farming methods and overgrazing.

Soil erosion

Traditional framing methods give rise to possible erosion. Strips of erosion can be found in the valleys alongside most of the perennial and non-perennial rivers. Major erosion in areas in Moutse west, Elandskraal, Leeufontein. There is no control of plants and trees and deforestation – land degradation is identified as a major environmental problem with erosion often the result.

Veld fires

Uncontrolled fires are an element of concern as far as the environment is concerned. The extent of these conditions is high with flat areas having a medium magnitude rate. Especially in winter months 'smoky 'air due to veld fires is environmentally unhealthy. These also influences major risks such as drought and flooding.

4.1.3 POLLUTION

4.1.3.1 Water pollution

The following activities can be expected to have an impact on water resources in the Middle Olifants sub-catchment:

- Landfills and uncontrolled solid waste disposal sites at all towns and larger settlements;
- Disposal of liquid (domestic, light and heavy industrial) effluent at all towns;
- Moderate volumes of runoff from towns, as well as all other urbanized areas;
- Non-point domestic effluent from numerous small settlements and farms;
- Minor non-point impact from non-intensive commercial or subsistence agriculture;
- Non-point impact of agricultural return flows from intensive irrigation areas; and
- Litter and domestic garbage discarded alongside the many roads that traverse the subcatchment.
- Groundwater pollution can be caused by septic tanks and French drains mainly on commercial farms. Pit latrines at settlements and villages can also contaminate ground water especially in Moutse west area were Geo technical conditions are sandy and results in seepage from latrines into groundwater resources.

4.1.3.2 Air Quality and Pollution

Air pollution resulting from the use of fire wood, coal and paraffin used for cooking energy purposes impact on air quality (pollution) also on biodiversity (woodcutting) and dust from gravel roads have also been identified as environmental problems (albeit with a lower significance). Problems regarding mine dust in Marble Hall might lead to respiratory related diseases. Main resources are trucks, vehicles and mines. Main pollutants are dust particles and smoke.

There was significant changes by the mines in their transport approach, which lead to better control of trucks and obvious lesser dust coming from the vehicular movements.

The District Municipality is the monitoring authority in this regard because the Air quality is a function assigned to them. The Municipality is working closely with the District Municipality in this regard. The Municipality is also attending and providing inputs in the Environmental meetings held quarterly by the mines

4.1.3.3 Surface Pollution

Surface pollution is caused by the spraying of crops with pesticides and the lack of proper management thereof. Graveyard establishment without considering geotechnical circumstances and conducting assessments will also contribute to pollution of soil and groundwater. Uncontrolled littering and disposal of waste along roads and open space are also creating serious surface pollution with high potential unhealthy conditions to communities. Challenges with mine dust from vehicles transporting mine products do occur in residential - and business areas and it can contribute to illnesses such as silicosis and needs to be addressed through consultation with the mines. The challenges for the above is the capacity to prevent and monitor pollution and the willingness of Private sector to assist in minimising pollution.

Chemical spills and hazardous accidents

Uncontrolled disposal of medical waste from hospitals and clinics may result in hazardous accidents. Although these segment of waste is collected by specific medical waste removal companies it is still a huge risk.

4.1.4 Other Environmental issues

There is no classified heritage sites in the Municipal area and no significant natural resources such as fenced wetlands

The Schuinsdraai Nature Reserve is located to the west and adjacent to Flag Boshielo dam and extends to over 9035 hectares, Leswena Nature Reserve located to the eastern side is to an extend of 1488 hectares forms part of eco-tourism in the area together with the Flag Boshielo dam

There is no environmental structure coordinating environmental issues in the Municipality but the Sekhukhune District Environmental Forum assists with the coordination of all environmental activities in the District. Main stakeholders are Provincial Environmental departments, District municipality and Local Municipalities

Environmental awareness campaigns are still a challenge but the environmental calendar days such as Arbor Day and Environment Day are celebrated in collaboration with the Provincial Department or District Municipality. The greening of the municipal area is ongoing with tree planting at schools and clinics and a landscaping master plan was developed to assist in overall urban renewal. As part of the renewal landscaping is done in Railway Street currently

The Green deeds programme which was launched by DEA is slowly proceeding. The facilitator for Ephraim Mogale Local Municipality was appointed in January 2019, we are currently waiting for the appointment by the service provider of the beneficiaries. This programme will assist the municipality in the environmental awareness campaigns and clearance of illegal waste dumps

All other chemical spills and related hazardous incidents is reported to the disaster management unit of the Sekhukhune District Municipality which deals with it in the correct and appropriate manner. A disaster management officer was appointed and certain issues will be dealt with at the local municipality.

The District Municipality is in process of compiling a Bio-Regional Plan which include components of all four Municipal areas in the district. The final plan will assist the Municipality in planning development.

Limpopo Green economy and action plan will also assist in the environmental issues in the area.

The random cutting of trees all over the Municipal area, which trees are used for firewood is a big concern. Trees are even cut whilst they are still green and growing .Provincial departments are also giving awareness to residents on the topic. Hopefully this will assist in the decline of unlawful tree cutting in the areas.

4.2 Social Analysis

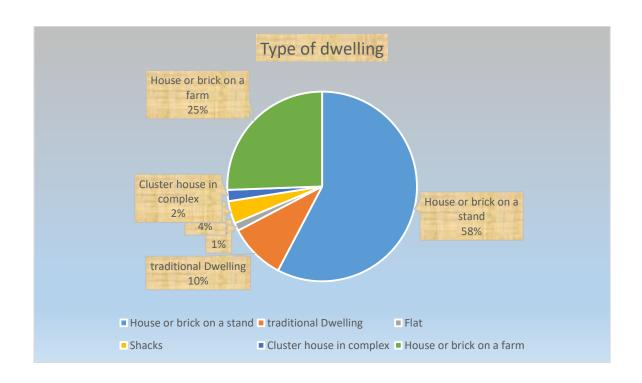
Background

The historic imbalances in South African History resulted in the majority of our people living without land and housing, access to safe water sanitation for all, affordable and sustainable energy sources, illiteracy, poor quality education and training, poor and inaccessible health services. Here is the socioanalytic reflection of EPMLM.

4.2.1 Integrated and sustainable Human Settlements

Housing is a mandate of COGHSTA and the municipality plays a facilitation role between the community and the department. 7250 (22.47%) of all households are residing in a formal dwelling and 78.53% resides in either informal or traditional or traditional dwelling.

4.2.1.1 The following chart reflects the type of dwelling



4.2.1.2 Housing backlog

The housing backlog is estimated at 7700 households which exists mainly in rural settlement. The Municipality adopted a housing chapter which indicates the backlog and outlines how the backlog will be eradicated.

4.2.1.3 Challenges

- None availability of land in Marble Hall (economic hub) to build low costing housing as an attempt to build integrated human settlement.
- Poor quality of some RDP houses

4.2.1.4 Informal Settlement

Marble Hall town has been invaded by informal dwellers on the property description Remainder of the farm Loskop Noord 12-JS (direct north-east of Marble Hall town

4.2.2 Health and Social Development

The challenge of the health sector in South Africa is to develop a unified national health system capable of delivering quality health care to all citizens efficiently and a caring environment. Overall health care expenditure and access to health care in the municipality remain poor. 33% of the communities are within 20km from hospitals and 67% outside 20km, 47% of the communities have access to clinics within 5km and the majority (53%) is more than 5km away from clinics

4.2.2.1 The following table indicates the Health facilities available in the municipality.

Facility	Standard Per households	Number of Households	Existing Nr
Hospital	1:10 000	31971	1
Health Centre	1:5000	31971	2
Clinic	1:2000	31971	11
Mobile Clinics	1:2000	31971	28

4.2.2.2. Social Welfare

Available Welfare Facilities and Services

Old age home	Child care	Disabled	Pension pay point	Services points
1	0	1	43	16

4.2.2.3 Prevalence range of diseases

The municipality does have a HIV/AIDS coordinator which coordinates an annual a HIV /AIDS programme which includes the (a) establishment and function of a Local AIDS Committee on HIV & AIDS with a clear objective, mandate and responsibility as per the Limpopo HIV /AIDS Strategy and framework. (b) the four annual Awareness programmes in order to increase the level of awareness to the community related to HIV & AIDS issues, and to advise the municipality on how to establish and/strengthen the ward based multispectral municipal HIV & AIDS platform involving all stakeholders (governmental and non-governmental) in the field of HIV & AIDS. The Municipality allocate annual budget for the HIV /AIDS coordination in the Municipal area.

The municipality sits on the District Aids Council (DAC), which is a body that coordinates and oversee the issues on HIV/AIDS in the entire District. The DAC also discuss and recommend action plans of local municipalities in the District. The District will then submit reports to the relevant Provincial Aids Council on the status of HIV/AIDS in the local and District Municipalities

There is still challenges in the maximum functionality of Local Aids Councils with low attendance of stakeholders such as representatives of various departments and non-governmental bodies, which needs to be addressed

There has already been a significantly awareness in the municipality with regard to mainstreaming of HIV & AIDS, although mainstreaming can still receive much more attention between relevant departments. HIV & AIDS is rife, with a prevalence rate of 18.1% in 2013 in Sekhukhune District. Limited access to basic services, unemployment, poverty and lack of access to primary health care due to the vastness and rural nature of the Municipality are some of the risk factors that affect the spread of HIV & AIDS.

The municipality has also take cognisance that awareness must be given to TB prevalence in the municipal area and together with Department of Health, more attention are directed to house to house awareness in this regard.

4.2.3 Safety and Security

The South African Police service (SAPS) is responsible for the safety and security in the municipality. The most common crimes in the area are assault and theft. There are Community Policing Forums (CPFs) and the Community Safety Forum was recently launched. For the municipality to achieve economic growth, safety and security is required to attract investments and thus create jobs and poverty alleviation. The municipality should jointly with the Department of Safety and Security, develop and implement crime prevention strategy.

4.2.3.1 The following table indicates the facilities available in respect of police stations in the municipality.

Police and Magisterial Services Rendered

Ward	Former TLC	Location	Facility
1,2,3,5 & 6	Moutse 1		No Police station (Main PS in Dennilton and satellite in Matlerekeng)
4	Moutse 1	Matlerekeng	Satellite Police Station with 16 personnel
7	Marble Hall	Marble Hall	Police Station with cells and courtroom.6 Private Security Services.
8	Moganyaka/Leeuwfo ntein		No formal and local services.
9	Moganyaka/Leeuwfo ntein		No formal and local services.
10	Hlogotlou/Lepelle		No formal and local services.
11	Hlogotlou/Lepelle/N ebo		Satellite Police Station at Rakgwadi
12	Hlogotlou/Lepelle		No local Police Station
13	Middle Lepelle		
14	Middle Lepelle		No formal local services.
15	Middle Lepelle	Elandskraal	Police Station at Elandskraal
16	Middle Lepelle		

The challenges in respect of above are to move the Marble Hall police jurisdiction to include the areas outside Marble Hall police jurisdiction.

4.2.4 Education

There are 80 primary schools and 45 secondary schools with approximately 80 000 leaners. Marble hall which is the economic hub of the municipality has one public secondary school, the teacher pupil ratio is 1:60 on average in primary schools and 1:55 in secondary schools. Although the norm is 1:35 in secondary schools and 1:4 in primary schools, learner: teacher ratios are substantially higher than the national norm.

4.2.5 Sports, Arts and Culture

Sports and Recreational activities are coordinated by the Department of Sports, Arts and Culture in liaison with the municipality. The development of sports in the municipality is still a challenge at the ward level. Sports council was established in the municipality which co-ordinates sporting activities (comprise by community members, Department of sports and officials from the municipality). The development of sports in the municipality is still a challenge. The municipality has only two stadia namely Elandskraal and Malebitsa. There are also 3 hubs which are sponsored by the department of Sports, Arts and Culture namely: Elandskraal, Malebitsa and Moganyaka Arts and Culture Councils is also established.

4.2.6 Post Offices and Telecommunication Services

Most of residents have access to telecommunication by using mobile phones. Telkom has minimal infrastructure with regard to house connections'. Postal services is also minimal.

Formal Post Offices		Mobile Post Offices	Backlog	Challenges
2 (Marble	Hall,	11 (Xipame, Rakgwadi,	52 Villages have no	Some post offices had
Leeuwfontein	Leeuwfontein & Tsimanyane,		access to post-office	to close down due to
Elandskraal)		Matlelerekeng,	facilities	the strike that was
		Manapyane,Regae,		encountered last year
		Matlala Ramoshebo,		
		Strydmag and		
		Dichoeung)		

4.2.7 Cemeteries and Cremation

Almost all the villages have cemeteries. There is no crematoria. . A new cemetery in Marble-Hall Town was developed. There is a need for extension of cemeteries at Ward 2 (Rathoke) and Elandskraal

4.3 Economic Development Analysis

Background

To undertake a proper analysis of the political economy of the district, it becomes important to consider the background of the South African economy in general. Thus, the district economy needs to be viewed as an integral part of the provincial economy that is linked to the national. The national economy is part of the South African regional economy within the world economy. Thus Ephraim Mogale Local Municipality as part of Sekhukhune district is a constituent to the global economy positioned to take advantage of its comparative strengths in its relation to the other regions of the world

4.3.1 The Structure of the Economy

The municipality is a major producer of citrus and table grapes. Cotton and vegetable production is also substantial. Cattle ownership among subsistence farmers is significant. Production areas are scenically attractive and, together with the Flag Boshielo Dam; provide supply side opportunities for tourism development. The Schuinsdraai Nature Reserve, which is adjacent to Flag Boshielo Dam, adds to this opportunity. Mining activity includes dolomite and dimension stone. Marble Hall town has a very large, but underutilized industrial park. The only manufacturer of note is McCain's and Tiger Brand Foods vegetable processing. Other tenants in the industrial park are mostly distributors and businesses that repair motor vehicles and other equipment. The local construction industry is very small, but is growing rapidly. Wholesale and retail trade development has always been overshadowed

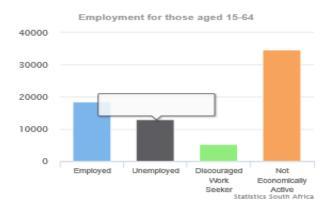
by facilities that are available in the adjacent Groblersdal. A large network of informal traders operates throughout the municipal area.

4.3.2 Key Economic Sectors

The Municipality has a relatively small economy, contributing only 1% to the provincial value of production. 41.4% of the 31 294 are economically active (employed or unemployed but looking for work) people in the municipality are unemployed. Among the economically active youth (15-34 years) in the area, almost half (48, 8%) are unemployed. (Source Stats S.A., Census 2011)

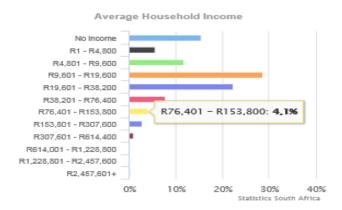
4.3.2.1 Employment Sectors

In the formal sector	12114
In the informal sector	3073
Private household	2640
Do not know	524
Grand Total	18350



The level of unemployment remain relatively higher than the national rate as almost half of the youth population of the municipality is unemployed with the rate of 48,8% and this results in the higher dependency rate of 73,3% which demand more government intervention.

The majority of the employed population of the municipality remains the low income earners who receive average income between R9600-19600 per annum. This economic situation clearly shows that the municipality remains one amongst the poorest in the country. The income levels are as follows:



4.3.2.2 **Development Corridors**

Zamenkomst – Rathoke – Malebitsa is seen as a future development corridor with the main growth point at Rathoke. In a north/south direction, the main development corridor of the Greater Marble Hall area, is from Marble Hall to be along the N1 in an eastern direction to Leeuwfontein and then in a northern direction along road D4100, to Matseding. The Roads D4358 and from there along Road D3600 to Elandskraal and ending at Dichoeung in the north, the main proposed east/west development corridor along Road D4285 (Tsimanyane South, Ragaphela, Mmotwaneng) along a priority link road to link up with settlements (for example Maserumule Park) in the adjacent Greater Tubatse Municipality, as well as provide linkage with the north/south corridor

4.3.3 Competitive and Comparative Advantages

The municipality is designated a "provincial growth point" and is regarded as one of Limpopo's more economically developed local municipalities. Municipal area makes a significant contribution to the District GGP, mainly from public sector, agriculture, agro-processing, wholesale and retail, trade, services and transport, storage and communication sectors. According to STATS SA 2011 census, agriculture is the largest contributor to employment, followed by the public sector, private households, wholesale and trade. The local conditions (business environment) in which the local business operate from provides comparative advantage and disadvantages, favouring certain types of industry sectors. The municipality boasts a pleasant climate, particularly suitable for table grapes and citrus. Fertile soils, large dams and irrigation provide comparative advantage for production of a variety of crops and livestock. Municipality has limited mineral deposits, mainly marble and lime. The best natural tourism attractions are the Flag Boshielo Dam and the adjacent Schuinsdraai Nature Reserve, which are not yet utilized or developed as major tourist attractions. The municipality has well serviced transport routes in comparison to the rest of the province the existing tourism sector has grown around business visitors, a few game lodges and agricultural educational tours.

4.3.3.1 Local Constraints to Growth

The municipality remains dependent on fiscal allocations from outside the province. The municipality's annual budget is over R 180 million, of which R 227 million is raised within the municipality. Within the municipality 15,664 economically active people are required to support over

100,000 economically un-active people (2001 figures), a statistic that exposes the extent of under-development and dependency. Land ownership is the single biggest constraint to economic growth in the rural areas. The land issue permeates as a constraint through all sectors - from commercial level investment to undermining the scale and viability of emerging farmers and capital appreciation of property values for everyone living in the area. The current regulatory system creates investment uncertainty and slows or blocks the process of investment.

4.3.3.2 Job Creation

Following table indicates jobs created in the municipalities through EPWP and LED initiatives from 2007.

Project	Jobs cr	eated	
Troject	Men	Woman	Youth
Water reticulation	303	321	426
Mast lights	30	40	55
SLASH(fertilizer)	3	5	2
Brick paving manufacturing	7	8	5
Sports stadiums /community halls	38	45	17
Bakery and piggery	2	8	0
Bead making jewellery	0	8	7
Tar roads and storm water	305	335	369
Egg production	0	20	5
Organic farming	48	90	0
Cleaning campaign	10	7	3
Community Works Program	112	498	535

Economic development projects can be established as follows:

- 1. Eco tourism Schuinsdraai Nature Reserve/ Flag Boshielo: Community land Kgoshi Matlala
- 2. Industries Marble Hall town: Council owned land
- 3. Cotton Cluster Initiative- the cluster consist of 5 primary cooperatives with interest of cotton production. The cluster will plant 575 ha on dry land and 115 under irrigation which will create 29 permanent jobs and more than 500 job opportunities.
- 4. Development of **Moloto Corridor** will contribute to economic growth

LED Strategy

The strategy remains the pillar of economic development in which the detail approach to economic development from various sectors including partnership that are necessary for the economic growth. The document currently used will be under revision in order to keep up to evolving economic policies

and trends in the country, it is the document that investors depend on in terms of the competitive advantages in our municipal jurisdiction. The strategy be aligned with the strategy vision of the municipality as indicated as "the agricultural hub of choice" and to ensure that various sectors are mobilised to assist the municipality to realise this vision.

Tourism Plan

The plan must focus on the tourism products that currently existing in the municipality which of course are predominantly white people who own their large number and begin to mobilise them behind the plan and ensure that it further allow new initiatives to be established so that the municipality will develop business model to encourage collaboration and continuous analysis of the type of tourists we attract and take advantage of their cultural background to develop small businesses that will be relevant to their cultural needs. This sector has insignificant numbers of black people and the plan must encourage small businesses to venture into tourism.

Business Registration

The function of business registration rest with the Limpopo Economic Development Environment and Tourism. The provincial government introduced Limpopo Business Registration Act (LIBRA) which empowers the municipalities to prove the willingness and the capacity to take over the function in a sustainable manner, the municipality shall receive all the income from the imposing the registration tariffs. The municipality to assess its capacity and work on the model for the approval of council.

CHAPTER 5: BASIC SERVICES

Background

The Constitution of the Republic of South Africa in Section 152 (c) indicates that municipalities must "ensure the provision of services to communities in a sustainable manner". The success of local economic development is tied to the provision of basic and other types of infrastructure to the people. All services under analysis in this section are located in a specific locality (as per SDF) and have potential to boast socio-economic development. Infrastructure analysis focuses on the status quo regarding water supply, sanitation facilities, energy and housing provision, roads and public transport, waste management and telecommunications – all of which underpins socio-economic development and determines people's quality of life. The provision of adequate municipal infrastructure remains a challenge throughout the municipality.

5.1 Water and Sanitation Analysis

Ephraim Mogale local municipality is not a water service authority and water service provider. Sekhukhune District Municipality is the water service authority and water service provider with Lepelle Northern water and Dr J.S Moroka local municipality as water service providers appointed by the district. The water supply is not reliable as the water sources is a challenge. The infrastructure in most villages is on the ground but because of the water source it is not being utilized. The level of water provision in our Municipality is mostly yard connections and RDP standard. The rate of implementation in the provision of sanitation services in our Municipality is very slow and only 9% of households have proper sanitation (waterborne or VIP toilets), and the level of services is urban and RDP standards.

5.1.1 Water Sources and Catchment

Water and sanitation provision:

The function is designated to Sekhukhune District Municipality and Ephraim Mogale municipality plays co-ordination and information facilitation role.

Water resources:

- > There are 47 Boreholes in the municipality with 13 functional and 34 not functional.
- ➤ There are 2 Water Treatment works; Marble Hall 5ML, Flag Boshielo 8ML (Flag Boshielo was augmented by a package plant and 2 boreholes), and Lepelle Northern Water is the service provider appointed by SDM to operate these WTWs.
- Flag Boshielo east supplies 22 villages whereas Flag Boshielo West supplies 24 villages
- Leeufontein is reticulated from a new package plant
- ➤ Gareagopola is reticulated from a borehole and a service provider is appointed to refurbish the steel Reservoir. Booster pump and bulk line vandalised
- Moutse West extracts water directly from the JS Moroka Reservoir
- Frischgewaagd is reticulated from a well which pumps into 2 by 10 000 litres jo-jo tanks and 2 jo-jo tanks in the village
- ➤ The District municipality is currently in process of finalizing the bulk water system that will cover villages around Moutse area.

5.1.2 Access and Backlogs

Water backlog:

► The water backlog is at 43 % (14 592 households)

Sanitation provision

► Sanitation backlog is at 36 % (12 217 households)

Table 1: Domestic water services with infrastructure at or above RDP levels

	SDM	EPHMLM
Total Number of hh	290489	33 936
Total number of hh served	198 272	19 566
Percentage HH Served	68%	57%

Source: Census 2016

5.1.3 District Initiatives

The Sekhukhune District has prepared a Water Services Development Plan (WSDP) that was adopted and update in March 2016. The WSDP is currently being implemented and will be reviewed on yearly basis.

The District has developed a bulk water Master Plan. This will assists the District and its implementing agents to achieve its WSDP objectives. The intention is also to investigate alternative technical options for supplying specific areas with water, and to ensure coordination and implementation of water supply infrastructure. Early findings of these studies reveal that groundwater is a major water resource for most Sekhukhune households – and will continue to do so in the future.

Access to piped water

Most of the households in the municipality do have access to piped water in the yard or through communal tap.

Table 4: Access to piped water Ephraim Mogale

Access to piped water inside			No access to piped water				
1996	2001	2011	2016	1996	2001	2011	2016
12116	16043	27102	19566	7 385	8 146	5 181	14369

Source: Census (2011)

Sanitation

The provision of sanitation in Ephraim Mogale faces considerable challenges at present. The situation is more of a concern that it was the cases with water. The municipality has different households that use different types of toilet facilities. In town the municipality uses flushing toilets while in the rural areas there are few households that use flushing toilets. The rest of the population in the rural areas of the municipality use pit latrines.

Status Quo

Table 5: Sanitation level in 2016

Municipality	Total number of households	% Access RDP and above	% Backlog
Ephraim Mogale	33936	64%	36%

Source: General Household Survey 2016

Table 6: Breakdown of Sanitation Backlog per Local Municipality A

Local Municipality	Households	Backlog
Greater Ephraim Mogale	33936	12 217

Source: SDM 3RD QUARTER REPORT

Type of sanitation

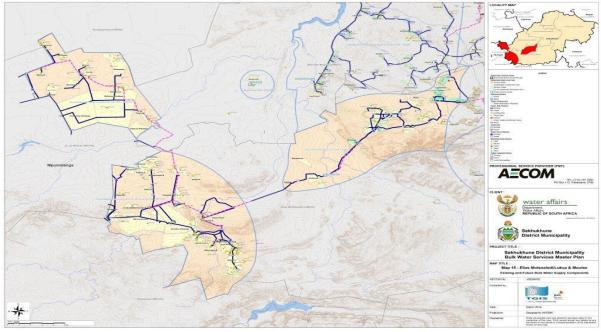
Table 7: Sanitation Type

Municipality	Flush/chemical toilets		Pit toilets		Bucket			No toilets				
	1996	2001	2011	1996	2001	2011	1996	200 1	201 1	1996	2001	2011
Ephraim Mogale	1 708	3 758	4 067	15 789	17 162	25 328	151	121	611	1 892	3 147	1 677

Source: Census 2011

WATER CATCHMENT AND SOURCE IN THE MUNICIPALITY (FLAG BOSHIELO SCHEME)





Challenges on Water and sanitation

- Spillages
- ► Smell from Sewage Plant
- ► Industrial effluent not up to standards(non-Compliance)
- ► Tariff for billing or classify as free basic service
- ▶ No provision of water quality reports by WSA

▶ No SLA for water services between the WSA and the local Municipality

5.3 Free Basic Services

Indigent policy was reviewed by Council on 28 February 2013 which makes provision that an indigent is defined as the total income of all occupants is not more than R2500.00 per household. The Indigent register was compiled in 2015 and is updated as new applications are processed,

Registered indigents receive free basic services for the following services

All registered indigents will receive 50 units of electricity per month free of charge. Unused free electricity units shall not be carried over to the next month. Any meter tampering or dishonesty shall result in the termination of the free service. Challenge is that 2372 was configured but non active have been de-configured now 2372. Average collection rate 1926/month. All villages covered 6975 applications received-R67 085 /month vat inclusive being paid out.

1. Water

All registered and approved indigent consumers will receive the first 6 kilometers of water fully subsidized. Depending on the availability of funds for this purpose, a subsidy, determined at the beginning of every financial year and not more than the applicable tariff for that year, will be applied for the duration of that particular financial year for consumption in excess of 6 kilometers per month. The amount of the subsidy will be determined and approved as part of the tariff policy applicable for the financial year. Challenge is for all indigents to register on the indigent register and to verify compliance with policy.

The District municipality is providing Free Basic Water, it is estimated that 79% of households within Sekhukhune receives free basic water. The district municipality is providing Free Basic Water, it is estimated that 79% of households within Sekhukhune receives free basic water.

2. Refuse Removal

All registered destitute indigents shall be fully subsidized for refuse removal. All registered indigents shall be subsidized for refuse removal as determined and provided for by the Council in the annual budget from time to time. Depending on the availability of funds for this purpose a subsidy determined at the beginning of every financial year and not more than the applicable tariff for that year, will be applied for the duration of that particular financial year. The amount of the subsidy will be determined and approved as part of the tariff policy applicable for the financial year. Challenge is for all indigents to register on the indigent register and to verify compliance with policy. The compliance with the above-mentioned is still challenge

3. Sewerage

All registered destitute indigents shall be fully subsidized for sewerage services. All registered indigents shall be subsidized for sewerage services as determined and provided for by the Council in the annual budget from time to time. Depending on the availability of funds for this purpose a subsidy determined at the beginning of every financial year and not more than the applicable tariff for that year, will be applied for the duration of that particular financial year. The amount of the subsidy will be determined and approved as part of the tariff policy applicable for the financial year.

The challenges are to update the indigent register in order to provide funds to cater for all the indigents

5.2 Energy and Electricity

5.2.1 Access and Backlogs

The municipality is the electricity services authority and is licensed to provide electricity reticulation in Marble Hall town. An Electrical Master plan was approved on 27/02/2018 that focus on the direct responsibilities of the Municipality as a licensed Distributor. A maintenance plan was developed and approved on 20/04/2018 providing guidelines for asset condition assessment. The Municipality have appointed ESKOM as the service provider in all the villages/residential areas as ESKOM was the owner of the distribution equipment and now holds the license for these areas. The Municipality is responsible for the installation and maintenance of all public lighting in the whole municipal area. The Public Lighting Plan was developed in 2018/2019 to assist the Municipality planning maintenance and extension of the public lighting services. All the villages in the Municipality have been electrified. The backlog is currently around 3%. In the Municipal license area the service level is 60A and in the ESKOM license area it is at least the basic level of 20A.

Table - Household electricity backlog

No. of Households	Source of Energy	Coverage	Backlog	% of backlog
32 284 (2011 STATA SA)	Electricity	28 926	3 358	10.4%
33 936 (2016 STATS SA)	Electricity	33 027	909	2.68%
34 255 (2017 MUNICIPAL)	Electrcity	33 183	1072	3.13%
34 411 (2018 MUNICIPAL)	Electricity	33 508	903	2.62%
35 421 (2019 MUNICIPAL)	Electricity	34 230	1191	3.36%

Some form of public lighting is provided in 22 areas but funding limitations don't allow for full coverage of the areas. The number of masts lights required will be around 609 to fully cover all areas. (Based on 40meter high mast with 6 x 1kW fittings). The Municipality developed a Public Lighting Master Plan to assist with maintenance (repair/upgrade/replacement) and planning for new installations.

Table – Public lighting backlog

No. of Villages	Source of Energy	Coverage	Backlog	% of backlog
56 (2011)	Electricity	22	34	60.71%

5.2.2 Sources of Energy

The main source of energy is Electricity which is supplied by ESKOM. It is distributed by ESKOM in the Municipal area except in the town of Marble Hall where it is distributed by the Municipality under a license issued by NERSA.

5.2.3 Alternative Sources of Energy

• Wood – due to cost and availability

- Gas Convenience of use and availability
- Paraffin Ease of use
- Solar High initial cost but becoming more economical. Mainly household water geysers but there is a steady growth of Photo Voltaic panel installations. Even several big plants have been erected in the Municipal area and linked to the ESKOM grid network. Mostly by commercial farmers. A few small installations have been completed in the Municipal license area. The Municipality is in the process of approving its Small Scale Embedded Generation policy.

Other energy/electricity project

Currently there are no other energy/electricity project that are initiated by other government department except electrification of households by Eskom through INEP.

5.2.4 Electricity, Energy and public lighting Challenges

Electricity and Energy

- High cost of electricity
- High cost of electrical material
- New developments in villages not structured increased costs of electrification
- Limited funding from INEP
- Delays or roll over of ESKOM projects
- High cost of Solar Equipment and regulations not approved
- Densification
- Old equipment
- Limited budget
- Non responsive bidders
- Maintenance backlog
- High cost of new ESKOM supply points and very long process
- No cost of supply study
- Condition assessment of every asset must be done.
- Main supply to Municipal license area very close to its limit no capacity for new developments
- No stock of critical items in Municipal stores

Public lighting

- Low density areas very expensive to service
- High cost of masts
- High cost of LED fittings
- High cost of ESKOM connections
- Long delays in getting ESKOM quotations

- Long delays in construction or installation of supply points by ESKOM
- High cost of electricity
- Limited budget
- Vandalism
- Unstable electrical supply in rural areas
- No stock of critical items in Municipal stores

5.2.5 Free Basic Electricity Status Quo

Currently there is no approved beneficiaries in the town of Marble Hall. All the beneficiaries is therefore in areas being service by ESKOM. There is an agreement with ESKOM to distribute FBE on behalf of the Municipality. The current number of beneficiaries register with ESKOM is 2372 of which 2069 collected tokens at year end.

5.3 Roads and Stormwater Drainage

5.3.1 Access and Backlogs

The only major route running through the municipal area is the N11 which links Marble Hall with Groblersdal to the south, and Mokopane via Roedtan and with the N1 between Polokwane and Pretoria to the west and north. Provincial roads links Marble Hall with the villages to the west and north .Maintenance of these roads by the relevant authorities is inadequate due to lack of manpower and equipment.

The internal roads in the villages are the responsibility of the Municipality. Information regarding exact status of the roads is available from the recent developed roads Master plan. Internal streets within the settlements are generally low quality gravel roads that were never properly planned and constructed. Basically no provision was made for storm water drainage. Some of the formal towns have a few surfaced roads such as Leeuwfontein main roads that are partly tarred, but are deteriorating very quickly. The Majority of roads in our jurisdiction are gravel or dirt

The backlogs are per the table below

Surfaced roads(km)	Gravel / dirt(km)	Total
192.3km	967.7km	1162km

5.3.2 Roads Classification

The classification of roads into different operational systems, functional classes or geometric types is necessary for communication between engineers, administrators and the general public. Classification is the tool by which a complex network of roads can be subdivided into groups having similar characteristics.

A single classification system, satisfactory for all purposes, would be advantageous but has not been found to be practicable. Moreover, in any classification system the division between classes is often arbitrary and, consequently, opinions differ on the best definition of any class. There are various schemes for classifying roads and the class definitions generally vary depending on the purpose of classification.

Roads Agency Limpopo (RAL) completed classification of all roads in the Limpopo province, as per the Road Infrastructure Strategic Framework for South Africa (RISFSA) classification system. This process was concluded in March 2013, and it will be followed by the assignment of responsibilities between spheres of government. The assignment process will be led by National Department of Transport, and its conclusion date is unknown.

The RISFSA classification system classifies road in to 6 classes, in terms of strategic function and description of nature of roads. The classification system is done as per

The RISFS	A Road Classification System	
Road Class	Strategic Function	Nature of Roads
Primary Distributor	High mobility roads with limited access for rapid movement of large volumes of people, raw materials, manufactured goods, and agricultural produce of national importance	Public Roads: - Between, through and within regions of national importance; Between, through and within provincial capitals and key cities; Between, through and within major city nodes, which have significant economic or social road traffic; Between South Africa and adjoining countries which have significant national economic or social interaction; Providing access to major freight and passenger terminals including major ports and airports.
Regional Distributor	Relatively high mobility roads with lower levels of access for the movement of large volumes of people, raw materials, manufactured goods, and agricultural produce of regional importance in rural and urban areas	Public roads: - Between and through centers of provincial importance. Between provincial capitals, large towns and municipal administration centers. Between class 1 roads and key centers which have a significant economic, social, tourism or recreational role. Between South Africa and adjoining countries which carry limited economic or social road traffic. For access to transport hubs of regional importance.
District Distributor	Moderate mobility with controlled higher levels of access for the movement of people, raw materials, manufactured goods, agricultural produce in rural and urban areas of regional importance	Public roads: - Between centers, towns, and rural residential areas and villages. Between centers, towns and industrial/ farming areas. Between residential areas and local industrial/commercial areas. Between large residential areas. Which provide linkages between a Class 2 and/or Class 1 routes. Which provide linkage between centers, towns, rural residential, industrial/farming areas and Class 2 or Class 1 routes.
District Collector	High levels of access and lower levels of mobility for lower traffic volumes of people, raw materials, manufactured goods, agricultural produce in rural and urban areas of local importance	Public roads: - Between villages, farming areas and scattered rural settlements and communities, which primarily serve local social services as well as access to markets. Within a commercial, residential, industrial areas. Linking Class 3 roads.
Access Roads	High access and very low mobility routes for the movement of people and goods within urban and rural areas.	Public roads: Within a residential community. From a Class 3 or 4 to a residential community. To provide direct access to industries and businesses. To provide access to specific destinations such as heritage sites, national parks, mines, forests etc.
Non- motorized access ways	Public rights of ways for non-motorized transport providing the basic and dedicated movement	Public right of way: To provide safe access and mobility for pedestrians, cyclists and animal drawn transport. For social, recreational and economic access.

As per RAL's RISFSA Road Classification Report, the latest version of the draft TRH26 (August 2012) South African Road Classification and Access Management Manual (RCAM) was introduced,

which builds and expands on the RISFSA functional road classification system. The TRH26 RCAM Manual is to become the official requirement for road classification and access management and supersedes both the draft National Guidelines for Road Access Management in South Africa (COTO, 2005) and the Manual for the Redefinition of the South African Road Network (DOT, 2008). The RCAM Manual has made significant changes to the functional classification descriptions in Chapter 3 of the 2006 RISFSA. All six classes have been split into rural and urban classes with the following descriptions:

Rural Classes	Urban Classes
R1= Rural principal Arterial	U1= Rural principal Arterial
R2= Rural Major Arterial	U2= Rural Major Arterial
R3= Rural Minor Arterial	U3= Rural Minor Arterial
R4= Rural Collector Arterial	U4= Rural Collector Streets
R5= Rural local Arterial	U5= Rural local Streets
R6= Rural walkway	U6= Rural walkway

5.3.3 State of Roads and Stormwater

5.3.3.1 Roads

The total length of the road network under ownership of Ephraim Mogale Local Municipality is 1162km, of which 974,9km are gravel and 187.1km are surfaced. This excludes roads owned by SANRAL, Province, District Municipality, and Private Roads. This translates to only 10, 3% of the network being surfaced and the rest of network, i.e. 89, 7%, being gravel. The breakdown of roads in terms of road surface and conditions is indicated in the Table 3.6.1 below.

Table 3.6.1: The Extent and Conditions of Road Network under the ownership of EPMLM							
		Lengths Conditions					
Items	Total Lengths (Kms)	Very Poor	Poor	Fair	Good	Very Good	
Surfaced	192.1	15.6	73.4	60.9	23	19.2	
Unsurfaced	969.7	51.6	425	439.5	53.6	0.0	
Overall	1162.0	67.2	498.4	500.4	76.6	19.4	

5.3.3.2 Stormwater

Storm water structures were divided into the following three categories:

- Bridges / Culvert;
- Side Drains;
- Stormwater Pipes; and

• Kerb Inlets

Summary of the conditions of Stormwater Structures in Ephraim Mogale Local are summarized in the Table 3.7.1below showing different storm-water structures within EPMLM.

Table 3.7.1: Sumn	Condition Grading						
Items	Quantity	Unit measure	Very Poor	Good	Excellent		
Bridges / Culverts	16	No	25.8%	20.2%	37.0%	9.0%	8.0%
Stormwater Pipes	21706	Length (m)	18.0%	22.0%	35.0%	20.0%	5.0%
Side Drains	30818	Length (m)	11.2%	23.0%	31.4%	30.0%	4.4%
Kerb Inlets	92	No	7.4%	14.7%	45.6%	29.4%	2.9%

5.3.4 Roads and Stormwater Challenges

The Municipality faces a lot of challenges with regard to the provision and maintenance of Roads and Stormwater. The following are the challenges

- Planning data not available (RMS etc.)
- Aging infrastructure
- Huge backlog
- Uncontrolled Storm water in villages
- Not enough equipment's for maintenance of gravel roads
- Limited budget for developing new infrastructure
- poor performance of Service providers

5.4 Waste Management

5.4.1 State of waste management

<u>Legislative Requirements</u>

National Environmental Management Act 107 of 1998

National Environmental Management Waste Act 59 of 2008

National Waste Management Strategy of 2012

National Environment Management: Air Quality Act 39 of 2004

Occupational Health & Safety Act

Constitution of Republic of South Africa

The municipality provides waste management services that include waste collection, street cleaning, clearing of illegal dumping, and waste disposal.

Regular solid waste collection service is provided to business, institutions and households within the jurisdiction of the Municipality. Waste collection from residential premises is carried out on a weekly or bi- weekly basis either by kerbside and /or communal bin collection

The total percentage of households is as stated per the 2016 community survey and the figures is used for all the planning and reporting in the Municipality

Provision of kerbside waste collection service once a week is currently done in Marble Hall (965 Household), Leeuwfontein (1380 Household), Leeuwfontein RDP (725 households), Elandskraal (2182 Households) and 367 Households with communal bins at Schoeman Farms. Communal Bins is also placed at Regae, Leeuwfontein new stands, Mokganyaka Global garage and taxi rank. There are no waste transfer stations in the area.

An estimate of 6369 households have access to refuse removal out of the 33936 households as per 2016 STATS SA community survey. The backlog is 27567 households without access to formal refuse collection services.

Due to the vast rural character of the Municipality the current municipal resources cannot meet the demand for waste collection. Waste disposal is centralized, and all waste collected in the various centers (including garden waste and builder's rubble) is transported to the permitted Marble Hall landfill site for disposal. The haulage of waste from surrounding areas creates a huge financial burden on the operating budget due to fuel and maintenance costs, and impacts on the landfill lifespan.

Informal recycling is done at the Landfill site and at source at the businesses in Marble Hall. Some volunteers are also recycling in Elandskraal and Matlelerekeng and volunteers are also doing litter picking along the Mokganyaka / Letebjane link roads.

The Updated Integrated Waste Management Plan is in a draft form and the process to complete the plan is ongoing and will be completed soon .For the purpose of this IWMP the Municipality will be regarded as a Low Income, High Density (Including Informal Settlements) demographical area.

Waste Management By law is in place to enforce proper waste management in the municipal Area, but due to capacity challenges enforcement is not done. The Waste Management Bylaw must also be updated in 2020.

A District Waste Forum and Local Waste recycling forum were established, and will assist the Municipality in general waste issues. Communication with these forums is necessary to establish other views on waste and to share different challenges .

5.4.3 State of Landfill Site

There is only one landfill site in the Municipality which is situated in Marble Hall town. The site is permitted and it is classified as a GMB- landfill site. There is a proper access road, the site is adequately fenced and some infrastructure like site facility, offices and cloakrooms are available.

The current permit was issued during site establishment in 1997 by the then Department of Water Affairs and Forestry. There is certain restriction in the permit which is not practical such as no on site recycling should take place and a moveable fence for windblown waste must be installed. This is not practical and LEDET was requested for a change in conditions. We were however advised to apply for a new license and also include extension of the site. The application will be done in 2020.

The current airspace was recently determined and will be enough for at least 05 years and closure should then be done thereafter, however a request for adjusting cell height will also be in the new permit application. This will allow more available airspace for disposal if the application is approved

The site is receiving an estimate of 21200 tons of waste annually which is monthly electronically reported on the South African Waste Information System. Waste for disposal is currently estimated, but a weighbridge at the landfill, is currently under construction. The weighbridge should be in full operation at the end of 2019.

Daily compaction of disposed waste is challenging but the site is rehabilitated on an annual basis. Site is open to the public weekdays and Saturdays from 6 am till 6 pm. On Sundays the site is closed.

Annual external compliance audit is done as per the Waste act and permit. During the last compliance audit, the compliance was around 64% with the main challenge compaction of daily disposed waste and some administrative challenges. The groundwater monitoring started in September 2016 and is done twice per annum as per the permit conditions of the landfill site.

The Landfill Site committee is not functional and needs to be revived so that we can have enough inputs from all stakeholders in the operation of the landfill.

5.4.4 Waste Management Challenges

Ephraim Mogale Local Municipality is a small rural municipality with little resources and accessibility of areas makes it difficult to do proper collection and recycling. Outdated IWMP and other documents which makes planning difficult. There is also a need for a revenue collection strategy and recycling strategy which will be highlighted and discussed in the IWMP. The main issue is also the revenue that needs to be collected from rural areas were collection is currently taking place. The replacement of compactor units and other waste related vehicles will also be challenges and add to the funding requirements for the proper linings of the cells at the landfill site which is regulated by the Waste Act. Small Municipalities cannot fund this from their own funds.

5.5 Public Transport

5.5.1 Access and Backlogs

The Municipality has Five formal taxi Rank namely Elandskraal; Zamenkomst; Tsimanyane; Leeufontein and Marble hall.

The backlog is standing at 57 taxi ranks since we have 63 villages.

5.5.2 State of Public transport

The Communities in Ephraim Mogale local Municipality relies on Taxis and Buses for transportation. The Municipality has Great North Transport that is operating in the area.

5.5.3 State of Public Transport facilities.

The four formal Taxi Ranks in our Municipal area are in fairly good condition considering that they have been existing for not more than 5 years but Elandskraal Taxi rank has deteriorated so much that major maintenance works need to be done.

The Municipality also owns an Aerodrome but there are few activities that are happening; it is only used by farmers. The Municipality is not generating any income from the Aerodrome but in terms of the aviation law we are expected to maintain the aerodrome for annual renewal of the operating licenses.

The current taxi and Bus transport system is also linked with access to education particularly for the rural communities.

5.5.4 Transport Challenges

The Municipality is struggling with the transfer of a privately owned Taxi Rank in Marble hall back to the Municipality. The taxi ranks are in the control of the District Municipality hence the municipality is not generating revenue from Taxi Ranks and the Aerodrome. The buses operating in the Municipal areas need to be increased so that it covers the whole Municipal area.

The railway line between Marble Hall and Pienaarsrivier is out of commission and should be revived and together with air transport provides an opportunity that should be optimally utilised in order to improve the transport system in the area.

CHAPTER 6 – FINANCIAL ANALYSIS

Background

The purpose of analyzing the financial status of the municipality is to determine the financial soundness of the institution so that the municipality can improve its financial management capacity and revenues. Financial viability is about being able to generate sufficient income to meet operating payments, debt commitments and, where applicable, to allow growth while maintaining service levels.

6.1 Municipal Financial Management Legislative Prescripts

MFMA Act 56 of 2003 seeks to:

- Secure sound and sustainable management of financial affairs of the municipalities and other institutions in the local sphere of Government
- Establish treasury norms and standards for the local sphere of government and
- Provide matters connected therewith financial management.

There are five underlying principles in the MFMA

- Promoting sound financial governance by clarifying roles and responsibilities
- a strategic approach to budgeting and financial management
- Modernisation of financial management
- Promoting corporative governance
- Promoting Sustainability and improved performance

6.1.1 Financial Management Policies

Financial management system comprises of policies, procedures, personnel and equipment. The municipalities budgeting process is guided and governed by relevant legislation, frameworks, strategies and related policies. The following financial management policies and procedures were developed and reviewed;

- Credit Debt Management Policy The implementation of this policy should be based on sound business practices. This includes credit worthiness checks when application for services is made, as well as debt collection through sanctions of warnings, disconnections, evictions and other legal processes.
- Supply Chain Management Policy The purpose of this manual is to prescribe the policies and procedures relating to Supply Chain Management of the EPRHAIM MOGALE Municipality. The principles of this policy is to give effect to a fair, equitable, transparent, competitive and cost-effective system for the procuring of goods and services, disposing of goods and selecting of contractors in the provision of municipal services.
- **Budget Policy** The purpose of this policy is to provide an overview of the procedure for the structural process of Planning and Managing the Budget. The procedures include the development of budgets, including the preparation of the budget, revision, approval, monitoring and evaluation of budgetary performance for a financial year.
- **Indigent Support Policy** to provide access and regulate free basic services to all indigent households.

- **Tariff and Rates Policy** –the purpose of this policy is to determine the tariffs which must be charged for the supply of the two major services, which are: electricity & refuse.
- **Property Rates Policy** the purpose of this policy is to assist the municipality to impose rates within a statutory framework which enhances certainty, uniformity and simplicity across the nation and which takes account of historical imbalances and the burden of rates on the poor. It be noted that the municipality is working on final draft.
- **Investment policy** this policy prescribes for the management of cash and the investing of municipal money. Travel and Subsistence Policy
- **Travel and Subsistence** This policy regulates the re-imbursement of travelling and subsistence cost to officials and councillors attending to official business.
- **Cell Phone Policy** The aim of this policy is to: regulate the granting of cell phones allowance to the employees of Ephraim Mogale Local Municipality improve the communication in the workplace and to the public, in order to give a better service.

6.2 Assessment of Municipal Financial Status

6.2.1 Grants and Subsidies

The Municipality will receive the following Grants as per the Division of revenue Bill:-

ITEM DESCRIPTION	Adjusted Budget	Budget Year 2018/19	Budget Year +1 2019/20	Budget Year +2 2020/21
Operating Transfers and Grants				
Local Government Equitable Share	123,766,000.00	129,676,000.00	141,749,000.00	153,984,000.00
Energy Efficiency and Demand Managem	-			
Finance Management	2,145,000.00	2,215,000.00	2,680,000.00	3,112,000.00
EPWP Incentive	1,447,000.00	1,594,000.00		
Municipal Infrastructure Grant (MIG)	44,810,000.00	32,823,000.00	33,443,000.00	35,160,000.00
TOTAL RECEIPTS OF TRANSFERS & GRA	172,168,000.00	166,308,000.00	177,872,000.00	192,256,000.00

6.2.2 Investments

- Investment policy was adopted by council on 29 May 2014, the reviewed policy has been submitted for approval with other budget related policies for 2018/19 financial year.
- All investments will be made in line with the investment policy.
- On a quarterly basis the Chief Financial Officer submit to council report reflecting information
 on the council's investment portfolio, including the type of investment, interest rates, period
 of investment and a summary of the exposures to particular financial institutions. The CFO
 must submit once a year a certificate of compliance that no gifts, commission or other
 consideration was received for investments made.
- The CFO must keep an investment register for all investments made.
- The municipality is banking with the following institutions:

Absa
 Primary Bank Account

Fnb - Grants Received

Nedbank - Investment

6.2.3 Audits

2014/2015	2015/2016	2016/2017	2017/18
Disclaimer	Qualified	Qualified	

The municipality has improved 2015/2016 audit opinion, after getting three years consecutive disclaimers. Action plan has been developed to improve the 2017/2018 audit opinion since the municipality obtained qualified opinion in 2016/2017 financial year.

6.3 **Revenue Management**

The municipality continues to render services which are legislated primarily by the Constitution of the Republic of South Africa and Municipal Finance Management Act and Legislations.

Municipal revenue comprises of own revenue and grants. Own revenue contribute more 41% of total revenue for 2018/2019 financial year. The municipality main sources of revenue are as follows,

- Property Rates;
- Electricity,
- Refuse as well as other income.

The municipal revenue across the board has increased by average of 5.2% in year under review. All the grants revenue is dealt with in terms of the requirement of DORA. The municipality apply indigent policy to cater for the indigent population of Ephraim Mogale Local Municipality.

Electricity and property rates remain the major source of own revenue for the municipality.

The only municipal service charges the municipality provide to the community is refuse removal. Water and sanitation has now been taken fully over by the District Municipality.

The outstanding debtors amounted to R 53.6 million during 2016/17 audit, the average payment rate is 80%. The municipality is implementing its Debt Management and Credit Control Policy using its own internal capacity and debt collector appointed by the municipality.

6.4 Revenue sources

Electricity and property rates remain the major source of own revenue for the municipality.

The only municipal service charges that municipality provide to the community is refuse removal. Water and sanitation has now been taken fully over by the District Municipality.

Description	Current Year 2017/18		Description Current Year 2017/18 2018/19 Medium Term Revenue & Expen		& Expenditure
R thousand	Original	Adjusted	Budget Year	Budget Year +1	Budget Year +2
T thousand	Budget	Budget	2018/19	2019/20	2020/21
Revenue By Source					
Property rates	35,127,971	35,941,333	37,810,283	39,776,417	41,844,791
Service charges - electricity revenue	48,685,521	49, 254, 785	51,802,779	54,496,523	57,330,342
Service charges - refuse revenue	4,968,405	4,342,303	4,232,266	4,452,344	4,683,866
Rental of facilities and equipment	151,965	213,888	225,010	236,711	249,020
Interest earned - external investments	6,933,293	10, 149, 821	9,274,063	9,756,314	10,263,642
Interest earned - outstanding debtors	5,036,639	5,722,710	6,020,292	6,333,347	6,662,681
Fines, penalties and forfeits	262,539	262, 143	96,258	101,263	106,529
Licences and permits	3,181,453	2,511,370	2,641,960	2,779,342	2,923,868
Agency services	7,635,500	7,145,634	887,682	933,842	982,402
Other revenue	2,287,258	1,019,061	2,918,233	3,069,982	3,229,621
Gains on disposal of PPE		1,950,552			
Total own revenue	114,270,545	118,513,601	115,908,827	121,936,086	128,276,762
Local Government Equitable Share	123,766,000	123,766,000	129,676,000	141,749,000	153,984,000
Finance Management	2,145,000	2,145,000	2,215,000	2,680,000	3,112,000
EPWP Incentive	1,447,000	1,447,000	1,594,000		
Municipal Infrastructure Grant (MIG)	44,810,000	44,810,000	32,823,000	33,443,000	35, 160,000
Total Grants	172,168,000	172,168,000	166,308,000	177,872,000	192,256,000
Total Revenue	286,438,545	290,681,601	282,216,827	299,808,086	320,532,762

6.5 Debtors Management

The municipality collect an average of 80% of revenue across the municipality however the challenge has always been the collection of historical debts. Debt collector has currently been appointed to deal with the situation. The municipality has positive liquidity ratio which means the municipality is able to honour its obligation in a period of 90 days without the challenge.

6.6 Billing

Billing system is in place at the municipality and marked improvement in the quality of billing statements has been observed. The municipality always starts by billing on a test system to avoid incorrect billing before billing on a live system.

6.7 Expenditure Management

The municipality is currently settling its creditors within 30 days after receipt of an invoice as required by the MFMA section 65(e) read with circular 49 issued by National Treasury. Currently municipal make payments on a daily basis to eradicate any possible backlogs. The municipality has also developed a centralized email to receive invoices to avoid any delays in paying those invoices.

6.7.1 Expenditure trend

Expenditure	2014/2015	2015/2016	2016/2017
Capital Expenditure	178,873,710	248,255,847	218,430,232
Operations and maintenance Expenditure	46,508,203	65,507,958	53,765,322
Total	225,381,913	313,763,805	272,195,554

There are six key factors that have been taken into consideration in the compilation of the 2018/19 MTREF:

- National Government macro-economic targets;
- The general inflationary outlook and the impact on Municipality's residents and businesses;
- The impact of municipal cost drivers;
- The increase in prices for bulk electricity
- The increase in the cost of remuneration by 7%.
- The 80% average payment rate.

6.8 Capital Expenditure

Capital Expenditure - Functional	Adjusted Budget	Budget Year 2018/19	Budget Year +1 2019/20	Budget Year +2 2020/21
Governance and administration	2,045,000.00	1,223,000.00	200,000.00	200,000.00
Executive and council	1,050,000.00			
Finance and administration	995,000.00	1,223,000.00	200,000.00	200,000.00
Community and public safety	2,119,992.00	1,562,000.00	1,300,000.00	500,000.00
Community and social services	1,169,992.00	750,000.00	1,300,000.00	500,000.00
Public safety	900,000.00	512,000.00		
Housing	50,000.00	300,000.00		
Economic and environmental services	55,784,813.22	34,508,998.86	31,543,000.00	32,960,000.00
Planning and development	1,600,000.00			
Road transport	54,184,813.22	34,508,998.86	31,543,000.00	32,960,000.00
Trading services	2,673,069.00	8,360,000.00	7,740,000.00	6,650,000.00
Energy sources	2,147,069.00	6,310,000.00	6,440,000.00	6,650,000.00
Waste management	526,000.00	2,050,000.00	1,300,000.00	
Total Capital Expenditure - Functional	62,622,874.22	45,653,998.86	40,783,000.00	40,310,000.00
Funded by:				
National Government	44,810,000.00	31,575,726.00	33,443,000.00	35,160,000.00
Internally generated funds	17,812,874.22	14,078,272.86	7,340,000.00	5,150,000.00
Total Capital Funding	62,622,874.22	45,653,998.86	40,783,000.00	40,310,000.00

Total capital expenditure for 2018/2019: R 45 653 998

The Municipal Infrastructure Grant will fund 69% of capital expenditure and 31% will be funded from own in 2018/2019 financial year. Capital budget is highly financed by MIG over the MTREF.

6.9 Asset and Liability Management

Municipality has established asset management unit which will be fully functional in 2018/2019 financial year. Currently the unit is a key sub-function within the SCM division.

The unit is responsible to oversee the assets with total value of R914 Million at net book value.

The municipal asset register has the following key components;

- Investment property
- Community and infrastructure assets;
- Movable assets:
- Finance lease assets;

- Heritage assets;
- Land
- And other assets.

Municipality verifies assets on an ongoing basis. Assets are recorded either at fair value, cost or depreciated replacement cost.

In general the community wealth of the municipality amounts to R $1\,010\,994\,346$. The total assets amount to R $1\,096\,672\,173$ whilst the total liabilities amount to R $85\,677\,827$.

CHAPTER 7 – GOOD GOVERNANCE AND PUBLIC PARTICIPATION

Background

One of the objectives of local Government captured in section 152 of the Constitution is to encourage the involvement of communities and community organization in matters of Local Government. The white paper on local government expects the municipalities to be working with citizens and groups within the community to fin sustainable ways to meet their economic, social and material needs and improve the quality of their lives. Therefore the municipality is using a various strategies and systems to involve, communicate and improve governance.

7.1 Functionality of Municipal Council and Committees

The Municipal Council Committees such as the Executive and Portfolios committees are fully functional. Council meetings are held quarterly with special council meetings convened when needs arise.

Council

The Council consists of 32 Councilors, 16 ward councilors and 16 PR Councilors. The Council gives political guidance to the municipality with regard to policy development. The council play an oversight role over the administration

Office of the Speaker

The Speaker presides at all the meetings of the Council, performing the duties and exercises the powers delegated to the speaker in terms of section 32 of the Structures Act No. 117 of 1998. Ensuring that Council meets at least quarterly, maintain order during meetings, ensuring compliance with the Council and Council Committees with the code of conduct set out in Schedule 5 of the Structures Act. Ensuring that Council meetings are conducted in accordance with the rules and orders of the Council.

Office of the Mayor

The Mayor presides at meetings of the Executive Committee, performing the duties of a Mayor, including any ceremonial functions, and exercises delegated to the Mayor by the municipal council or the executive committee.

Communication

Newsletters are published on a quarterly basis in terms of one of the projects which are included in the SDBIP of Corporate services manager, the key objective being to promote, market and inform constituencies about activities and programs of the Municipality. The website of the municipality is also functional and operating.

Ward Committees

Sixteen Ward Committees have been established and support is given by the municipality in the form of sitting fee which are paid to members for attending ward committee meetings. Ward committees consist of 10 members each and each member has a specific portfolio i.e. water, roads, IDP, LED etc. The ward committees participate in the meetings when the wards are visited when reviewing the IDP to give input on community issues.

7.2 Relationship with Traditional Leaders

In general, the municipality has a good relationship with the Traditional Leaders. There are five traditional leaders within the municipal area .Traditional Leaders participate in most of the municipal activities such as the IDP Representative Forums, Public Participation Meetings, Council Sittings etc.

7.3 Intergovernmental Relations

Good relationship has been established with the Sekhukhune District Municipality. Ephraim Mogale Local Municipality but not limited to the followings: District Mayors Forum ,District Municipal Managers forum, District IDP Managers forum, District IDP Representative Forum, District Planning forum, District PMS forum ,District Technical forum and District Health forum, Provincial CFO Forum, Communication Forum and Municipal Manager Forum. Sector departments are part of the District IDP representative forum where their plans and programs for the IDP's of the District and municipalities within the district are given.

7.4 State of Financial Entities

7.4.1 Municipal Public Accounts Committee

The municipality has established a Municipal Public Accounts Committee in terms of Sections 33 and 79 of the Municipal Structures Act 1998. This committee plays an oversight role of the council. The committee consists of nine non-executive councilors.

7.4.2.1 Internal Audits

Ephraim Mogale Municipality has a functional internal audit unit which was established in terms of section 165 of the Municipal Finance Management Act, 56 of 2003 in 2007. The unit's legislative mandate in terms of the aforesaid section is to advise the accounting officer and report to the audit committee on the implementation of the internal audit plan and matters relating to:

- Internal audit;
- Internal controls.
- Accounting procedures and practices;
- Risk and risk management;
- Performance management;
- Loss control; and
- Compliance with this Act, the Annual DoRA and any applicable legislation, and
- Perform such other duties as may be assigned to it by the accounting officer.

Operations

The Internal Audit Unit conduct its business in compliance with the International Standards of Internal Auditing (ISPPIA) promulgated by Institute of Internal Auditors. Accordingly; the unit has and implements the following enablers' documents which have been prepared in accordance with the said-standards:

- Internal Audit Charter:
- Three Year Strategic Internal Audit Plan and One Year Internal Operational Plan; and

Internal Audit Methodology

The above enablers guide the operations and activities of the unity in executing its mandate. The unit will in terms of the enablers conduct internal audit assignments which will involve amongst others:

- Evaluating the effectiveness of controls risk management and good governance processes.
- Performing a detailed review of the current internal audit controls, if there are any in place.
- Reviewing the operations and progress to ensure whether results are consistent with Local Municipalities system of internal control.
- Reviewing by means of safe guarding of assets and verifying the existence of such assets.
- Evaluating the functionality of Municipality performance management system.

Internal audit unit reports administratively to the accounting officer and functionally to the audit committee.

7.4.2.2 Audit Committee

The audit committee is a committee of Council. The requirement for municipalities and municipal entities to establish Audit and Performance Committee is contained in Section 166 of the Municipal Finance Management Act 56 of 2003 and article 14 (2)(a) of the Municipal Planning and Performance Management Regulations 2001. The Audit and Performance Committee is an independent advisory body, appointed by Council to assist Council in discharging its responsibilities. The Audit and performance Committee Charter sets out the committee specific responsibilities and details the manner in which it will operate. The audit committee charter is approved annually by Council.

The following audit committee members were appointed by Council on the 1 June 2017 for a period of three years:-

Name of member's		
Letsela MH (Chairperson)		
Ravhudzulo KP CA		
Nevondwe T		
Chuene V		
Nchabeleng MF		

7.4.2.3 Risk management

Risk Management is now institutionalized in the municipality and all necessary enablers in a form of Risk Management Committee, Risk Management unit and Risk Management Policy documents are in place. The unit conducted Risk assessment workshop and updated its risk registers accordingly. The following were identified and rated as top 10 risks of the institution.

- 1. Non compliance to applicable legislations and prescripts.
- 2. Community unrest (strikes).

- 3. Possible fraud and corruption.
- 4. Reputational risks.
- 5. Low revenue collection.
- 6. Inability to attract and retain skilled personnel.
- 7. Inadequate Skills and Competency.
- 8. Theft and Vandalism of projects.
- 9. Aging infrastructure.
- 10. Inadequate Funding (To purchase land).

The municipality has developed appropriate mitigating actions to respond to the above and other risks captured in both the strategic and operational risk registers. The implementation of the mitigating actions is monitored through the Risk Management Committee and progress report thereof is submitted to the Audit committee for consideration.

7.4.2.4 Supply Chain Committees

The municipality has established supply chain committees in terms of notice 868 of 2005 as made by the Minister of Finance. These committees are functional. Bid specification, evaluation and adjudication committees were established.

7.4.2.5 Complaints Management System

The municipality has established a complaints management system in order to address service delivery related complaints. Through this system the municipality is able to attend and address complaints raised by community members. The municipality also liaises with both the Office of the Presidency and the Premier through hotlines to address issues concerning the municipality directed to these two offices.

The municipality has developed risk policies which will outlines how the municipality will deal with risks. The Risk Management Officer has been catered for in the 2015/16 financial year.

7.4 State of Community Development Workers

Fourteen (14) Community Development Workers (CDWs) have been deployed to the 16 wards of the municipality and report to the Speakers office.

7.5 Outline of Municipal Audit Outcomes

2013/14	2014/15	2015/16	2016/17
Disclaimer	Disclaimer	Qualified	Qualified

The municipality obtained a qualified audit opinion for the 2016/17 financial year. The basis of qualified opinion was incomplete assets register. AGSA identied movable assets which were on the flow but not in the Asset Register. In addressing the challenge; the municipality has established an asset management unit comprised of Manager, Accountant, Asset Clerk and an Intern. The unit will ensure that key routine asset management procedures such as verification of assets are regularly carried out.

In addition; an Audit Improvement Plan has been developed and was tabled to council for approval in January. The plan outline all 41 findings raised by the AGSA during the audit; and it has documented actions which should be carried out to address both the condition and rootcause of the finding. The plan further identifies timeframes for implementation and responsible officials; and its implementation is verified by internal audit and the progress monitored through Audit technical meeting and Audit committee meeting.

7.7 Public participation

The municipality has developed an annual public participation program. The program targets all wards and specific villages. These meetings afford politicians opportunity to report back on progress made and direct contact with ordinary community members.

8.1 Institutional Analysis

Background

The purpose of conducting an institutional analysis is to ensure that the municipal development strategies take existing institutional capacities into consideration and that institutional short –comings are addressed accordingly. Ephraim Mogale Local Municipality was established in 2000 in terms of the municipal Structures Act, 1998 (Act No. 117 of 1998). The municipal head or main offices are situated in Marble Hall Town, No. 13 Fikus Street Marble Hall, 0450. The other offices are Leeufontein, Elandskraal and Matlerekeng

8.2 Institutional Structure

Ephraim Mogale Local Municipality has implemented an Executive and Ward Participatory System of Local Governance which ensures that governance is taken right down to community level and that all citizens within the municipality are represented in decision making. This increases resident's sense of belonging, accountability and empowerment and actively involves them in all issues dealt with by the municipality.

8.2.1 Political Structure

The council consists of 32 councillors, of both elected, 16 ward representatives and 16 proportional representative (councilors). Each of the ward councillors chairs a ward committee as part of the Ward Precatory System that brings participation down to community level. Ward councillors play a central role in the communication process between the communities they represent and the council, reporting back regularly through ward meetings and assisting the community in identifying needs and priority areas of development which feed into the municipalities planning process. The new demarcation increases the wards from 14 to 16 and from 27 councillors to 32 respectively.

The Mayor heads the Executive Committee which comprises of six councillors. The municipality has six full-time councilors i.e. the Mayor, Speaker, Chief Whip and three executive committee members. Political oversight of the administration is ensured via Section 80 Committees.

Portfolio Committee

Name of Committee	Chairperson	Support Department
Budget and Treasury	Cllr M Motsepe	Budget and Treasury
Economic Development, Spatial planning, IDP &PMS	Cllr L Makola	Planning and Local Economic Development
Infrastructure Department	Cllr G Makanyane	Infrastructure
Corporate Services	Cllr R Lentsoane	Corporate Services

Community Services	Cllr P Jacobs	Community services

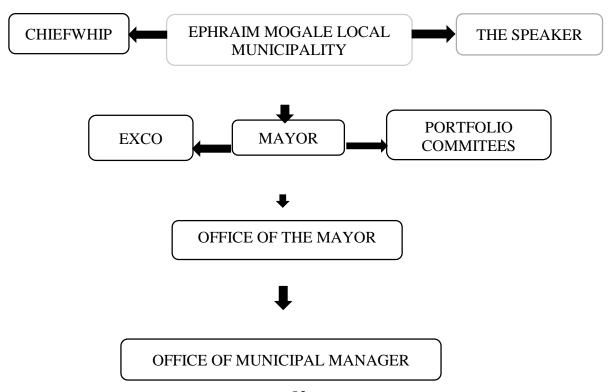
8.2.2 Administrative Structure and Vacancy Rate

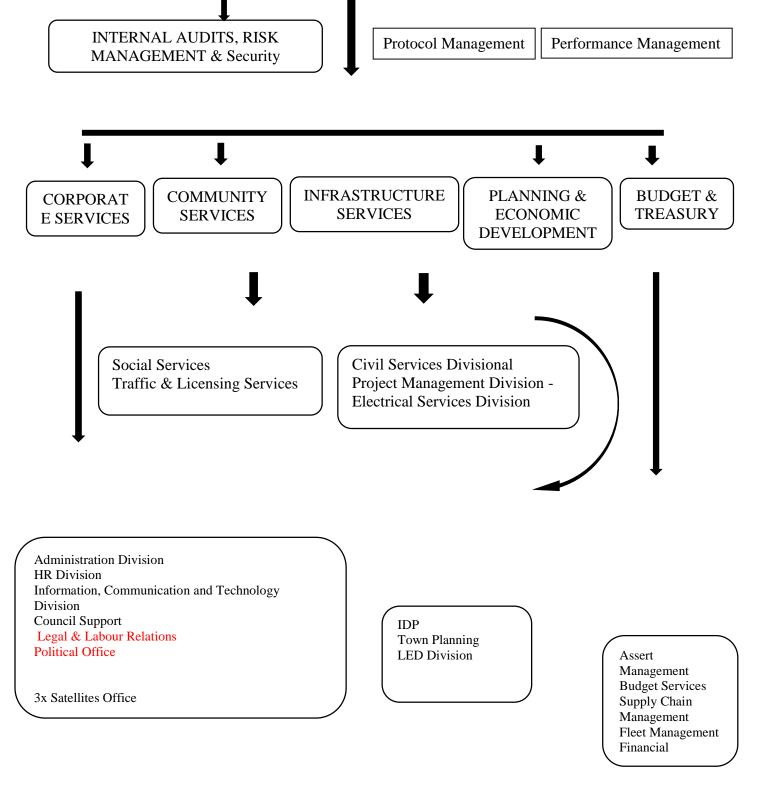
The municipal manager who is the accounting officer heads the Administration. The total Posts on the approved organogram stand at 275 whereas the posts filled are 269: which amount to 97,8%. The administrative Governance is as follows:

Position	Status	Gender
Municipal Manager	Filled	Female
CFO	Vacant	
Director Corporate	Filled	Male
Director Community	Filled	Male
Director Infrastructure	Filled	Male
Director Planning & Local Economic Development	Vacant	

8.2.3 Organisational chart (Organogram)

The following organogram was reviewed by council on 31 March 2015 and is aligned to the powers and functions of the municipality as set out below:





8.2.4 Organisational Staffing Component

The municipality has been organized in the following institutional components;

The organogram has been completed, placements have been done, job descriptions are in place and appointment of key staff is being done as finances are viable.

8.3 Human Resource Management Systems

- Travelling and subsistence allowances policy and Cell phone policy was revised as a retention method for scarce skills.
- Organizational Performance Management System (OPMS) and Performance Management System (PMS)
- Performance Management System Framework for the Municipality was reviewed and approved by Council. The framework is in line with CoGTA Local Government performance regulations published on 1 August 2006. Performance agreements have been signed by managers for 2016/17.PMS evaluation panel has been established and received training from CoGHSTA. Audit Committee has been appointed on 26 February 2015 and quarterly review conducted during 2016/17
- Employment Equity Plan Employment equity plan has been compiled and the challenges are to attract suitable, qualified and competent staff in line with the plan.
- The skills needs are covered in the skills development plan.

8.4 Institutional HIV/Aids Mainstreaming

HIV/AIDS Mainstreaming is mainly a process by which information with regard to HIV/AIDS is disseminated to others through various means; which include amongst others; workshops; seminars; formal and informal training and the inclusion of the HIV/AIDS programmes in the programmes of

the institutions' departmental programmes with a view of making awareness of that HIV/AIDS pandemic; how to prevent it; how to deal with it if it is there; how to ensure that healthy life continues even if when somebody is infected by it and how should people suffering from it as well as those not yet infected by it conduct themselves. There is a draft HIV/AIDS policy awaiting council approval.

8.5 Council Special Programs

Special Focus Groups

Disability, Youth and Gender, Early Child Development (ECD), Moral regenerations, Traditional Healers, Traditional Leaders and Religious, desk has been established in the municipality and the programs are coordinated through the Mayor's office. Reading facilities have been established for the blind at the Marble Hall library.

The needs of the special focal groups amongst others are:

- Skills development.
- Employment opportunities.
- Access to government facilities and services.
- Recreational facilities for the disabled.
- Promoting the needs of the special.

8.6 Performance Management System

The municipality has a performance management system framework in place. Currently; the framework is been implemented at a level of section 56 managers; and will be cascaded to middle management level in the 2017/18 financial year. All section 56 managers have entered into performance agreement and are been assessed accordingly. The institutional quarterly performance

reports are subjected to internal audit for accuracy and reliability. In recent AGSA audit; the municipality obtained a qualified conclusion on PMS audit.

8.7 Information Communication Technology System Internal and External

Ephraim Mogale Local Municipality has ICT unit in place with the total number of 03 officials. The municipality has about 140 users on the domain which all have access to email & internet. 3 satellite offices which are all interconnected through Telkom VPN and have ip phones connectivity. There is a free Wi-Fi hotspot in the library for the community and there is also a Municipal Website

CHAPTER 9 - CROSS CUTTING ANALYSIS

DISASTER MANAGEMENT

Legislative prescripts of disaster management and legal implications.

The Disaster management function is an integrated and coordinated function, which focus on preventing and reducing the risk of disasters, mitigating the severity of disasters, emergency preparedness, rapid and effective response to disasters, and post disaster recovery and rehabilitation The Local Municipality works in conjunction with the Sekhukhune District Municipality in disaster management

It is legislated by the Disaster Management Act 57 0f 2002 as amended and the Disaster Management Framework of 2005 under four KPA'S and three enablers.

The Municipality budgeted to finalise a Disaster Management Plan for the Municipality in the 18'19 financial year but unfortunately the Plan was not finalised due to procurement challenges.

(2) A risk analysis of the municipal area – institutional, social, economic, environmental, infrastructural vulnerabilities

The full risk analysis will be identified per above vulnerabilities during the compilation of the Disaster Management Plan but as interim measure the following was identified

ENTIRE EPHRAIM MOGALE VULNERABILITY

Hazard
Land Degradation
Veld fires
Water Pollution
Severe storms
Floods
Solid waste disposal
Sanitation
Dam failure
Road accidents
Hazmat
Demonstrations
Aircraft incident
Air Pollution
Crime
Hazard
Drugs abuse
Drought
Alien plants
Sand mining
Human diseases
Sanitation
Wetlands

(3) Map of all risks in the area – current and anticipated hazards prioritized and ranked in terms of frequency and intensity

The entire municipal area is subjected to high risks as identified in item 4. See standard plan of the Municipality

(4) A high level indication of risks encountered at ward level.

Fire, floods, storms – damaged housing, roads and facilities

Swimming in rivers – danger of crocodiles, pollution

Usage of chemicals in households and on farm crops

Pollution trough waste dumping creates health hazards

Drinking polluted water

(5) Indicate capacity of the municipality to perm the disaster management function both in terms of quality and quantity

The Municipality recently appointed one Disaster Management officer who reports to the Director Community Services. The establishment of the function is ongoing but disaster relieving material to assist during disaster is procured and twenty four awareness campaigns were held during the 2018'2019 financial year in the community as part of enabler 2 to promote a culture of risk avoidance among communities by capacitating them during these campaigns, These campaigns are now reduced to 2 campaigns per ward per quarter in the 2019'2020 financial year with the focus to capacitate major stakeholders and entities in Communities

(6) High level indication of the risks encountered at local municipal level and cross border risks must be reflected in the IDP of the district municipality.

Current risk priority list for the Municipality

PRIORITY LIST 1. Land degradation, veld fire, water pollution, floods, solid waste, and hazmat 2. Severe storms, road accidents and air pollution 3. Dam failure 4. Demonstrations and sand mining 5. Wetlands 6. Crime, drought, human diseases, drug abuse

CHAPTER 10 -MUNICIPAL PRIORITIES

Government does not have sufficient resources to address all issues identified by communities. Prioritization assists

7. Sanitation	government, and in
8. Air craft	this case, primarily the
	municipality in

allocating scarce resources. The following informed the municipality in determining municipal-wide priorities:

- Most Impoverished areas
- Impact the service will make
- The potential for poverty alleviation, cost recovery and job creation
- Revenue enhancement

9.1 Priorities of Ephraim Mogale Municipality

The following are the priorities of the municipality:

- Coordinate and facilitate provision of water and sanitation services
- Job creation and livelihoods (LED)
- Coordination of health services
- Provision of roads and public transport
- Disaster management and emergency services
- Coordination of educational infrastructure and services
- Refuse removal, waste and environmental management
- Safety and security
- Provision of social amenities (particularly sports facilities)
- Land use management and land ownership.

Priorities, Problem Statement and Objective

Priorities	Problem Statement	Objectives
Water	Water Source	Reach balance between supply and demand
Sanitation	Lack of access to basic sanitation	To address backlogs regarding sanitation
Electricity	Backlog in terms of village extensions	To engage with Eskom
Waste removal	Municipality is collecting waste only in four villages and only Marble Hall as a town is paying for the service.	To collect waste on a weekly basis from all the household in a sustainable manner
LED	Lack of LED Strategy	To promote local economic development in the municipality in order to create sustainable jobs
HIV & AIDS and other diseases	HIV & AIDS is threatening both the community and the workforce	To reduce the prevalence of HIV &AIDS in communities and the workforce.
Disaster management	Implementation of a proper structure and plans	To render effective and efficient service to the communities by a quick response to all emergency calls.
Roads and storm water	Most roads are gravelled and not maintained	To ensure the existing of planning and budgeting tools for road maintenance
Institutional Development	Shortage of personnel in planning and finance	Filling of strategic positions
Transport and communication	Lack of other options of public transport other than the taxis	To introduce bus services in communities
Environmental management	Role clarification is a challenge and the communities experiences severe environmental effects/problems	To develop and implement an Environmental Management Plan and to determine the role of the local municipalities

Priorities	Problem Statement	Objectives	
Safety and security	The rapid increase of crime across the municipal area	To strengthen the CSF in the communities.	
Education	No local based structure to deal with educational	To have a joint planning sessions with the	
	matters	Department at the District wide strategic	
		planning sessions	
Welfare Services	Only 1 Thusong Centre	To have a joint planning sessions with the	
		Department at the District wide strategic	
		planning sessions	
Health Services	Only one hospital and 2 health centres	To have a joint planning sessions with the	
	Shortage of recreational facilities	Department at the District wide strategic	
		planning sessions	
Land use	Shortage of land for development	Purchase land for development	
management			

9.2 Community Priorities

Focus area	Sub-Focus Area	Order of Priorities
Spatial	Land	Land for development & human settlement in Marble-hall
•	SDF	Review and implementation of SDF
	Education	1. Public secondary schools
		2. Repairs of storm damaged schools
		3. Replacement of old classrooms
		4. Extra classrooms
		5. Administration blocks
		6. Building of circuit offices
		7. Establishment of new schools in needy areas
		8. Institutions of higher learning
		9. Laboratories
		10. Libraries
		11. ECD's Centres
	Housing	1. RDP houses & repairing of poor workmanship
	Health	1. New clinics
		2. Additional hospital
	Safety & security	1. Additional police stations at strategic areas
		2. Satellite stations
		3. Visibility of law enforcement areas on communities without stations
	Community facilities	1. Community halls
		2. Building and maintenance of sports facilities
		3. New cemeteries and maintenance of existing cemeteries
Economic	Local Economic	1. Job creation
	Development	2. Shopping malls
	_	3. Resuscitation of defunct projects
		4. Building capacity on SMMEs
		5. Exploiting existing and new economic opportunities

Priorities for 2020/2021

Ward	Priority	Community Needs
Ward 1	Water	1. Provide reticulation to new extensions.
waru i	vv ater	2. Revitalization of boreholes
		3. RDP require water supply
		4. Supply of jojo tanks at Driefontain extention
		5. Repairs of pipes
		6.Boreholes required – 3 at Driefontein & 3 at Malebitsa
		7. 6 water tanks required across the ward
		8. Water reservoir for both Driefontein and Malebitsa
	Roads/Stormwater	Tar road – Driefontein to Spitspunt to Tshikanoshi.
	Roads/Stormwater	2. Tar road – Driefontein to Malebitsa to Nutfield.
		3. Tarring and grading of internal roads. Malebitsa and
		Driefontein
		4.Stormwater control required
		5. Humps in the internal roads
		6. Completion of Malebitsa internal roads
		7. Internal roads to clinic
		8. Stormwater control required in bridges at Malebitsa
		and Driefontain
		9. Grading of road from Driefontein to Mokhepsvlei
		10. Road signs in all tar roads across the ward.
		11. Speed humps in Driefontein tar road and Malebitsa
		internal road.
	Electricity	1. Appolo lights – Malebitsa 12, one at cemetery and
		Driefontein 7.
		2.Extension connections
	LED	1.Require income generating projects
	Community Hall	1. Community hall Driefontein
		2. Community Hall for Malebitsa require security guard
		and razor fencing
	Sanitation	Waste removal of septic tank at Community Hall.
		2. 3000 VIP toilets required for the ward
	Education	1. Security at schools and Skills development at
		schools
		2. Renovation of Mabule Primary School.
		3.College of higher learning required between
		Driefontein and Dornlagte
		4. Library required in Driefontein next to Community
		Hall
	Housing	1. Backlog 3 slabs Malebitsa.
		2. Housing next 5 years – Malebitsa 400 and Driefontein
		350
	Sports	1. Malebitsa stadium phase 3
	Cemeteries	Maintenance and Fencing of cemeteries that are new.
	Communications	1. Vodacom tower is there, it needs to be finished,
		connected.
	Health	1. Completion of the Clinic and Security is required –
	1100101	Malebitsa.
		2. 24 hour service and increase of staff

Ward	Priority	Community Needs
	•	3. Mini clinic required at Malebitsa.
	Social Welfare	1.Shelters for pensioners – Driefontein
		2. SASSA must have outreach programmes.
	Transport	Taxi Rank to be constructed
Ward 2	Water	1.6 Jo-jo tanks required for draught relief at Rathoke
		and Uitvlugt
		2. Uitvlugt and Rathoke– electrification and instalation
		of pumps at the Makalakang borehole and new stands
		extensions.
		3. Uitvlugt – 3 boreholes need restoration
		4. Water tankers to fill the requested jojo tanks and community's water containers in all villages across the
		ward.
	Social Welfare	1. Home based care – offices, training and funds
	Social Wolfard	required for both villages.
		2.Libarary and youth organization need offices
		3.HBC – training needed
		4.Rathoke – upgrading of Tribal offices needed
		5. Itsoseng environmental cleaning at Uitvlugt for
		recycling require office and funds.
		6. Dropping Centre need funds
	Roads/stormwater	1. Access roads to be maintained consistently in all
		villages.
		2.Internal roads to be paved
		3. Incomplete tar road at Rathoke need to be completed
		4.Regular scrapping of all roads 5.Road from Zamenkomst to Rathoke need to be
		completed 6.Tar road required at Uitvlugt- street to Ephraim
		Mogale Primary School and the street to the Tribal
		Office
		7.Uitvlugt – 2 access roads need pavement
		8. Internal tar road in Rathoke is damaged and needs to
		be mainted as a matter of urgency
	Health	1. Clinic needed at Uitvlugt and the Clinic at Rathoke
		to have staff and work 24 hours.
	Electricity	1. 16 Apollo lights required at Uitvlugt and Rathoke
		2. 200 connections for both villages for next 5 years.
		3. Upgrading of 400 old electric boxes at Uitvlugt and
		Rathoke.
		4. Vendor for cards required
		5. Extensions at Rathoke need post connections.
		6. Free basic electricity to be considered for both villages.
		7. High mast lights needed -16 for both villages.
	Housing	
	Housing	
	Cemeteries	
		2. Ga-Khele should be prioritized. Planting of trees
	Housing Cemeteries	1. 50 units required for Uitvlugt and Rathoke 2.Housing required for next 5 years is Uitvlugt (1000) and Rathoke 1. Cemeteries require upgrading and fencing (priority –
		2. Ga-Kneie snould be prioritized. Planting of trees

Ward	Priority	Community Needs
	Sports and recreation	1. Indoor Sports/Recreation Centre required. All
	Sports and recreation	existing sports fields to be maintained.
	Education	1. Good buildings for preschool education required at
	Lacation	Uitvlugt.
		2. Makalakanye Primary School requires an upgrade of
		all school blocks and an admin block.
		3. Rekhoditshe shortage of classrooms and upgrading of
		one block
		4. Primary school at Rathoke new stands is required
		5. Ramagohu Primary School requires an admin block.
		6. Mabake Secondary School requires an upgrade of the
		exisiting staff room.
	Safety and Security	Scholar patrol and speed humps & signs on tar road
	Safety and Security	at all villages.(Rathoke phase one as priority)
	Post Offices and	1. Uitvlugt – increase boxes .2.Vodacom tower at
	communication	Rathoke
	Communication	
	LED	2. Furniture required at both Tribal Offices
	LED	Makeepsvlei greenery project need building Agricultural fields need to be restored.
		2. Agricultural fields need to be restored.
		3. Youth to participate in the municipal economic secotr through cooporatives.
	Solid Waste	ŭ î
	Solid Waste	1. Refuse containers required for both villages (Uitvlugt as a priority)
	Sanitation	1. Uitvlugt extension require 798 VIP toilets(778)
	Samtation	provided) – require 350
		2. Maintenance of 500 VIP toilets need to be drained or
		replaced.
		3. 15 incomplete VIPs toilets at Rathoke require
		completion
	Community centers	Community library required at Uitvlugt
	Community centers	2. Youth Centre
	Land ownership and	1. More land required for extension of villages -
	management	Uitvlugt need 300 sites letter headman community
	management	authority 25/2/12
		authority 25/2/12
Ward 3.	Water	1.15 Jo-jo tanks require water supply.
maid J.	,, 4101	2. Reticulation Spitspunt extension.4.Drinking water at
		Klopper, Spitspunt and Keerom not consistant.
		3. Revitalizing of boreholes
		4. Steel tank at Keerom and Klopper to be connected.
		5.Maintenance of valves within the ward
		Water reticulation extensions
	Roads and stormwater	D2922 Tar road required from Tshikanoshi to
		Uitvlugt. This is urgently required.
		2. Acess roads to be maintained
		3. D2919 Tar road – Tshikanoshi, Spitspunt to
		Driefontein.
		4.Speed humps on tar road at Keerom
		5. Road grading in all villages
		6. Keerom tar road – pavement maintenance.
		7.Keerom tar road - marking and signs
	l	6 6

Ward	Priority	Community Needs
, , , , ,		8. Tar road required from to Moshate Spitspunt,
		Mmakola Maloka.
	Education	1.Good buildings for preschool education required
	Education	Keerom(1)
		2. Admin blocks required at Metsanangwana PS.
		3. Scholar patrol needed at Metsanangwan Primary
		School.
		4.Building of ECD infrastructure
	Conitation	5.New building for Mmakola Primary School
	Sanitation	1.VIP required Klopper, Spitspunt and Keerom (300)
	Social services	1. Home based care – offices, training and funds
		required at Mmakola Sebopa
		2. Relotegile drop in centre requires funding
		3.SASSA facilities at Mmakola Sebopa
		4.Child Care Centre at Spitspunt
		5. Keerom pay point requires upgrading, renovations
		and fencing
		6. Itireleng Bahudi old age home requires funding and
	**	infrastructure
	Health	1. Moutse west health centre at Keerom require staff
		2. Upgrading and renovation of Moutse west health
		centre at Keerom.
	Electricity	1. Apollo lights required at Spitspunt (4), Kloppor (6)
		and Keerom (5).
		2.100 connections for each villages for next 5 years.
		3. Electrification of new Community hall at Klopper,
		Refilwe High School and Ntshiba High School
		4. Electricity at Mmakola Sebopa community hall
		requires to be boosted
	LED and job creation	1. Kopanang hydrophonic farming at Keerom require
		water and borehole.
		2. Tshitele Todi beekeeping at Keerom require office,
		water, electricity and finance.
		3. Cleaning of dams at Keerom and Spitspunt.
		4. Metsana development forum proclaimed
		development need assessment or planning.
		5. Marumo fase livestock project Klopper.
		6.Youth programmes for job creation
	Sports and Recreation	1. Multipurpose Centre/Recreation Centre within the
		ward
		2.Mini stadium at Klopper
		3. Community library required at Spitspunt.
	Traffic Safety	1. Scholar patrol and speed humps & signs on tar road
		at Keerom
	Post and	1. Keerom require post boxes.
	telecommunication	2. Spitspunt require post boxes
		3. Vodacom tower at Keerom and Klopper.
	Land ownership and land	1. More land required for extension of villages
	use management	
	Housing	1. Housing required for next 5 years is 200 per village
		(Keerom, Klopper and Spitspunt).
		(Keerom, Klopper and Spitspunt).

Ward	Priority	Community Needs
		2. Incomplete slabs left from the 2003project at
		Spitspunt (5).
	Safety and security	1.Circuit office or police station
		2. Security guards needed at primary/secondary
		schools, clinics, pay points and community halls
		3. Implementation of CPF and CSF programs.
	Community hall	Keerom requires Community hall.
		2. Spitspunt requires Community hall
		3. New community halls required Spitspunt and
		Keerom.
		4. Kloper Community Hall needs furnishing.
	Cemetery	Roman Catholic Church Cemeteries require fencing at
		Klopper
	Waste Management	3 Bulk Refuse container required (Keerom, Klopper and
		Spitspunt)
	Thusong	Departments must make visits to the Thusong centre, at
		least once a month.
	Transport	Bus stop shelters along Keerom/Klopper and Spitspunt
	.	main roads
Ward 4	Water	1. Bulk water required from Loskop dam and reservoir
.,		to be built in the ward.
		2. Maintenance team required to clean all valves.
		3. Water board required to maintain bulk pipes.
		4. House connections required at Matlerekeng and
		Rathoke and extension for new stands.
		5. Electricity required for six boreholes – check with
		GSDM who can supply generators.
		6.Pre-paid required for each borehole
		7.Two additional boreholes required
	Roads/stormwater	1. Phase 2 & 3 – Tar road from Matlerekeng to Rathoke.
		2. Stormwater control system required at Matlerekeng
		and Rathoke.
		3. Expanded public work program required for tarring
		road passing Moremoso-road to new stand.
		4. Inner road required to be tarred to RDP to
		Ramokgeletsane.
		5. Main bus route to be tarred in both villages.
		6. Main road at RDP to be paved – woman project)
		7. Tar road at Rathoke main road towards railway line.
		8. Phase 3 for Tar road toward More-o-Moso primary
		school via ZCC church to main road
	Safety & Security	1. Require fully fledged police station that operate 24
		hours.2.Traffic signs required i.e. Stop etc.
		3. Satelite traffic/court required at Matlerekeng
		4. Traffic signs required at schools for pedestrian
		crossing and speed humps and scholar patrols(traffic
		dept.be requested to assist)
	Health	1. Clinic at Rathoke require staff for 24 hour service
		plus toilets.
		2. 24 hour clinic/hospice required for Matlerekeng –
		Uncedo woman development group to be checked

Ward	Priority	Community Needs
		3. Hospice facilities required and funds be allocated by
		the district .4.Funds required for HIV/AIDS program
		5.Office required for Home Based Care
	Education	1. New Primary school required at Rathoke new stands.
		2. Fully fledged admin blocks required at all schools.
		3. Rathoke and Matlerekeng crèche need buildings.
		4. Matlerekeng P/S require roofing
		5. Mabake school require electric pump for borehole
		8. Raphogile H/S require renovations, Library and
		laboratory flushing toilet with borehole
	Sports and recreation	1.Indoor sports Centre required at Rathoke
		2.Sport facility required at MPCC at Matlerekeng
		3. Sporting codes and grounds required for people with
		disability
	Housing	1. Housing required for next 5 years: Rathoke(1000)
		and Matlerekeng(800)
		2. 401 RDP houses still outstanding
	LED and job creation	1.Shopping mall required at Matlerekeng
		2.Satelite bank required at Matlerekeng
		3. Irrigation system required for agriculture projects.
		4.Proper structure required for dipping of animals
		5. Rebone bakery, Tsosanang poultry, Somang Ka
		Matla poultry& Abbatoir and Khentsane dairy need
		assistance/toilet.Ward committee identify interest
		groups to take forward.
		6. Moutse west co-op need 24hr operation and new
		pump for petrol, diesel and paraffin. Extend to cater for
		all farmers for tractors etc.(approach
		IDT/DBSA/SEDA) request LIBSA to assist with
	T1	business plan
	Electricity	1. Matlerekeng require 10 high mast lights.
		2. Rathoke require 20 high mast lights.
		3.Connections next 5 years – Matlerekeng 250 &
	Y 1 1' 11 1	Rathoke 300
	Land ownership and land	1. Land required for grazing and dams (cattle/goats).
	use management	2.Tribal office required at Matlerekeng and Rathoke
	Sanitation	1800 VIP toilets required for the ward
	Cemeteries	1.Fencing, toilets, water, cleaning & groundsman Required for both villages
	Transport	New Taxi rank at Matlerekeng - Electricity to be pre-
		paid.
	Post Office and	Post Office required at Matlerekeng
	communication	2. Post Office at Rathoke need upgrading and
		renovation
	. V 41.	3. Vodacom/MTN/CellC tower required at Rathoke
	Youth	Establishment of youth centre
Ward 5	Roads & stormwater	1. Access road to Matlala-Ramoshebo Tribal Offices
		required as matter of urgency.
		2. Additional 06 Speed humps required as matter of
		urgency.

Ward	Priority	Community Needs
· · · · · · ·	Titority	3. Access road to Matlala-Ramoshebo cemeteries
		4. Access road to Mashung and Mahlakudishi
		5. Stormwater control required next to tar road before
		bridge
		6. Access roads to be upgraded with paving (EPWP)
		including to schools and graveyards.
		7. Road from Matlala to Kgomotlou require bridge.
		6.Bus stop shelters required
	Electricity	1. Require 10 more Apollo lights. (Mmotwaneng (2),
	Electricity	D2 (2), Thabaneng (2), Romeng (2) & Moshate(2).
		2.150 connections required for ward
		3.1000 connections required for the next 5 years
		4. New tribal office require electricity urgently.
	Water	5. Connections required at compounds on farms.
	water	1. Pipeline extension at Thabaneng, Mmotwaneng, and D2 New Stands.
		2. Motoneng section steep hill need valve after section
		and before to let water through.
		3. 16 people next to clinic have no water
		4. Reservoir required
	Education	1.Libraries required at all schools
		2.Renovation of all schools
		3.New primary school required at Ga-Matlala
	Social Welfare	1. Home based cares require offices urgently next to
		Mashung primary school
		2.Creches need buildings, learning materialc
	Transportation	1.Bus stop shelters required next to tar road(Putco)
		2. Taxi rank required at Elands Cash & Carry.
		3. Need bus from Great North transport from Malebitsa
		to Marble Hall.
		4.Require school busses for schools
	Housing	1.Housing required for next 5 years – Matlala (1000)
		and Toitskraal (20)
	LED	1.Farms need land for projects
		2. Shopping complex required next to secondary school.
		3.Mtlaparu need fencing, toilets, access road and high
		mast lights
	Cemeteries	Fencing- stop nonsense or palisade, toilets, water,
		grounds man, storeroom and one new cemetery required
		in the ward
	Sports & Recreation	1.Sports complex
		2.Fencing of sports grounds
		2.Park next to Elands river
	Safety & security	1.CPF to be launched
		2. Security from SAPS or security institutions required
		to patrol area.
	Sanitation	1000 VIP toilets required for the ward in current year
		and 2500 for next 5 years
	Land ownership and land	Electricity and fencing required for new tribal hall
	use management	
	Waste Management	Refuse containers requires
L	0	<u> </u>

Ward	Priority	Community Needs
Ward 6	Water	Provision of draught relief water tankers across the ward as a matter of urgency. Service providers to be identified within the ward. Request completion of Moutse Bulk water System Revitalization of boreholes at Tshikanoshi, Mokgwaneng, Mamaneng, Matadibeng, Ditholong, Matlala Ramoshebo. Allocation of Jojo Tanks across the ward.
	Roads and stormwater	1. D2919 – D2924 Road from Tshikanosi to Malebitsa to be tarred.2.Internal roads to be graded in ward.3.Tar road required from Mokgwaneng to Ramokgelesane.4.Road from Tshikanosi to Keerom (D2919-D2922) to be tarred.5.Road from Matlerekeng RDP to Mamaneng to be tarred. Mokgwaneng internal street used by the local school bus through to Mamaneng requires tarring. Tshikanoshi internal streets need regravelling and to be tarred. Request a scheduled regravelling plan for internal streets. Clear process identification of borrow pits during projects. Mokgwaneng require debushing of trees. D2900 Provincial request for speed humps and road signs to halt accidents. (Fom Mokgwaneng to Matlala Ramoshebo).
	Safety and Security	Bareki Police Station. Revival of CPF and CSF Programmes across the ward.
	Sports and recreation	Sports ground outside Mokgwaneng community hall. Sport facility (Stadium) required in Tshikanoshi to support the Diturupa and other cultural events hosted on 02 January annually. Sports required ground Mamaneng. Scheduled regravelling of community sports grounds across the ward.
	Cemetries	1. TLB – dig graves all villages.2.High mast lights at cemeteries and fencing, paving in all cemeteries. Cleaning and cutting of trees at Tshikanoshi, Mamaneng and Matatadibeng. Signs along the road to direct road users of cemetery location. Notice boards to highlight rules and regulations of cemeteries. VIP Toilets required in cemeteries across the wards. Mokgwaneng cemetery requires fence maintenance.
	Health	Clinic – Mokgwaneng required application be submitted and land to be identified Mobile Clinics required at Ditholong, Matatadibeng, Mokgwaneng and Tshikanoshi. Extension of Mamaneng clinic and acess road. Need 24 hours clinic in Tshikanoshi or mobile clinic

Ward	Priority	Community Needs
, , , , , ,	Electricity	1. New connections required for the ward is 600.
		2. High mast lights required for, Tshikanosi (15), Bareki
		(10), Ditholong (8), Mamaneng (15), Matatadibeng (8)
		and Mokgwaneng (15)3. Matlala-Ramoshebo Require
		10 more.
	Social services	Mamaneng - Home based carrers require offices
	Social services	urgently next to Mashung primary school. 2. Creches
		need buildings. Mokgwaneng chreche need building
		and other facilities. Tshikanoshi crèche next to Matlala
		primary school need building and fencing and other
		facilities.
		Allocation of social workers at Mokgwaneng,
		Ditholong and Matatadibeng.
		Require an Integrated Community Registration
	2000	Outreach Programme across the ward.
	Post Office and	Post boxes required at all villages except Tshikanosi
	Telecommunication	Tshikanosi Post Boxrs require revamp and activation.
	Housing	Housing required for the next 5 years: Tshikanoshi –
		550, Mokgwaneng – 200, Mamaneng – 190,
		Matadibeng – 60, Matlala (100) and Toitskraal (20),
		Ditholong (50)
	Sanitation	1000 VIP toilets required for the ward in current year
		and 3500 for next 5 years.
	Halls	Tshikanoshi, Mokgwaneng and Mamaneng community
		hall needs renovation and extension as well as toilets.
		Ditholong, Matatadibeng need community halls.
	Education	1.Libraries required at all schools.2.Renovation of
		Matlala Primary School.3.New primary school required
		at Ga-Matlala
		4. TVET College required for ward. Matlala Primary
		school Tshikanoshi is dilapidated as it was built in 1946
		by community new school needed urgently.
		5. Renovation of Mamaneng Primary School.
	Solid Waste	Refuse containers requires
	LED	Jobs and training required. Support and empower youth
		agricultural cooperatives, Renovation of Bareki Office
	Land use	Title deeds required for land.
		1 1 1 1 1 1 1 1 1 1 1 1 1 1 1 1 1 1 1 1
Ward 7	Roads and stormwater	1.Stormwater required at Extension 6 and Ficus street
		2.N11 through town to be widened to four lane highway
	Moratorium on the sale of	Moratorium on the sale of land to be urgently
	land	lifted to allow investors to develop in Marble
	Turio	Hall town
	Sanitation	1. M/Hall wastewater plant to be upgraded to allow for
	(Sekhukhune District	additional capacity as the town grows
	Municipality function)	2. Upgrade sanitation at extension 6.
	with the state of	3.District health bylaws to be enforced by health
		officers to inspect factories
	Secure land for residential	
		1. 500 RDP housing urgently required
	purpose Transportation	1 Truck stan annosita Ohara ha astablishad
	Transportation	1.Truck stop opposite Obaro be established
		2.Entrance to town be upgraded

Ward	Priority	Community Needs
THE	Health	1. Marble Hall clinic to be changed to 24 hour health
		centre.
		2.District municipality to establish Emergency medical
		services as well as ambulance services at the clinic
		3.ARV medical supplies required
		4.Eye clinic required at Clinic
	Sports and recreation	Recreational centre required in Marble Hall Town
	Sports and recreation	and toilets at exiting parks.
		2. Tennis court need upgrading
	Water	1. Water treatment works needs upgrade to be completed
	(Sekhukhune District	to Blue drop standard.2.Industrial area requires extra
	Municipality function)	pressure and Ext 6
	Withincipanty function)	3. replace, repair and installation of water valves -
		problems being encountered by the municipality when
		trying to effect repairs to ageing water lines in town and
		industrial area are in need of urgent attention and GPS
		location.4. Houses without water meters in ext 6 and in
	Education	town need to be installed.(priority) 1.Additional classrooms required at Moosrivier
	Education	School mobile classrooms.
	Logistic Hub and Dail line	2.Pre-schools and crèches required
	Logistic Hub and Rail line	1. Logistic hub to be established if still being viable,
		consideration would have to be given to re-establishing
		a rail line into Marble Hall.
	G : 1D 1	2.Establishment of fresh produce market
	Social Development	1. Facilities for early children development.
		2. Pension pay points required for Marble Hall
		town.3.Multi-purpose centre(Tusang centre) required
	T	for SASSA, ABET and Home affairs
	Fire services	1.District municipality to establish fire brigade with fire
		tendering Marble Hall for quick response to calls in the
		municipality
		2. Fire hydrants in Marble Hall town to be
		serviced/repaired where they have been knocked over,
		painted and recorded by GPS reading of their location
XX 10	<u> </u>	
Ward 8	Roads and stormwater	1. Include all internal streets on the design for phase 3.
	E1 - delicit	2. Speed humps required on main road
	Electricity	1.7 high mast lights required 3 at Leeuwfontein
	G 't t'	extension and zone D extension
	Sanitation	1. Toilets for internal houses RDP project required as
		well as Leeuwfontein extension
		2. New Toilets at Leeuwfontein due to damaged old
		toilets
	Sports and recreation	Multi-purpose recreational facility required –MIG must
		be spent on sports field upgrading
	Cemetery	1. Ablution block, storm water, grave digging, gates and
		paving on the cemetery driveway required at graveyard
		2. Toilets need water supply.
		3. Security guard at cemetery required
	Water	1.Water debt to be cancelled

Ward	Priority	Community Needs
Walu	THOMY	2.Construction of Bulk line from Marble Hall to
		Leeufontain
	Waste management and	New refuse removal bins at Leeuwfontein(Old
	refuse removal	Township) and 100 at zone D(RDP)
	Safety & Security	Change police jurisdiction area from Motetema to
		Marble Hall.
	Land use management	Sites for town planning
	Education	Primary, secondary and ECD at zone D(RDP)
	Community Hall	Caretaker required
		-
Ward 9	Roads and stormwater	1. Speed humps required on main road opposite church Moganyaka south and traffic officers required to do speed checks.
		2.Pedestrian bridge crossing required at Moganyaka North and South
		3. Bridge required between Moganyaka south and north
		and Manapyane and Manapyane ext.
		4.Street by street to be graded and regravelled
		5. Land care - Soil erosion at Moganyaka South and
		North-reconstruction material required to fill erosion.
		6.Pedestrian bridge between Moganyanka North and
		South – priority no 1
		7. Tar road needed from crèche to Moganyaka and from
		60 to Pavement.
	Waste Management and	1. Require refuse containers at Tribal authority office in
	refuse removal	Moganyaka North/South and at the community hall at Manapyane.
		2.Require dust bins at Goshetseng Primary School
		3.Require dumping site
		4.Dustbins in the whole ward
		5. Sewage system required.
	Cemeteries	1.Proper fencing, water and toilets required for all
		cemeteries
		2.Grade at grave yard
	Water	1.Reservoir required for Moganyaka - Matshelapata
		extension
		2. Yard connections required in all 3 villages.
		3. District to enforce bylaws i.r.o. illegal connections.
		4. Resevoir reticulation required at Mshongoville
	Education	extension.
	Education	1. 3 blocks c/rooms and renovation required at
		Ngwanakwena sec, admin block and furniture at Goshetseng prim at Moganyaka north.
		2. New primary school required at Manapyane ext. and
		Moganyaka north.
		3. Moganyaka north preschool require 2 blocks for
		classrooms and water.
		4. Library, laboratory, paving, lawns, caretaker,
		cleaning gardens, security renovating and proper toilets
		required at all schools except the 2 schools mentioned
		in two above.
	<u> </u>	111 0110 400 101

Ward	Priority	Community Needs
		5.Fully fledged Technikon for multi skills training
		required for the ward
		6. Bursaries required for school leavers
		7.ELC required at Manpyane – crèches
		8. Toilets required at all schools except Ngwanakwena
		and Montsosa bosego
	LED and job creation	1. Moganyaka south- Diraolaetse concrete project
		require training – not functioning at present.
		2.Serokolwana Bakery, Moganyaka Cleaners require
		assistance
		3.Hlapi ke bohwa co-operative require assistance
		4.Tsa Bo Rakgolo medicine plants project require
		assistance
		6. Home based care project require assistance- need for
		people
	Housing	1.Housing required for next 5 years is,Moganyaka
		north(150),Moganyaka south(180)Manapyane(200)
		and 350 units for the ward.
		2.50 units at Manapyane to be completed
		The second secon
	Sports and recreation	1. Manapyane Hall(priority)need furniture
	Sports und recremion	urgently, change room, kitchen facilities, fix fence, toilet
		upgrade, security, recreation facilities, and cleaning of
		hall.
		2. Mini staduim required for the ward.
		3. Need upgrade of all sports fields, fencing, facilities for
		indigenous games and base ball
		4.Establishment of museum to be considered(Look at
		possibility to establish at local tourism
		5.Community hall required at Moganyaka North
		6.Mandela Park
		7. Space required for Mshongoville Sports Grounds.
	Sanitation	1.Ceptic tank at Manapyane hall require to be drained
	Samuation	2. VIP toilets required for the ward.Pit holes need to be
		drained.
		3. Move sewerage ponds at Leeuwfontein over road as
		sewerage are seeping into houses.
	Communication	MTN/Cel C reception upgrade required for ward.
		2. Etv and SABC reception upgrade required at
		Moganyaka south and north.
		3. Telekom landline connections required for schools
		4. Internet reception required
		5.Post boxes required at Moganyaka North/South
		6.Fully fledged post office
	Electricity	1.Moganyaka north/south require vending machine
	Licenterty	2. Cables on poles are low i.r.o house built at Manapyane
		ext. next to sewerage works and built over water pipe
		3. Apollo lights required for all villages.
		4. Generators required when lights are out.
		5.Eskom prepaid to be changed to slip box
	Haalth	6.FBE required for indigents
	Health	1. Mobile clinics required at Manapyane and
		,Moganyaka south

Ward	Priority	Community Needs
		2.Home based care require structure
		3.Drop in centre require structure
	Social welfare	1.Home base care require assistance
		2.Drop in centre need assistance
	Safety and security	Satelite police station required in the ward to fall under
		Marble Hall jurisdiction
		Need for establishment of CPFs
	Land ownership	1. Site required for residential purposes.
		2. Site required for resort and agriculture
		3.Require map of land next to river(belong to Kgoshi)
		4.Land tenure required – Implement LUMS
	Transportation	1. Shelters required at new taxi rank at Leeuwfontein
		and extension of office
		Shelters required at all bus stops.
XXX 1.10	T xxx	
Ward 10	Water	1. Yard connections for Mamphogo & Makgatle
		required 70% of homesteads on hill might need
		reservoir and pump
		2. Fencing of water containers by LPW3. Sustainable bulk water supply in the ward
		4. rehabilitation of Mamphogo borehole and drilling of
		4 new boreholes
		5. Extension of pipeline to new stands.
		6. Build big reservoir
		7. Diesel pump for Boshoek borehole
	Desilting of dams	Desilting of the dam at Mamphokgo
	Social welfare	1. Shelters and toilets required for pension pay points in
	Social wellare	all villages
		2. Proper structure required for disability centre at
		Mamphokgo – Ramedika
		3.Drop in Centre in both villages
		4.ECD Centre Boahlakgomo, Maseke crèche and
		Puleng-Belallakgomo crèche
	Roads and stormwater	1.Tarring and maintenance of internal roads and
		Makgatle A/B and bridge to cemetery between
		Makgatle A/B
		2.Low-level bridge and Speed humps required on main
		tar road at Mamphogo at primary school and new road
		to Mushrumula park
		3. Regravelling and grading of Boshoek access road
		4. Level Bridge crossing in Boshoek.
		5. Speed humps required in Mmakgatle, Bolahlakgomo
		and Mamphogo paving
	Sports and recreation	1.Community hall/recreation centres required in all
		villages
	LED 1:1	2. All sports fields to be upgraded and maintained
	LED and job creation	1.Ikageng Mamphokgo need funding
		2. Mmakgatle Diphiri land care project – Water for
		animals and office required.
		3.Mantsosa bosego brick project – Water and office
		required 4 Mamakwala hama hasa cara Office required
		4.Mamokwale home base care – Office required

Ward	Priority	Community Needs
		5. Dip for livestock required at Mamphokgo
		6. Mamphokgo – land for grazing required.
		7.All villages require drinking water for cattle
		8. Fetsha-Tlala project in the ward
	Sanitation	VIP toilets required for all villages
	Safety & Security	1. Victim empowerment centre need proper structure
		2. Mobile police station Mamphokgo & Magatle
	Education	1.Creches required in all villages
		2.Upgrading of school sports field
		3.Mmaswi a Nape school need grass to be cut - tractors
		4.Hututu require new class rooms 6
		5.Small children need scholar transport as they walk
		3km to school between MakgatlrA/B
		6. New primary required at Rest and Peace
	Housing	1.600 units required for the ward for the next 5 years.
	1-	2.Housing required – Makgatle(100), Boshoek (01) &
		Mamphokgo(400)
	Post and communications	Mamphokgo and Mmakgatle-post boxes required
	1 Ost and communications	2. Telkom connections required for schools and clinic-
		there is a main line leading to the hospital.
		3. Receiption towers – Vodacom/MTN/Cell C
	Compatanias	
	Cemeteries	1. Fencing and toilets for all cemeteries (Mmakgatle)
	YY 1.1	2. New Cemeteries at Bolahlakgomo needed urgently
	Health	Fully fledge Clinic required in the ward
	Electricity	1. High mast lights required – Mmakgatle (4) &
		Mamphogo (6)
		2. Electrification of Boshoek and solar panels in the
		meantime
		3. House connection needed in Mmakgtla (9),
		Bolahlakgomo (44), Thuputleng (7) Ditakaneng (2)
	Transportation	Mamphokgo-upgrade taxi rank and Makgatle shelters for taxi and busses
	Library	Library required in ward (Mamphogo and Mmakgatle)
	Library Wests and Pafus	Bulk waste bin required – Mmakgatle (3) & Mamphogo
	Waste and Refuse	
	Removal	(4)
XX7_ 1 1 1	Daniel III	10.4
Ward 11	Roads and stormwater	1.Bridge needed between Goru village and
		Mohlalaotwane
		2. Mohlalaotwane to Ramogwerane access road
		requires tarring.
		3.Mohlalaotwane internal road Jamaica via primary
		schools via police station to Majakaneng
		4. Mohlalaotwane to Goru and Makhutso and
		Mmotwaneng requires tarring.
		5.Paving/tarring of the road from Moeding to
		Mamphokgo road
		6. Upgrading of road from Matilu to Puleng A & B 7. Moeding access road tar/paved
		8. Mmatilu to Ramogwerane access road requires
		tarring.
		9. Mohlalaotwane newsstands main street to thabantsho
		requires paving
		requires paving

Ward	Priority	Community Needs
		10. All main streets in all villages be graded and
		regravelled
	Cemeteries	1. Water connections, Jojo Tanks and shelters needed at
		all cemeteries across the ward.
		2.Toilets needed in all cemeteries except
		Mohlalaotwane
		3. Fencing required in all villages except Moeding,
		Puleng A, Mmatilo,
		4.Mohlalaotwane and Selebaneng
		5.Require TLB to dig holes and cover up again in all
		villages
	Water	1. All schools need water connections – water tanker
	water	
		required to fill the jo-jo tanks at schools except
		Ngwanamashile and Mamasegare
		2. All villages are RDP standard require pipes and a
		standpipe in each street except Moeding, Puleng A and
		B and Mmatilu.
		3.Boreholes
		One borehole each required for the following villages:
		Gammela, Makhutso, Selebaneng, Rakgwadi new
		stand, & Thabantsho and two for Moshate o Motala
		Mohlalaotwane. Mohlalaotwane new stand – 5 situated
		beyond Mr Kgopu Tso(no equipment) next to Mr Seje
		house(equipped but not functioning)next to Makdi
		Matlala(no equipment)next to Matjedi sch(no
		equipment)next to Mr Matogkoma(no equipment)
		5.Low capacity of water in all villages
		6.Extension at Moeding needs water and Rakgwadi
		7. Water connection needed for all churches
		8.Resevour needed for a new extension next to Moshate
		in Mohlalaotwane
		9.Bermuda pipes be extended in all affected sections
		10.2 Jojo tanks for Puleng village and 2 Jojo tanks for
		Moeding newsstands
	Sanitation	VIP toilets required in all villages except Moeding,
		Puleng A and B, Goru and GaMmela.
	Housing	100 RDP houses required in the ward
	Electricity	1.Mohlalaotwane require extra 10 high mast lights
		2.Extension at Makhutso.8.Maintenance of Apollo
		lights and high mast lights for all villages
		3.New extension at Mmatilu and Makhutso,
		Mohlalaotwane needs connection
		4. High mast lights at Makhutso, Goru, Selebaneng,
		Puleng A and B and Mmatilu
	Sports and recreation	Sports complex needed in Mohlalaotwane
		Grading of sports fields required in all villages
	Youth	Park with wi fi needed in all villages
		Young enterpreneurs be assisted
		Skills development programmes for young people
		needed
		1 1
		departments

Ward	Priority	Community Needs
, , , , ,	Community Hall	Matlala Tribal Hall and Office needs a new building
		Community hall required in all villages except Goru and
		Gammela
	LED	1.Cleaning of dams required in all villages
		2.Irrigation systems required for crops
		3.Revitalization of Goru Irrigation Scheme
		4. Emerging farmers and emerging contractors need
		assistance.
		5.Camps for grazing management
	Education	1.Mokone a Mabula High School needs new buildings 2.Dimo Secondary School needs special attention
		3.Rakgwadi – Ngwanamashile sec require one block
		and admin block
		4.Rakgwadi – Rakgoadi pr. require crèche
		5. Proper structure for ECD at all villages
		6.Rakgwadi primary needs admin block
		7. There is a need for mini libraries in all high schools
	Social Welfare	1.Shelters required for paypoints in all villages
		2.Proper structures for Drop in centers in all villages
	Health	1.Mobile clinics required in all villages
		2.Hospes needed in Ward 11
	Telecommunications/post	1. Vodacom/MTN towers required in ward.
	office	2.TV antenna required in the ward
		3. Fully fledged Post Office at Rakgwadi
		4. Post Boxes at all villages needed
	Safety and security	1.Form CPF for crime prevention at all villages
		2.Rakgwadi Police Station to be fully-fledged and
		requires building, personnel and vehicles
	Land care and ownership	1. Field burning, nature conservation and prevention of
		fires
		2.Law enforcement by the green mambas
Ward 12	Water	1. Hlopa - reservoir and extension of pipeline to Hlopa
		New Stand and control system from Ngwalemong
		Reservoir to supply Hlopa.
		2. Ngwalemong A new stands requires pipeline
		extension and 3 jojo tankers.
		3. Ngwalemong B require new stands requires pipeline
		extension.
		4. Makgatle require bulk supply and Reservoir
		5. Mabitsi B require huge reservoir, extension of
		pipeline and supply of water.
		6. Vaalbank require extension of bulk supply.
		Newstands require water reticulation.
		7. Mmotwaneng requires extension of pipe lines and 2
		jojo tankers.
		8. Serithing requires connection from old tanker and
		extension of pipeline in new stand.
		9. Yard connections required for the ward – except
		Serething.

Ward	Priority	Community Needs
		10.Boreholes to be revitalized – Mabitsi B (2), Mabitsi B (1) Vaalbank(2), Motwaneng(4), Ngwalemong A & B(4), Hlopa(2), Serething(2). Purification is required.
		11. Maintenance of infrastructure as there is inconsistent supply of water to the whole ward.
		12. Mabitsi A requires 3 jojo tanks and revitalization of dams.
	Roads and stormwater	1. Road from Mohlalaotwane to Serithing and Mabitsi B require tarring and bridge required (low level) and Matilu to Ramogwerane
		Access roads Tshilwaneg/Luckau, Makgatle Vaalbank,Mmotwaneng and Mabitsi to be upgraded/graded.
		4. Maintenance and grading of internal roads required and paving main roads.
		5 Access road from Ngwalemong B to Makgatle to be upgraded.
		6. Mabitsi A internal require Low level bridges between Vaalbank and Mabitsi A.
		7. Access road from Hlopha to Mmakgatle require tarring
		8. Access road from Hlopha to Luckau require tarring 9. Access road from Mabitsi "B" to Matilu require bridge.
		10. Road between Legolaneng and Vaalbank need upgrading.
		11.Access road between Vaalbank and Mmotwaneng require 4 low level bridges
		12. Mmakgatle require low level bridge as a matter of urgency.
		13. Reinforcement of Mmakgatle low level bridge 14. Ngwalemong access road require tarring and all villages in ward 12.
		15. Road from Mabitsi A to Mabitsi B requires grading.
	Electricity	1. Connections required – at Ngwalemong A (10), Mmakgatle (7), Hlopa (7), Mabitsi A (10),
		Ngwalemong B (15), Mabitsi B (25), Mmotwaneng (8), Serithing (20).
	XX .1	2. High mast lights in all villages
	Youth	Establishment of youth centre at ward 12
	Health	(Mmotwaneng) 1. Fully-fledged Clinic required at Ngwalemong A
	Heatur	Nobile clinics to come twice a week Hlopa mobile Clinic
	LED and job creation	1. Employment to be created. 2.Agricultural development of small scale farmers
		3. Establishment, support and training required for
		SMME's and Co-operatives. 4. Hlopa -Ratanang
		Development centre, Pheladi a Morwasi gardens, Bana ba Makgale Ackeng, Mokopaa a legola poultry and
		business enterprise. 5. Mabitsi B – Agriculture
		gardening, Re lema ka kgang, Basadi Banna
		Cooperative, Moroshadi agricultural cooperative and

Ward	Priority	Community Needs
		Thakgalang cooperative. 6. Vaalbank – Ikageng
		greening enterprises, Ikageng family gardens, Ikageng
		farmers association, Re ka kgona disabled project,
		Majakathata community garden and Gogo getters club.
		7. Mmotwaneng – Mmotwaneng greenery and Thakudu
		project. Mmakgatle – Dimakatso txa Mmakgatle
		cooperative
	Social Welfare	1. Drop in centre require building and support at Mabitsi
		B.
		2. Dropping in center required at Ngwalemong
	Land ownership and land	1. Dams require desilting in Vaalbank (2), Serithing,
	use management	Mmotwaneng (3) and Mmakgatle
	_	2.Revitalization of wetlands and after care for the
		removed alien plant in Mabitsi A and B
	Arts, Sports culture and	1. Library required for Mabitsi B.
	recreation	2. Mini stadium required at Mabitsi A.
		3.Maintenance of sports fields in all villages and
		schools required
		4. Mini libraries at all villages
	Education	1.ELC /Creche required in ward except Mabitsi A,
		Vaalbank and Serething 2. Dissabillity centre required at
		Serething
		3.Pedestrian crossing at schools required
		4. Renovation of all schools in the ward except Mahlare,
		Nyane and Manyaku secondary schools.
	Cemeteries	Fencing, cleaning and formalization of all cemeteries
		and connection of drinking water and establishment of
		toilets except Ngwalemong A&B
	Sanitation	1. VIP toilets required for all villages.
		2. Ngwalemong A and B, Hlopa, Mmakgatle, and
		Mmotwaneng therefore only few houses left.
		3. 6 Toilets required at Mabitsi B community Hall
	Housing	1. Housing required as follows: Priority -
	Trousing	1 Hlopa -10
		2Ngwalemong A – 50
		3 Ngwalemong B- 50
		4 Mabitsi B – 30
		5 Vaalbank – 70
		6 Mabitsi A – 10
		7 Mmotwaneng -20
		8 Seritheng – 22
		9. Mmakgatle – 15
	Post and	1. Post office required at Mabitsi B
	Telecommunications and	2. Post boxes required in all villages except Serithing
	1 ciccommunications	and Ngwalemong A which have boxes.
		3. Vodacom/MTN/CellC reception is poor in all villages
		Multipurpose network tower needed
	Safety and Security	Satellite police station required at Ngwalemong
	Sarcty and Security	2. Establishment of CPF
	Refuse removal	Dumping sites required at all villages
	icruse removar	2. Identification of dumping sites for the purpose of
		2 7
		volunteers.

Ward	Priority	Community Needs
Ward 13	Water	 Gareagopola needs Jojo Tankers as there is no water. Disanyane/Mathukhutela – installation of system for water provision. All villages are RDP standard require pipes and a standpipe in each street
		4. All villages need house connections in next 5 years. 5. Boreholes -One borehole each required for the following villages: Moomane, Gamasha, Manotoloaneng newstand, Mthukhuthela A, Frischgewaght, Pressure reservoir needs to be upgraded. 5. The following villages have boreholes: Manotoloaneng – 2 situated next to city rovers football ground (equipped but not functioning), water office (vandalized) Mathukathela B – 1 situated next to Mogaladi river (excellent condition) Disanyane – 1 situated next to last bus stop (equipped
		but not functioning) Hand pump need repairs.6. Extensions of water reticulation to new stands in all villages.
	Sanitation	 Moomane and Mohlosti awaits phase 2 for VIP toilets. Mafisheng still awaits phase 1 for VIP toilets
	Electricity	1. Ga-Masha - increasing the capacity of the current transformers 2. High Mast lights required at all villages 3. Manotolaneng require high mast lights. 1Gareagapola need electricity — 200 households including new stands of Manotolwaneng.2.Manotolwaneng new stands require 31 connections.3.Mathukhutela B require 20 connections(list given to J Durie)some areas poles were not installed.4.Moomane new stands require 20 connections 4 connections are outside existing line.5.Ga-Masha require 16 connection which were left as they are far from existing line(maybe require transformer).6.Matseding require appolo lights -High masts lights at all villages 1. Mahlwele Primary School requires refurbishment.
	Luucation	2. Katishi Primary require block with 3 classroom as a matter of urgency and tablets for learners3. Moomane Primary needs toilets as a matter of urgency.
	Road and stormwater	1. Paving of road from Katishi primary to main road 2. Manotolaneng require 5 bridges. Taring of internal roads from Lesedi to Mmotwaneng. 3.Access roads and internal streets to be graded/upgradedBridge required at Ga-Masha to cemetery.

Ward	Priority	Community Needs
		4.Bridge required between Friscgewaagd and
		Disanyane(Motselope river).
		6. 5.Gareagapola bridge required in middle of village
		where river is running.8.Disanyane bridge required in
		middle of village where Mogaladi river is running.
		5. Erection of D4370 toD4285 via Mohlotsi Village
	Social services	1.Mafisheng require paypoints
		2. Manotolaneng require paypoint.
		3.Shelters required for paypoints in all villages
	Health	Gareagapola require Health centre for 24 hour service
		and Clinic at Moomane
	Telecommunications/	1. Vodacom/CellC/MTN towers required in Moomane,
	Post Office	Mohlotsi, Ga Masha, Manotolwaneng.
		2. Post boxes in all villages except Disanyane &
		Mathukhutela
	Community hall	1.Community hall required in all villages.
		2.Moomane Community Hall required to serve as a
		Thusong Centre.
	Safety and security	Form CPF for crime prevention.
		Establishment of a Community Safety Forum.
	Land care and ownership	Field burning, nature conservation and prevention of
	r	fires
	Housing	1.50 units required per village.2.80 units required at
	6	Manotoloaneng.
	Sports and recreation	Grading of sports fields required
	1	Ga-Masha require a sporting ground for disabled people
		A need for sports programmes to be cascaded to all
		villages.
	LED	1.Cleaning of dams required in all villages.2.Irrigation
		systems required for crops.3.Disanyane dam to be
		fixed.4.Gamasha require dam for cattle and
		irrigation.5.Emerging farmers and emerging contractors
		need assistance
	Cemeteries	Water, toilets and fencing required in all villages.
		Require TLB to dig holes and cover up again.
		Manotolwaneng, Mohlotsi, Greenside require fencing
		of cemetery
		Fencing of graveyard Mohlotsi
	Skills development	SETA's accredted skills certificate for the community
	<u> </u>	
Ward 14	Road and storm water	1 -Tarring of Regae main road Bus Shelter urgentlty
		required
		2 - Beam Wall at Regae (Mapeding Section) urgently
		required
		3 -Stone blasting in all regae street urgently required
		4 -Maintenance of School and Church roads. Regae
		internal
		5- road needs proper bridge that can control water
		6 -Storm water and speed humps of main roads of the
		two villages required.

Ward	Priority	Community Needs
		7- Internal roads to be maintained including storm water
		at Reggae and dichoeung.stormwater drainage required
		in dichoeung
		8 -New storm water drains required at Ditchoeung
		(Beam wall).
		9 -All streets to be upgraded and maintained.
		-A storm water drain needed at Regae to direct water
		away from the sites to the river.(Beam wall)
		· · · · · · · · · · · · · · · · · · ·
		-Regae require low level bridges in all internal roads.
	E landing	-Dichoeung internal road require bridge
	Education	1 Library needed in Regae 2 Tvet college Regae 3
		Dichoeung-Lehwelere Matlala high: Require 1 admin
		block, Laboratory, store room, sports ground and library
		Primary school need admin block.2.Shilela Creche-
		Dichoeung: New building to be completed. 3.Two
		crèches at Regae (Bauba/Hunani Gobetse) require
		funding.4.New building required for pre-school at
		Ditchoeung.mohlahlane primary require a secondary
		phase
		5. Regae – Mohlahlane pr sch need media center,
		laboratory, admin block, electricity for one block, sports
		ground. Borehole for vegetable project, new furniture,
		trenches for pipes to be dug with TLB and 6 toilets.
		Structure for pre-school/crèche and fencing.7.Regae –
		Majatladi sec. need computer center, sports ground,
		borehole, library and security
		8.Allschools need renovations
	Sports and recreation	1 Multi-purpose recreational facility required MIG must
		be spent on sports field upgrading regae 2 community
		park regae 3 School sports grounds be graded 2.Grader
		required for soccer fields4 lights needed in Defenders
		fc ground, softball and Tups field needed.
	Water	1. House connections and big reservoir in regae
		2 regae extension 2 needs pipeline 3. Water meters to be
		fixed – no payment are made for water consumption
		4 Repair broken pipes and both village
		5 water pipeline needs pressure in dichoeung and more
		jojo tankers needed in both regae and dichoeung
	Sanitations	1 Regae require water borne sewerage system
		2 Waste removal of septic tank at Community Hall
		3 old pit toilets in regae needs to drain to make the
		environment healthy.
		4 VIP toilets required for the ward 14 regae require 800
		and dichoeung 500 VIP toilets
	Electricity	1 regae and dichoeung new extension need electricity 2
		.Regae require new 30 connections.2.Ditchoeung
		require new 5 8 house connections.3.High mast lights
		required – Regae(5) and Ditchoeung(2)
		4. Substation required to prevent electricity to go off
		5. Solar system geyser required
	Housing	1. Bulk services required for new section at Regae
		2. New houses required for Ditchoeung (300) and Regae
		(500) for next 5 years.
<u> </u>	I.	1 \ /

Ward	Priority	Community Needs
· · · · · ·	LED	1 regae community trust needed to manage the minerals
		of community 2.regae mining license needed for
		crashers and sand project .3 Youth development for
		sustainable jobs.4.Itsosheng gardening –Regae: Need
		water, tank to store water & toilet.3.Phuthanang brick
		making – Regae: Need borehole & pump, vehicle,
		reservoir ,machinery for brickmaking, shelter for
		storing bricks & slab.4.Etsosheng Batsofadi-
		Dichoeung: cultural activities need funding and old age
		centre.5.Ekageng Bakone Bakery-Dichoeung: Need
		funds for building, ovens and vehicle.6.Phuthitsoga
		poultry and vegetables- Regae: Need marketing
		financial skills and borehole.7.Lehlabile Bakery –
		Regae: Require building, generator and
		vehicle.8.Momang disabled project vegetables/sewing
		at Regae require financial assistance
		9. Marketing and skills development required for all
		projects.10.Shopping complex plaza required at Regae
		to include ATM, Taxi Rank and filling station.
		-Establishment of youth cooperatives to eradicate
		unemployment all the project that are not functional
		must be given to the youth that can utilize the site for
		other cooperatives
	Telecommunications/	1 Post office in regae 2.Netwok tower required at Regae
	Post Office	& Dichoeung for both MTN, Cell C & Vodacom,
		internet café .broadband network needed urgently.
	Transport	1. New taxi rank required at Regae.2.Bus stop shelters
		required in both villages.
		2. Taxis from Marble Hall to Regae during December
		time
	Social services	Old age home, Youth Centre, ECD Centre and disability
		center required at Regae & Dichoeung
	Cemetery	1. Cleaning, water and toilets required.2. Regae
		cemetery to be enlarged
		-Maintenance and Key for Cemetery gate regae
		-Guard House needed regae
		-Register book and numbering of cemeteries regae
		-Strong Gate for cemetery regae
		-Signage needed for crossing the road regae
	Community hall	1 Regae community hall need office equipment 2
		renovation and stage needed Doors, windows and
		insolation inside roof to be repaired 3. Regae
		community hall to be enlarged to build a stage and
		toilets to be upgraded (septic tank too small and VIP
		to let not up to standard).4. The satellite office at Regae
		to be transferred to the municipality in order that cashiers can work twice a week to receive service fees
		from the community - Landline needed.
		- Landine neededGardening at Regae Community Hall
		Permanent securities and cleaners required
		Cleaning equipment required urgently
		Creaming equipment required urgentry

Ward	Priority	Community Needs
	Safety and Security	-24 hour police patrol due to increase of crime, satellite
		police station in regae .change all the police officer in
		elandsrkrall starting with the captain .minister must be
		informed of the corrupted policing in elandskraal.
	Waste management and	1 Reclying cooperative needed in both regae n
	Refuse removal	dichoeung 2 Additional 2 bulk Refuse containers for
		both Regae and Dichoeung.
	Land care and ownership	1 Regae extension 2 sites need to be approved asap to
		avoid land invasion, 2 industrial sites needed in regae,
		3 Field burning, nature conservation and prevention of
		fires 4 Land is needed for women of aloe projects in
		regae and youth cooperative site 5 streets and section
		renaming to remove section like [mapeding mazulung
		and maganago busha]. Land required for farming,
		commonage grazing & plaguing at Regae. Portion of
		Kleindoornpoort farm to be used for stock farming
		(used by Kgoshi) and portion for irrigation. Emerging
		farmers-need skills for farming. More land required for
		Balemi irrigation scheme urgently (Kekane is
		Agricultural officer).
*** 115	Lxxx .	
Ward 15	Water	1.Elandskraal need dedicated water pump to be
		installing for Flag Boshielo (Arabie) West
		2. Meters to be repaired and serviced regularly
		3. Elandskraal need additional water stop valves to each
		block will reduce shortage of water to all blocks when
		the problem is base at one block. 4. At Elandskraal water should be released on Thursday
		and Friday.
		5. Elandskraal needs COST RECOVERY Campaign.
	Sanitation	1.Halls with W/B/ toilets are needed @ Pay Point for
	Santation	Morarela and Mbuzini
		2.Sewer Infrastructure Network at Morarela and
		Mbuzini
		3. Proper need for water borne toilets at Elandskraal
		4. Ward 15 needs establishment of dumping site.
	Electricity	1.Need for high Mast Lights at Elandskraal, Morarela
		and Mbuzini
		2. Elandskraal Extension and Kubela(New Township
		Establishment) need 2500 household connection.
		3. Morarela needs 60 household connections.
		4.Electricity connection needed to be installed at the
		Stadium
		5.Design of Stadium Electrical Lights
		6. Eskom should inform the community before coming
		to check for the meter boxes and blackout notice.
		7. Upgrading of lights at focus Soccer Ground, Basket
		Ball & Netball.
		8. Mbuzini needs 40 household connections.
		9. Morarela Community Hall need electricity.
	Roads and stormwater	1. Morarela Internal street paving from Letsiri to
		Molatudi bus route.

Ward	Priority	Community Needs
7,702.0		2.Elandskraal Storm water drainage at Elandskraal
		block six from Tsima's Shop to Maroka
		3.Morarela storm water drainage at Morarela from
		Reservoir
		4. Elandskraal Storm water drainage at Elandskraal
		block Six @ Makola and Mashego streets.
		5.Elandskraal Paving from Kalekeng Primary to
		Computer Sports Ground and storm water control and
		electricity
		6.Elandskraal Paving from lepelle to disco and access
		road to SAPS and Satellite
		7.Elandskraal Water drainage needed at Z.C.C to main
		paving
		8. Elandskraal Maintenance of disco to lepelle high
		paving. 9. PA
		9. Elandskraal Maintenance from sekwati to Kekana.
		10. Maintenance of all the streets Morarela, Elandskraal
		and Mbuzini.
		11.Elandskraal Development of speed humps with signs
		on main road and at school@ Elandskraal paving
		12.Elandskraal Storm water drainage @ Elandskaal
		block six next to Kgoshi Moroamoche
		13.Elandskraal Paving from block four starting from
		Ga- Matjie to block Six Disco and phase 2 at block 5 at
		disco
		14.Mbuzini access road require bridge and blading and
		regravelling regularly
		15. Morarela need paving/tar road from Flag Boshielo
	Waste Mangement and	to Mbuzini. 1.Need for fencing of Elandsraal Waste Dumping Site
	Refuse removal service	2.Need for Bulk Refuse for all villages
	Refuse Tellioval Service	3.Need for Refuse collection in all villages
		4. Need for Cleaning Campaign at Elandskraal,
		Morarela and Mbuzini.
	Transport	Poor workmanship @ Taxi Rank need for Phase Two
		Taxi Rank, Hawkers Centre and offices
	Housing	Need for housing at Elandskraal, Morarela and Mbuzini
	Cemeteries	1.Identify central area for cemetery and TLB required
		for assistance
		2.Need palisade fencing and toilets at Elandskaal
	D	Cemetery, Morarela(extended area) and Mbuzini
	Post and	Morarela and Mbuzini needs Telkom Public phones
	Telecommunication	1 Molto available Incompany block of ferror and 111
	Land ownership and land	1.Make available Immerpan block of farms available livestock farmers
	use management	2.Make land available for crop farming at Lepelle River
		bank
		3. Title deeds required at Elandskraal and new stands.
	LED and job creation	1.Mbuzini and Morarela revitalizing of boreholes for
		livestock farmers
		2. Need for funding of Elandskraal Irrigation Balimi
		Scheme (EBIS), Siyaya Dairy Project, Elandskraal

Ward	Priority	Community Needs
		Bricks Making, Elandskraal Glassing Project,
		Kodumela Poultry Project, Morarela project and
		Mbuzini project.
	Health	Need daily Mobile Clinic @ Morarela and Mbuzini
	Social Welfare	1.Need for Dropping Centre @ Morarela and Mbuzini
		2.Need for Orphanage and Old Age Centre @ Morarela
		and Mbuzini
		3. Upgrading of Elandskraal Lethabong Centre
	Education	1. Need for FET College at KOKA SHOPING
		CENTRE
		2.Need for ABET Centre
		3. Renovations required at kubela.
		4. Morarela and Mbuzini require high school
	Safety & security	1.Need Upgrading of Elandsraal Police Station
		2.Need victim support centre
		3. Security at sewage and stadium require supervision.
	Traffic	Need for extension Municipal Police Traffic services to
		Ward for visibility and patrolling.
	Sports and recreation	1. Security needed at Elandskraal Stadium – sugest
	F	move security from Public works yard.
		2. Need for Third Phase of Stadium Upgrading
		Need for toilets, proper design of pitch lights and
		additional high mast light @ all pitch grounds.
		Need for creating grand stand for other sports codes and
		lights
		3. Grading of all COMMUNITY SPORTS GROUNDS
		(Mbuzini, Morarela and Elandskraal)
		4.Need for Elandskraal Recreation Centre
		5.Need community hall at Elandskraal
		6. Elandskraal stadium requires running track.
	Land care	Rehabilitation of grazing camps and protecting of
	Eura care	natural trees
	Fire Fighting	Extension of firefighting service to the ward and
	The Fighting	installation of fire hydrants
		installation of the hydranes
Ward 16	Water –	1.Mooihoek – Repair of water meters
,, ,, ,,	*** 4.6.1	2.Magalatsane – Extended water reticulation, Legalize
		all illegal water connections, High new water
		connection price from Sekhukhune
		3.Phetwane – High installation price for house
		connections, extend reticulation to new stands
		4. Ditholong – Uneconomical house connections for
		water, Legalize illegal connections, increase water
		capacity at Flag Boshielo plant. Extended water
		reticulation
		5.Mashemong request a reservoir
		6. Letebejane – Rquest an additional reservoir for new
		stands, as a matter of urgency.
		7. Supply of water at Diteneng (Letebejane) as a matter
		of urgency
		8. Adequate management ofwater supply in all villages.
		o. Adoquate management of water supply in an villages.

Ward	Priority	Community Needs
	Roads	1.Routine maintenance and regravelling of internal
		streets in all villages
		Streets in an vinages
		2.Build speed humps at Letebejane, Tsimanyane, and
		Phetwane as a matter of urgency
		3. low bridge at Ditholong village
		Mogalatsane and Phetwane
		5. Storm water at Letebejane
		6.Tarring, regravelling and Maintenance of
		Mogalatsane access roads
		7. Upgrade internal streets at Tsimanyane, Letebejane
		and Letebejane Extension(Diteneng)
		8. Ditholong require extension of drain/ stormwater
		control along the completed internal street.
	Education	1.Phetwane – New classrooms at Masoganeng Primary
		School
		2.Ditholong – New primary school at Ditholong village
		3.Mooihoek – New school at or between Mashemong
		and Mooihoek
		4.Mashemong – Extra new classrooms at Tsimanyane
		primary
		5.Tsimanyane – Extra or additional classrooms at the
		primary
		6.Building of primary school and crèche at Diteneng
		(Letebejane)
	Halls/MPCC	1.Urgent need for community hall at Phetwane and
		Letebejane
		2.All villages – Community/Multi-purpose halls
		required
		3.MPCC at Tsimanyane need electrical wiring of three
		rooms
		4. Community hall at Mogalatsane
	Electricity	1. Electrification of households in all extensions across
		the ward.
		2. Ditholong- Extension of high mast lights and house
		connection
		3. High mast lights in all villages across the ward
		4. Tsimanyane - Extension of high mast lights
	Sanitation	1.VIP toilets requested in all villages across the ward.
		2.Ditholong – Clean full toilets
		3.Mooihoek – Clean full toilets
		4. Mashemong – Clean empty toilets.
		5. Tsimanyane – Empty full toilets.
	LED/Tourism	1.Mogalatsane – Revive the farm fields/scheme, help
		new small farmers with development of new
		schemes/debushing
		2.Phetwane – Fence grazing land through EPWP, help
		with development of new ploughing fields
		3.Letebejane – Cattle pen for dipping and grazing land
		for subsistence farmers
		4. Ditholong – Grazing land for subsistence farmers and
		cattle pen for dipping.
L	1	11 0

Ward	Priority	Community Needs
		5.Mooihoek – Fence all grazing land
		6.Mashemong – Cattle pen for dipping at Tsimanyane
		7.Tsimanyane – Cattle pen for dipping and revival of
		the irrigation scheme at Tsimanyane
	Telecommunication	1.All Villages - Network tower is needed, poor network
		reception and proper house numbering be allocated
	Cemeteries	1.All villages – Proper fencing of cemetries and digging
		of graves,
		2. Extension and fencing of cemeteries at Ditholong.
		3. Development of drive way in new cemetery at
		Mashemong/Tsimanyane.
		4. Fencing of Mogalatsane cemeteries.
		5. Fencing of Letebejane cemeteries as a matter of
		urgency
		6. Fencing of the Ditholong cemetery.
	Health	1. New clinic for Phetwane, Mogalatsane, Matseding
		and Tompi Seleka
	Sports	1. All villages – Upgrading and maintenance of sports
		fields.
	Land use	1. All villages – Replacement of PTO with title deeds
		and Extension officer must work with ward councilor
		and the community
		2. Rehabilitation of borrow pits.
	Housing	1.Consider allocating RDP houses to needy families
	Refuse removal	1. Bulk bins at strategic points, schools and across the
		ward.
	Social services	1. Paypoints needs proper structures.
		2. Paypoint at Mogalatsane
		3. Request services to be brought back to paypoints in
		all villages.
	Safety and Security	1. Security and protection is needed at ward 16 as a
		matter of urgency
		2. Visible policing and promt response to calls
		requested requested from police.

9.3. Alignment with National Priorities/Strategies

9.3.1 National Priority Areas

- Creation of decent work and sustainable livelihoods;
- Education
- Health;
- Rural development, food security and land reform; and
 The fight against crime and corruption

9.3.2 National Outcomes

- Improved quality of basic education
- Along and healthy life for all South Africans
- All people in South Africa feel and are safe Decent employment through inclusive economic growth
- Skilled and capable work force to support inclusive growth path
- An efficient, competitive and responsive economic infrastructure network
- Vibrant, equitable and sustainable rural communities with food security for all
- Sustainable human settlement and improved quality of household life
- A responsive, accountable, effective and efficient local government system
- Environmental assets and natural resources that are well protected and continually enhanced
- Create a better South Africa and contribute to a better and safer Africa and World
- An efficient, effective and development oriented public service and empowered, fair and inclusive citizenship

The National Development Plan focuses amongst other on the following:

- The active efforts and participation of all South Africans in their own development
- Redressing the injustices of the past effectively
- Faster economic growth and higher investment and employment
- Raising standards of education, a healthy population and effective social protection
- Strengthening the links between economic and social strategies
- Collaboration between the private and public sector

MTSF	NDP	EPMLM Strategic Objectives	Outcome 9
Strategic Priority 1: Speeding up growth and transforming the economy to create decent work and sustainable livelihoods i.e. expenditure management	Faster economic growth and higher investment and employment	Grow the economy and provide livelihood support	Implement the community work programme and cooperatives supported
Strategic Priority 2: Massive programme to build economic and social infrastructure i.e. infrastructure investment programme, public transport infrastructure, low-cost and affordable housing, improving provincial and local government capacity, health, education, library, sporting, recreation	Strengthening the links between economic and social strategies	Improve community wellbeing through accelerated service delivery	Improved access to basic services Actions supportive to human settlement outcomes
Strategic priority 3: Comprehensive rural development strategy linked to land and agrarian reform and food security i.e. land reform policies, agricultural production, rural livelihoods and food security, service delivery, rural transport, revitalization of rural towns, support non-farm economic activities	Redressing the injustices of the past effectively	Plan for the future	Implement a differentiated approach to municipal financing, planning and support
Strategic Priority 4: Strengthen the skills and human resource base i.e. adequate basic services (water, sanitation, electricity to schools; access to facilities such as libraries, classrooms and laboratories.	Raising standards of education, a healthy population and effective social protection	Improve community wellbeing through accelerated service delivery House the nation and build integrated human settlement	Improve administrative capacity
Strategic Priority 5: Improve the health profile of all South Africans i.e. filling of critical vacant posts, improving the national emergency medical (ambulance) service model, implement Comprehensive Plan for the Treatment, Management and Care of HIV and AIDS	Raising standards of education, a healthy population and effective protection	Effective and efficient community involvement	Deepen democracy through a refined ward committee model
Strategic Priority 6: Intensify the fight against crime and corruption i.e. fight against crime and corruption in the public and private	Raising standards of education, a healthy population and effective social protection	Become financial viable	Single window of coordination

MTSF	NDP	EPMLM Strategic Objectives	Outcome 9
Strategic Priority 7:	Collaboration between	Develop partnerships	Single window of
	the private and public	Improve intergovernmental	coordination
Build cohesive, caring and sustainable communities i.e. development and	sector	function and coordination	
strengthening of community organizations such as school governing bodies,			
community policing forum, ward committees,			
Strategic Priority 8:	The active efforts and	Effective and efficient	Single window of
	participation of all South	community involvement	coordination
Pursuing African advancement and enhanced international co-operation	Africans in their own		
	Development		
Strategic Priority 9:	The active efforts and	Develop and retain skilled and	Implement a differentiated
	participation of all South	capacitated workforce To build	approach to municipal
Sustainable Resource	Africans in their own	effective and efficient	financing, planning and
Management and use	Development	organization	support
Strategic Priority 10:	Raising standards of	Develop and retain skilled and	Improve administrative
	education, a healthy	capacitated workforce	capacity
Building a developmental state including improvement of public services and	population and effective		
strengthening democratic institutions i.e. Improving the capacity and efficacy of	social protection		
the state, improving the delivery and quality of public services, entrenching a			
culture and practice of efficient, transparent, honest and compassionate public			
service and building partnership with society and strengthening democratic			
institutions			

During the strategizing process, further cognizance was taken of the national guidelines to guide local development. The localized strategic Guidelines are an important element of the strategies phase that determines how development should be undertaken taking into cognizance the relevant policy guidelines and legislation. The rationale behind the need to develop localized strategic guidelines to ensure that cross cutting dimensions such as the spatial development principles, local economic development strategies, environmental sustainability and poverty alleviation and gender equity aspects are adequately considered when strategies and projects are planned. The localized strategic guideline discussed hereunder, outline the way in which the municipality development strategies and projects consider the national guidelines into consideration the specific conditions in the municipality as indicated in the analysis phase.

CHAPTER 11 – MUNICIPAL STRATEGIES

SECTION A: INTRODUCTION

EXECUTIVE SUMMARY

The Ephraim Mogale Local Municipality held its Strategic Planning Lekgotla during the period between the 14th- 15th March 2019, to review the current 2018/19 IDP and align the proposed 2019/20 IDP taking cognisance of both the 2017/18 Annual Report and 2018/19 Midyear Performance Report as well as other influencing factors. The purpose of this process was to review and re-align the current developmental strategies to assist the institution in dealing with various service delivery challenges and other related factors. Based on the evaluation of all the relevant analysis input the Ephraim Mogale Local Municipality has developed the following developmental strategies contained within their respective programmes. This will ensure that all challenges raised and discussed at the Lekgotla have been taken cognizance of and prioritised and will be addressed through the appropriate allocation of resources.

According to Section 53 of the Constitution a municipality must structure and manage its administration and budgeting and planning processes to give priority to the basic needs of the community, and to promote the social and economic development of the community, and participate in National and Provincial development programmes¹.

The above implies that local government must comply with the National Development Plan (NDP) that defines the framework for detailed planning and action across all spheres of government. Strategic priority areas identified by National and Provincial governments will therefore guide the strategic priority areas identified by municipalities to build a developmental government that is:

- efficient, effective and responsive;
- to strengthen accountability and to strive for accountable and clean government;
- to accelerating service delivery and supporting the vulnerable and;
- to foster partnerships, social cohesion and community mobilisation

Municipalities in South Africa use *integrated development planning* as a method to plan future development in their areas and determine the best solutions to achieve sustainable long-term development. An Integrated Development Plan (IDP) is a strategic plan for an area that gives an overall framework for development. A municipal IDP provides a five year strategic programme of actions aimed at setting short, medium and long term strategic and budget priorities. The IDP therefore aligns the resources and the capacity of a municipality to its overall developmental aims and both informs and guides the municipal budget. An IDP is therefore a key instrument which municipalities use to provide vision, leadership and direction to all those involved in the development of a municipal area². The IDP enables municipalities to use scarce resources most effectively and efficiently to accelerate service delivery.

The 2017/22 Ephraim Mogale Local Municipalities IDP is a continuation of the drive towards the alleviation of poverty over the short-term and the elimination of endemic poverty over the medium-to long-term period. This IDP also focuses on the Presidential call around the alignment of the National Development Plan (NDP), Provincial Employment Growth and Development Plan (PEGDP) and the municipalities IDPs.

¹ South Africa. 1996. Constitution of the Republic of South Africa, Act no 108 of 1996. Pretoria: Government Printers. 2 Ibid.

At the core of the 2017/22 IDP is the challenge and commitment to

- Deepen local democracy,
- Enhance political and economic leadership,
- Accelerate service delivery,
- Build a developmental local government, and
- Ensure that the municipal planning and implementation are done in an integrated manner within all spheres of government.

The strategies of the municipality, which are linked to programmes and identified projects must therefore focus on and be aligned to these priorities.

In most organisations, strategic planning is conducted to define the strategy or direction of the organisation and thus make decisions on resource allocation to pursue the vision of that organisation. The Green Paper on National Strategic Planning (2009)³; the forerunner for the development of the NDP, states that strategic planning in government organisations is imperative to ensure growth and development, strengthening of institutions, nation building and the establishment of a developmental state. The main outcomes of [strategic] planning include a long-term vision, a five-year strategic framework and spatial perspectives that will ensure ongoing leadership in the management of major social dynamic and key drivers of social development.

To achieve the aim of strategic planning, it should encompass a set of concepts, procedures and tools designed to assist leaders and managers with achieving set goals and objectives through the application of strategies with clear plans of action that are measurable. Therefore, this strategic plan sets out the main strategic objectives, desired outcomes, measurements and targets to be achieved, with clear strategies to achieve the vision of the municipality.

CONTEXT

The continued focus of the National Government is economic growth and socio-economic transformation through the provision of governance structures to optimise basic service delivery in all spheres of government. In terms of this focus, municipalities are mandated to give effect to the objects of local government as contained in section 152 of the Constitution, namely:

- Democratic and accountable governance;
- Sustainable services:

• Social and economic development;

- Safe and healthy environment; and
- Encourages community involvement.

Moreover, it is the National government's priority area, to ensure a better life for all by providing basic services to all communities, which amongst others includes creating sustainable jobs, poverty alleviation and relevant skills transfer through successful implementation of government programmes and lastly, by encouraging the transformation of community participation and involvement.

3 The Presidency, Republic of South Africa. 2009. *Green Paper: National Strategic Planning*. Available at: www.gov.za/documents/download.php?f=106567

It has been shown that where there has been State intervention in the economy through direct public investment in infrastructure, there has been economic growth and more job creation. Therefore, the Ephraim Mogale Local Municipality seeks to position itself to relate directly to the Millennium Development Goals, National Development Plan, National Outcomes, in particular the outputs from Outcome Nine, and the Provincial Employment Growth and Development Plan (PEGDP).

To this end, the Ephraim Mogale Local Municipality will continue to focus on, agriculture and tourism as its primary economic core pillars whilst actively pursuing other economic investment opportunities to optimise its socio-economic priorities aimed at improving the lives of all people of Ephraim Mogale by reducing the unemployment rate within the region.

The preparation and review of the IDP is a continuous process providing a framework for all development planning in the municipality. As such the IDP is not only annually assessed in terms of delivery and the prevailing conditions in the municipality, but enhanced each and every year. The following aspects informed the 2017/22 IDP review process:

- Updating baseline information to ensure sound decision-making in addressing service delivery gaps;
- Meeting the National targets in terms of service provision;
- Responding to key issues arising from the 2018 State of the Nation and Provincial addresses focusing on "job creation through massive infrastructure development".
- Aligning sector departments strategic plans to the municipalities service delivery programmes;
- Strengthening focused community and stakeholder participation in the IDP processes;
- Meeting targets in terms of the KPAs (Key Performance Areas) of the local government strategic agenda;
- Responding to the community priorities;
- Responding to issues raised during the municipalities internal assessment (SWOT);
- Reviewing the vision, mission, objectives, strategies, programmes and projects; and
- Alignment of IDP, Budget and PMS performance management system activities.

SECTION B: ANALYSIS

Dan Power (Internationally renowned Strategist) defines and interprets situational analysis as the state of the environment of a person or organisation. A situation analysis provides the context and knowledge for planning. It also describes an organisation's competitive position, operating and financial condition and general state of internal and external affairs.

Situation analysis is defined as a process that examines a situation, its elements, and their relations, and that is intended to provide and maintain a state of situation awareness for the decision maker. Situation analysis develops hypotheses about meaningful relations between entities and events, estimates the organisational structures and intentions of threat entities, assess vulnerabilities of both one's own force and of threat assets and the level of risk posed by specific threats.

SITUATIONAL ANALYSIS SUMMARY

Ephraim Mogale Local Municipality is located within the Sekhukhune District Municipality, in Limpopo Province. The name of the Municipality was changed from Greater Marble-Hall to Ephraim Mogale by an amendment of section 12 notice in Provincial Gazette No 1721 by General notice 10 of 2010 on the 28th January 2010 with new Logo and slogan Re Hlabolla Sechaba which means "We Develop Our People".

The Ephraim Mogale Local Municipality is a rural town with a populations of over 127,1684, incorporating 33,936 households according to the latest Household Survey 2016 which also reflected a youthful population although unemployment and poverty levels are significantly high. The Ephraim Mogale Local Municipality is the second smallest of the five local municipalities comprising the Sekhukhune District municipality, constituting 14.4% of the area with 1911.07 square kilometres and sub-divided into 16 wards. Land ownership is mostly traditional and the municipality is predominantly rural with about 56 settlements, most of which are villages.

The configuration of the municipal area and the existing spatial pattern together with contributory factors of land ownership are impediments to the successful implementation of a development strategy to achieve the four developmental outcomes proposed in the White Paper on Local Government. Restricted access to land by the Municipality due to inhibitive land cost (privately owned land) and statutory deterrents; state owned land under tribal custodianship, would exacerbate attempts by the Council to orchestrate and encourage the development of a beneficial spatial pattern within the municipal area

A large percentage of land area within the municipal area cannot be utilised for urban development due to the mountainous nature of the terrain. However, this has its advantages in respect of water catchment areas and tourism value. Spatial separations and disparities between towns and townships have caused inefficient provision of basic services and transport costs are very high. These factors hinder the creation of a core urban complex that is necessary for a healthy spatial pattern.

The municipality has high potential agricultural land that must be exploited. In line with the vision, agriculture will be of high-value factor for the municipality as well as tourism to promote economic and spatial development.

The increase of informal settlements areas and skewed settlement patterns are functionally inefficient and costly. It has the potential of neutralising development alternatives by restricting the availability of land and the challenges associated with relocation of communities once they have been established. Land ownership is a further challenge, privately owned land and state-owned land under tribal custodianship exacerbate attempts by the Council to develop a beneficial spatial pattern.

-

⁴ Based on General Household Survey 2016

The municipality is a major producer of citrus and table grapes and is also very active in the cultivation of cotton and vegetable produce. Cattle ownership among subsistence farmers is significant. Approximately 80% of the land in the Ephraim Mogale Local Municipality is used for agricultural purposes and large areas along the Olifants (Lepelle) river is unique agricultural land.

The agricultural economic sector is envisaged to be the main contributor in addressing the Millennium Development Goals, although the municipality believes that the majority of job opportunities can be created through the secondary agricultural economic sector of agro-processing, the creations of agricultural corporates and organic farming.

The topography of the area is especially scenically attractive and together with the Flag Boshielo Dam, provide significant secondary opportunities for tourism development along with the Schuinsdraai Nature Reserve. Numerous game and nature reserves, including game lodges are prevalent in the area which serves as another feature to promote increased tourism activity. The Ephraim Mogale Local Municipality is the tourism hub of the district and includes several tourist attractions as reflected, but not limited to:

- The Flag Boshielo Dam.
- Bush Fellows Game Reserve
- Matlala Aloe Park
- Crocodile Farm.
- Schiunsdraai Nature Reserve (Birding, Boating, fishing, braai facilities. Wildlife includes crocodile, kudu, impala, eland, and warthog. Accommodation is available at Kwarihoek Bush Camp

Mining activity includes dolomite and dimension stone and Ephraim Mogale town has a very large, but underutilized industrial park with the main tenants being McCains and Tiger Brand Foods vegetable processing facilities. Other smaller tenants comprise of various distributors and businesses that repair motor vehicles and other equipment. The local construction industry is currently very small, but is reflecting positive trends of growing rapidly. Wholesale and retail trade development has always been overshadowed by facilities that are available in the adjacent Groblersdal. A large network of informal traders operates throughout the municipal area

As a result of the spatial challenges, huge backlogs exist in service infrastructure in underdeveloped areas that require municipal expenditure far in excess of the revenue currently available. It is therefore necessary that strategies be developed and implemented to counter negative and encourage positive outcomes to ensure that the municipality will be able to deliver on its mandate and achieve its vision.

SWOT ANALYSIS AND CRITICAL SUCCESS FACTORS

SWOT analysis is one of the most used forms of business analysis. A SWOT examines and assesses the impacts of internal strengths and weaknesses, and external opportunities and threats. During the Strategic Planning Lekgotla held on $14^{th} - 15^{th}$ March 2019, to review the current 2018/19 IDP a SWOT analysis was conducted.

SWOT is an acronym that refers to Strengths, Weaknesses, Opportunities and Threats. Each of these elements is described:

Strengths: Strengths are those factors that make an organisation more competitive than its marketplace peers. Strengths are attributes that the organisation has as a distinctive advantage or what resources it has that can be leveraged to its benefit. Strengths are, in effect, resources, capabilities and core competencies that the organisation holds that can be used effectively to achieve its strategic objectives.

125

Weaknesses: A weakness is a limitation, liability, or shortcoming within the organisation that will keep it from achieving its objectives; it is what an organisation does poorly or where it has inferior capabilities or resources as compared to other organisations.

Opportunities: Opportunities include any favourable current prospective situation in the organisation's environment, such as a trend, market, change or overlooked need that supports the demand for a product or service and permits the organisation to enhance its competitive position.

Threats: A threat includes any unfavourable situation, trend or impending change in an organisation's environment that is currently or potentially damaging or threatening to its ability to compete. It may be a barrier, constraint, or anything that might inflict problems, damages, harm or injury to the organisation.

Table 1 below outlines the elements of the recent SWOT analysis conducted at the recent Strategic Planning Lekgotla of the municipality.

Table 1: SWOT Analysis

2.1 Strengths

Ref	Strengths 18/19	Status	Comments
1	IDP Document		The Municipality has developed a five year plan which is above by council. Our IDP is aligned to the NDP and LDP
2	Financial Viability	Ongoing	Municipality has sound cash flow management Capacity to bill and issue statements to client timely Ability to pay salaries and creditors within 30 days timeframe Increase in grants allocation and non-withdrawal of Grants
3	Sound financial management	Ongoing	The institution is considered to have stable and sound management practices in place supported Unqualified Audit Opinion. (AG raised issued went down from 40 to 29. The AG action plan in place to address findings)
4	96,9% of households have access to electricity	Ongoing	This applies to areas within the municipal licence jurisdiction areas only Eskom has connected all villages to the grid
5	Effective ICT Infrastructure		ICT with respect to hardware infrastructure is considered sound, but interventions at staff level are required with respect to training and replacement of laptops etc.
6	Back-to-Basics reports		The monthly reports are being generated and submitted to COGHSTA and serve as an early warning to challenges being experienced by the municipality
7	Participation in IGR		Considered sound an used as a means of interacting with other municipalities and sector departments to share information and learn about best practices
8	Sound institutional arrangement	Ongoing	Stability has been achieved through positive interface and constructive dialogue and review of organisational structure
9	Improved Audit Opinion	New	The municipality has currently obtained Unqualified audit opinion with only 29 AG raised issues. (Audit action plan has been developed)
10	Project Management	New	All projects are now cash backed and tenders advertised no later than April of the preceding financial year to ensure projects effectively managed for completion as per the Capital project implementation plan

2.2 Weaknesses

Ref	Weaknesses 18/19	Status	Comments
1	Non-adherence to organisational plans (i.e. Procurement, recruitment plan, corporate calendar)	Ongoing	Basically non-adherence to our control tools, e.g. policies, procurement and recruitment plans etc. Low Municipal grading Develop Institutional Calendar to assist adherence to schedule of meetings and other activities Non adherence the schedule of meetings Procurement plans to be more detailed including time frames for the procurement processes
2	Poor tracking and implementation of resolutions (i.e. Council resolutions, Lekgotla etc.)	Ongoing	Resolutions need to take cognisance of the financial plan and should be aligned to the budget plan to ensure that all resolutions are supported with appropriate funding Breakdown Council resolutions per departments in terms of short, medium, long term and ongoing and Portfolio Committee Chairperson to maintain register All resolutions i.e Lekgotla, Council to serve in the Management meetings
3	Lack of procedure manuals & updated policies	Ongoing	Performance Management Framework currently being developed and policies were reviewed at the Lekgotla held in February 2018 Procedure Manual to be developed; to be used in the Performance Management Framework
4	Lack of socio-economic development	Ongoing	Current LED Strategy needs to be reviewed to address the socio-economic imbalance e.g. is our local businesses contributing to address the social needs of our communities Social labour and tourism plans to be incorporated in revised strategy The Municipality to develop a database of SMME for Contractor Development
5	Limited revenue generation (need a strategy)	Ongoing	Limited implementation of the Revenue Enhancement Strategy which is outdated and needs to be updated in 2018/19 Establish the Revenue Enhancement committee to monitor the implementation of the strategy Lack of law enforcement e.g. land evasion, no vehicle pound, no traffic control and these issues can be incorporated in the updated strategy Large outstanding debtor book Poor Collection of traffic fines No appointed debt collectors
6	Putting strategies that goes beyond our legislative mandate	Ongoing	Over committing ourselves on services needs that we have no control over (priority, but not our core functions which results in "wish lists"
7	Ineffective Communication unit	Ongoing	Communication Strategy in place but poor implementation as no proper induction and awareness events held before implementation Underutilisation of media, non- visibility of municipality on media. Need to revamp the public relations and branding (hire communication specialist)

Ref	Weaknesses 18/19	Status	Comments
8	Elements of poor work ethics	Ongoing	This issue still prevails in certain divisions of the municipality and needs to be monitored to evaluate underlying reasons and implement appropriate intervention measures
9	Aging infrastructure	Ongoing	Although it was considered that the municipality was incurring high levels of expenditure with respect to maintenance rather than replacement, the current maintenance spend is around 3%, well below National Treasury guidelines of 8%
10	Poor administrative support for the ward committees	Ongoing	Non-response to monthly Ward Committee reports, poor coordination and absence of working tools
11	Formal communication (We don't write)	Ongoing	Personal Development Plans to be developed for Cllrs Capacitation and training e.g. public speaking, and writing skills
12	Lack of HIV policy (Wellness)	Ongoing	Remains a challenge due to poor functioning of LAC Non alignment of policy to National Youth strategy
13	Lack of Customer Care resources	Ongoing	It is planned to establish a Customer Care desk linked with reception
14	Records and knowledge management	Ongoing	 Building has limited fire proofing and only certain areas have adequate facilities Need to consider designating a specific protected area for the storage of all municipal records
15	Insufficient office space	Ongoing	Consider converting garages into office space (2017/18 resolution) or alternatively renting portable office accommodation in the short term
16	Non-alignment to national Youth strategy	New	Need to develop a Youth strategy that is aligned to the National Youth Development Agencies Plan 2015 – 2020
17	Lack of cemetery planning	New	Raised at previous 16/17 Lekgotla 1. Additional cemeteries required (growing population), but land an issue in both LM & tribal land and also cater for pauper funerals 2. Need external consultant to conduct study in 2018/19 3. Council requested to assist in resolving outstanding resolution due to complexity of factors 4. Can a crematorium or Omunye phezu komunye be alternatives to be considered taking cognisance of the diverse cultural attitudes 5. Various cemeteries need fencing as currently vandalised, consider more sustainable means such as palisade or other cost effective solution
18	Land audit	New	Need to conduct an audit to identify suitable available land and determine tenure of ownership as land can be common property, Tribal or State owned
19	Performance Management System	New	Need to secure total management buy-in through training and continuous mentorship in 2018/19
20	Municipal Policies	New	Previously considered a strength, but although policies have been developed, they are not fully implemented
21	Ineffective ICT at departmental level	New	Previously considered a strength, but during various deliberations at the workshop it was obvious that intervention were required at staff level with respect to personal equipment and training

Ref	Weaknesses 18/19	Status	Comments	
22	Insufficient electrical capacity in the municipal area	New	Previously considered a strength, but the municipality has been informed by Eskom that the scope of their licence will not be increased in the interim	
23	Functional Committees	New	Previously considered a strength, but at District level the failure of established Forums to meet on a regular basis is considered an issue	
24	High mast lights (MIG)	New	Previously considered a threat, but funding is provided each year to address backlog and project is ongoing	
25	None enforcement of by-laws	Ongoing	Capacitate internal staff to improve enforcement of by-laws	
26	Strike by employees	Ongoing	Cultivate healthy relations amongst parties within the institution Continuous capacitation of employees on labour relations matters Development of strike management plan and dispute resolution mechanism	
27	Misaligned Organogram and functions	Ongoing	Engage in Organisational Analysis to determine the adequacy. (Workstudy) Re-alignment of functions to correct department to improve accountability Consider opening a window for placement of staff	
28	Lack of Communication Policy	Ongoing	Develop communication policy to mitigate the degrading of municipal image	
29	None adherence to Batho Pele Principles	Ongoing	Engage in Batho Pele Advocacy for both Officials and Councillors	
30	Non submission of received documents to Records	Ongoing	Enforce submission of documents to Records for management and storage Resuscitate the use of electronic record management system Engage in records management advocacy for both Officials and Councillors Update and circulate record management procedure manual	
31	Slow SCM Processes	Ongoing	Development and timeous submission of procurement plans to SCM by End User Department Development of procedure manual on handling SCM matters Encourage evaluation and adjudication of bids within fairly reasonable time Development and adherence to set timeframes in the operational plan to avoid none spending or aborting projects emanating from none sitting of SCM committee	
32	ICT Management	Ongoing		
33	Insufficient electrical capacity for growth in the municipal licence area	New	The Municipality have applied for the capacity increase and waiting for the quotation	
34	Lack of IGR Forums	New	The District failure to established Forums to meet on a regular basis is considered an issue i.e. Water forums; Roads Forums etc.	
35	High mast lights	New	Lack of funding ;MIG programmes is full until we exhaust all the registered backlogs	

Ref	Weaknesses 18/19	Status	Comments
36	Misallocation of resources and	New	Lowbed truck to be attached to Infrastructure
	functions		Mechanical workshop to be attached to Electrical workshop
	Security Challenge	New	CCTV cameras to be installed around all Municipal buildings including traffic department and Workshop. The Control centre to be place in the ICT office Security guards to be deployed to all Municipal buildings.
			Proper security fence or Wall to be constructed around the Admin building. Benchmarking with other Municipalities were the function of Security is allocated.

2.3 Opportunities

Ref	Opportunities 18/19	Status	Comments	
1	Fertile Agricultural Land	Ongoing	Need to exploit this opportunity as our municipality is an agricultural hub linked as stated in the Vision and has significant prospects of job creation to alleviate unemployment	
2	Job Creation and skills transfer through development of N11 & R573 (Moloto Corridor Project)	Ongoing	Needs to be leveraged as a means of job creation and skills transfer through sub-contracting SMMEs	
3	Minerals	Ongoing	Job opportunities and skills development through the expansion of the Mining Sector Use of Social and Labour Plan (SLP) to advance community development projects	
4	Flag Boshielo Dam	Ongoing	Develop a Business Plan to secure appropriate funding to expand Tourism with respect to fly fishing and estate development	
5	Tompi Seleka College of Agriculture	Ongoing	Viable opportunities to realise our Vision through the creation of training for qualifying students and skill transfer through short programmes for local communities	
6	Foster Good Relations with Traditional Authorities	Ongoing	Promotion of good communication with traditional authorities	
7	Corporate Social Investment (Stakeholders)	Ongoing	Engage with commercial business entities on a formal basis through hosting of an LED Indaba	
8	Tourists attraction	Ongoing	Create an environment where tourists will be attracted to the Town and surrounding environment and generate another revenue source	
9	Strategic Located Land		Negotiate with the relevant owners for release and/or donation of land	
10	Attract potential investors		Implementation of development policies	

2.4 Threats

Ref	Threats 18/19	Status	Comments
1	Unplanned Settlements/Land	Ongoing	SPLUMA implementation will assist in eradicating this problem Enforce full implementation of municipal by-laws as a legal option Consider benchmarking with other municipalities with similar challenges Proactive planning for development of new settlements
2	Municipal Grading	Ongoing	Negative effects in attracting and retaining skilled personnel in to the institution Intensify municipal marketing, branding and lobbying to leverage any opportunity
3	Litigation	Ongoing	Numerous cases brought against the municipality which are both costly to defend and time consuming in internal resource capacity
4	Land Tenure Rights (transferring of settlements to Council)	Ongoing	Consider upgrading land tenure rights in areas like Elandskraal, Regae and Leeuwfontein
5	Community Unrests	Ongoing	Need to improve stakeholder relations through effective feedback to communities and functional Ward Committee structures Proactive planning for development of new settlements
6	Migration	Ongoing	Mayor to run a marketing campaign that seeks to promote the municipality and create job opportunities to cater for the increase in population
7	Water Shortage	Ongoing	Identification of alternative water resources such as boreholes and awareness campaign to use water effectively Engage relevant stakeholders to return the water services back to the Municipality
8	Environmental Degradation by Mines (Air, Land & Water)	Ongoing	Engage the local mines on the effect of their operations Develop related by-laws Enforce the regulations as contained in the National Environmental Management Act and the Mining Act
9	Increase in HIV/AIDS	Ongoing	Resuscitate the Local Aids Council activities through which advocacy will be driven
10	Access to social grants and services	Ongoing	This was not responded to by the Commission
11	Absence Disaster Management (Climate Change)	Ongoing	Develop disaster management strategy that will provide guidance in times of needs
12	Liquor Trading By-Laws	Ongoing	Develop a related by-law in line with existing laws
13	Vandalism of State Properties	Ongoing	This was not responded to by the Commission
14	Increase in Traffic volumes/ Road fatalities with expansion of N11 & R573	Ongoing	Develop traffic management plans Develop road transport
15	Non- payment of rates and taxes	New	Proper data collection and continuous updating Develop a revenue collection model for the Municipality

Ref	Threats 18/19	Status	Comments	
16	Social ills	New	Various community issues were identified with regards to health hazards, substance abuse and crime, high school drop- out rate and unregulated prostitution which required aggressive awareness campaign to be implemented. Develop Youth Development Strategy. Engage various relevant stakeholders and develop a joint plan for awareness campaigns.	
17	Political opportunism	New	Adherence to code of conduct, Disciplinary code and procedures and legislative prescripts Capacitate Councillors on issues of good governance and management of confidentiality matters Discourage a practice of "Poloficialism" amongst employees and/or politicizing or using employees for political gain	
18	Unemployment	New	Develop skills database for marginalised individuals within the municipality	
19	Economic challenges	New	municipality Continuous workshop for SMME's on SCM regulations and processes to capacitate and empower them Implementation of LED strategy Engagement with Higher Education institutions on ski development increase employability Facilitate partnership with local commercial farmers with a vie of transferring skills to local emerging farmers Provision of adequate staff complement in the LED division to enable coordination of programs related to training unemploye individuals	

The SWOT analysis was evaluated to determine the contributory factors referred to as pains and enablers which either distract or support the attainment of the vision and these were established by posing the following questions:

- What is preventing us from achieving
- What do we have in our favour to achieve?

Table 2 below reflects the main pain and enabler factors that were extracted from the SWOT analysis and subsequent discussions and used as the basis for the development of appropriate strategic goals that will enable the attainment of our vision.

Table 2: Pains and Enablers

Pains	Enablers
Poverty Stricken Communities	Strategic Geographical Location
High rate of unemployment	Diversified Economy
Poor Revenue Generation/Enhancement	Revenue Sources

Pains	Enablers
Ageing infrastructure	Utilisation of asset base
Segregated Human Settlements	Availability of Suitable land
Compromised Inter-Governmental Relations	Developmental Partnerships
Ineffective Governance (Systems and Processes)	Effective and Efficient Organisation
Stable Human Resources Capacity	Capable and competent workforce

These pains and enablers will be used subsequently as the basis to build and develop our strategy map and subsequent strategic goals in Section C.

COUNCIL RESOLUTIONS

A presentation was made at the commencement of the workshop with regards to the status of progress achieved with respect to implementation of interventions to address the resolutions emanating from the previous Lekgotla held in January 2017 and subsequently in March 2019, reference Table 3. During the feedback session additional input and other matters were raised and can be referenced in the second table, reference Table 3.

Table 3: Strategic Lekgotla 2018 Council Resolution Status Review

No	Item	Discussion	Resolution	Progress	Responsibility
1.	Lack of communication with communities	1.Municipal communication with communities is very minimal 2. Awareness campaigns be conducted to educate communities on website communication	1. Hence the majority of community members have access to smartphones there is a need for the Municipality to ensure that the website is accessible and user friendly	Communication Strategy Public Participation programme in place Care and a provided in the process of the Adjusted budget for the provision of Wifit to all Wards Consider use of alternative common ethnic language	ICT
2.	Proof of residence	1. Community members are struggling to get proof of residence, as most villages are far from town 2. Concern that councillors from other municipalities are issuing them why not with us		1. Municipal issued proof of residence and business address are available at all three Satellite offices, and at the main office. The FIC Act does not limit proof of residence and business address to those issued by the municipality 2. Need to obtain legal opinion with respect to who/what is legally permissible as Banks accept Tribal Authority, but not the municipality	Corporate services
3.	Maintenance of school grounds		Schools to be advised to use the service of private service providers using their norms and standards because as many schools request the service it will hamper service delivery as the municipal plant is insufficient		Infrastructure

No	Item	Discussion	Resolution	Progress	Responsibility
4.	Bermuda roads	The municipality	An integrated road network to be developed to deal with Bermuda roads as a priority matter	1. The progress is ongoing and the municipality need to reprioritise roads projects particularly those that were implemented in the previous years and were never completed and there are no plans to complete them 2. The municipality needs to remove projects from MIG MIS System that are or will not make impact in the communities to make way for a new priorities that should be planned to create a road in line with the priorities as set out in the approved Roads Master plan 3. Coordinate submission of Provincial capital budget of municipal Provincial roads that need resources / budget 4. These roads are a Provincial groups are	infrastructure
				engaging direct and excluding the internal structures of the municipality	
5.	Low spending capacity (Capital projects)			expenditure has improved as it stand, we	BTO infrastructure
				2. There is still room for improvement with regards to planning and implementation such as advertising projects well in advance	
				3. All projects are now cash backed and tenders advertised no later than April of	

No	Item	Discussion	Resolution	Progress	Responsibility
				the preceding financial year to ensure projects effectively managed for completion as per the Capital project implementation plan	
6.	Filling of critical positions		services	Positions budgeted for 19/20 include Protocol Manager / senior officer Asset management Internal audit Drivers MPAC clerk Researchers	HR
7.	Lack of appropriate office space	Lack of a conducive working environment hampers effective execution of daily duties		1. The 2019/20 Building Maintenance budget will cater for the activity in the next financial year as the 2018/19 budget available cannot cater for the project 2. Municipalities are required to send detailed information to National Treasury if they are contemplating building new main office buildings (refer to MFMA Circular 51).	Town planning
8.	Non profiling of municipal achievements	Achievements of the municipality not communicated to community members hence the perception	Completed projects be profiled and be communicated on the website, Facebook, municipal newsletter and during Imbizos	Communication strategy to be adopted (refer item1 contradiction)	Communication

No	Item	Discussion	Resolution	Progress	Responsibility
		that the municipality is doing nothing			
9.	Interaction of administration and councillors	There is no such interaction departmentally	Continuous engagement of politicians departmentally is a necessity to keep politicians appraised of the departmental activities	positive interface and constructive	Council support
10.	Debtors (Revenue collection)	Per the debtors age analysis it is evident that the municipality is owed a lot of money for a long period	Check on progress of the appointed service provider and an update be provided	1.Municipality appointed debt collector to assist in reducing the debtors' book 2. Service provider paid on a commission basis on debt recovered based on debtors less than 120 days 3. Debtors over 120 days are handed over to Debt Collection Agencies 3.Revenue Enhancement Strategy to be developed for 2019/20 financial year to reduce debtors book	
11.	Salary disparity	Salary not attracting skilled applicants		Councillors have no control to assist in resolving this matter	HR
12.	Municipal grading	The lower grading hinders attraction of skilled people and also demoralise councillors to execute their duties effectively	COGHHSTA to assist the municipality with the upgrading of the current municipal grading	Ongoing	MM
13.	Revenue generation	Inaccurate valuation roll results in non-payment of property rates by residents	Review of the current valuation roll to deal with the discrepancies identified	1. The general valuation was reviewed and additional properties were included in the Valuation roll which increased the revenue	ВТО

No	Item	Discussion	Resolution	Progress	Responsibility
				2. Amended Revenue Enhancement strategy to be developed and implemented in 2019/20	
14.	Lease agreements	Some of them are very old and lifetime and not beneficial to the municipality	Review all ancient lease agreements to benefit the municipality	2. The agreement are currently under review by the municipal legal department 3. NT Circular 89 Dec 2017 states – "internal control systems must have the capability to compare the valuation roll data to that of the billing system; the list of exceptions derived from this reconciliation provides an indication of where the municipality may be compromising its revenue generation in respect of property rates" 4. NT Circular 89 Dec 2017 states – "more effort is required to maximise revenue derived from property rates"	Legal Services
15.	Community halls	Not generating any revenue	To be revamped and have a rate for hiring	1. Maintenance on municipal buildings is the competency of Planning Dept. and rental tariffs has always been determined and passed with the annual budget 2. Council resolution passed at R2 000/day 3. Need to establish acceptable level of standard inclusive of Stadia and extensive refurbishment required	Corporate Services

No	Item	Discussion	Resolution	Progress	Responsibility
				4. Difficulty arises as land tenure rests with the community, but facility hiring is a potential source of revenue	
16.	Rezoning	Municipal rezoning very bad and the dirtiness of the town can't attract investors		Law has been gazetted. Notice ended 31	Town Planning and Community Services
17.	Waste	There is a lot of waste from the surrounding farms which is not utilized	revenue generation as a means of alternative generation of electricity	It is a complex situation as we are still without income from other areas. The Integrated Waste Plan which is still to be finalised will have to make proposals in this regard.	Community services
18.	Performance management			Need to secure total management buy-in through training and continuous mentorship in 2019/20	PMS
19.	Cemeteries	Most cemeteries are full to their capacity and a promise to dig graves at a cost not kept	Feasibility study to be undertaken for	A TLB to dig graves was budgeted for, but the funding was reallocated to other projects Additional cemeteries required (growing population), but land an issue	Community services

No	Item	Discussion	Resolution	Progress	Responsibility
				in both LM & tribal land and also cater for pauper funerals	
				3. Need external consultant to conduct study in 2019/20	
				4. Council requested to assist in resolving outstanding resolution due to complexity of factors	
				5. Can a crematorium be considered considering diverse culture attitudes	
				6. Various cemeteries need fencing as currently vandalised, consider more sustainable means such as palisade or other cost effective solution	
20.	By-laws	None	None	None	HR
21		villages	every where	Additional waste containers is in the process of being delivered. Containers were placed at new extension Leeufontein ,Ragae, Mokganyaka taxi rank , Manapyane ,and Mokganyka clinic Some villages willing to pay a flat rate, possible revenue source This project is ongoing	Community Services
22.	Diturupa – (A celebration of life) is a Setswana word borrowed from the European word "troupes".	Planning of the event	The event has a potential to generate a lot of revenue thus proper planning is of key importance	1.Engagements ongoing to procure land and source funding	

No	Item	Discussion	Resolution	Progress	Responsibility
				2.Scheduled to host event 2019/20	
23.		and the number of beneficiaries is not reflecting	To ensure that more qualifying beneficiaries are registered Launch an indigent registration drive From ward to ward	Number of registered Indigents to be confirmed as figures of 1500 and 1900 being quoted Signature are not the responsible department for this project, proposal to assign to Corporate Services accepted	Corporate Services
24	Relocation of hawkers		1.Hawkers to be relocated to better and safer places 2.By-laws to regulate them to be developed	It is planned to relocate hawkers along the R573	

Table 4: Other Matters Raised

No	Item	Discussion	Solution	Responsibility
1		Need to address the issue of salary levels between Administration and Councillors, currently standing at (3) & (2) respectively	Address grading disparity between Councillors and Administrative staff	MM
2			Explore the availability of other funding sources such as the Rural Roads Asset Management Systems Grant or the Public Transport Infrastructure Grant	MM
3	*	Need to cater for projects inclusive of the environment and disaster management		Community Services

No	Item	Discussion	Solution	Responsibility
4	Staff competency levels	Need to reassign employees who are not competent in the current positions after due process has been followed	Conduct an employee satisfaction survey to determine underlying reasons for poor work ethics Conduct skills needs audits and align it to the WSP	Corporate Services
5	Dress code	Employees need to be educated in the correct attire to wear especially when representing the municipality	Conduct awareness campaign with respect to accepted dress code	Corporate Services
6	Supply Chain Management (SCM)	Staff need training on best practice and legislative and internal process compliance	Develop SCM Standard Operating Procedure Manual	ВТО
7	Cost curtailment	2. NT Circular 89 Dec 2017 states – "There is a need for municipalities to focus on collecting revenues owed to them, and eliminate wasteful and non-core spending" 3. NT Circular 89 Dec 2017 states – "controlling unnecessary spending on nice-to-have items and non-essential activities as was highlighted in MFMA Circular."	1.Consider utilising electronic transmission of documents and USB and reduce the number of hard copies 2.Implement training on "Go Green" 3. Consider renting of municipal houses to increase revenue source, existing tenants requested to pay or be evicted 4. Enforce guidelines as per MFMA Circulars 70, 82 and 89	All Directorates
8	Illegal occupation of land	Public Works Department not resolving issue	Curb random land invasions by enforcement of By-laws	PED

No	Item	Discussion	Solution	Responsibility
			2. Formulate a plan to address including unpopular forced evictions of squatters if permissible	
			2. Issue with tenure of ownership as land can be common property, Tribal or State owned	
			3.LM can take decisive action such as employing Red Ants to effect forced evictions	
		Presented by the Municipal Manager and raised as a challenge in her review of the Draft 2016/17 Annual Report highlights	1. Co-ordinate with the WSA the implementation of projects from the Water and Sanitation Master Plan	Infrastructure
	installations		2. Extension and maintenance of public lighting network	
			3. Coordinate submission of capital projects (Roads) for submissions to Province	
10	Restructuring programme	Implementation impacted as there was no employee job descriptions or employment contracts in place	Job evaluation currently in progress, but resilience to implementation experienced with Unions	Corporate Services
11	Indigent registration process	Councillors raised concern that although they have been active in enrolling qualifying persons there appears no change in numbers registered	Conduct survey and re-validate the indigent register annually	Corporate Services
12	SPLUMA	1.Plans to address past spatial and regulatory imbalances and standardise land use management	Implement SPLUMA and associated Regulations	PED
		2.Awareness campaigns conducted specifically with Tribal Authorities	2. Foster sound working relationships with Tribal Authorities	
		3.Lack of internal capacity to fully implement		

No	Item	Discussion	Solution	Responsibility
		4.Applictions are being reviewed even involving the District		
13	Use of Consultants	The need to minimise the use of Consultants was raised, but certain departments have limited resources and the necessary competence levels NT Circular 74 states – make use of consultants and other service providers in the course of daily operations	Current Consultant service providers to be carefully monitored to ensure adequate transfer of skills and knowledge	All Directorates
14	GOGHSTA IDP Assessment	1.Ephraim Mogale has scored 138 out of 155 and was rated High for the 2017/18 financial year 2.There was a general impression of disappointment that Sector department such as GOGHSTA provide insufficient feedback and assistance	Re-evaluate IGR and District Forum functionality	Office of the MM
15	Implementation of Council resolutions	Need to improve the timeframe of resolving and implementing intervention strategies	A plan of action to be developed and monitored and submitted to Council on a quarterly basis	Corporate Services
16	Satellite Offices	Complaints received that offices not always manned	Need to implement phase 2 and obtain adequate funding	PED
17	Geographical name changes	1. Progress slow in implementing street names and AG queries allocation of costs for items not reflected on the Asset register	Complete street name change project	PED
18	Operation Karnes	Applies to all Wards, which is not reflected in Council resolution		
19	2018/19 Community Needs	1. IDP manager to review list and sub-divide into sector responsibility		PED

No	Item	Discussion	Solution	Responsibility
		2. IDP manager to resubmit to Councillors and request that they review and rates submissions on the basis of a scale of 1-10, I representing the least priority		
20	Sector Departments	Although they are made aware of our priorities they only send junior officials to discuss		Corporate Services and Office of the MM
21	Circular 89 18/19 MTREF Guidelines	Reprioritisations within the regional bulk infrastructure grant, water services infrastructure grant and municipal infrastructure grant will be made to fund the Bucket Eradication Programme	In conjunction with the District address the high backlog in the provision of basic levels of sanitation through installation of VIP toilets (refer proposals cited in Circular 89, Dec 2017 with respect to reprioritization of grant funding to fund the Bucket Eradication Programme)	Infrastructure
22	Circular 89 18/19 MTREF Guidelines	Version 6.2 of the mSCOA chart to be used for the 2019/20 MTREF	Included in 2019/20 short term strategies	ВТО
23	Service Level Standards	NT Circular 89 Dec 2017 states – "Municipalities are advised to update the service level standards to align to the new IDPs that were compiled after the 2016 Local Government Elections"	Update Service Level Standards and submit to Council for approval as per Circular 89 guidelines	Infrastructure

SECTION C: MUNICIPAL STRATEGIC INTENT

INTRODUCTION

Strategic intent refers to the purpose that the organisation strives for. These may be expressed in terms of a hierarchy of strategic intent or the framework within which an organisation operates, adopts a predetermined direction and attempts to achieve its strategic goals. The hierarchy of strategic intent covers the vision, mission, value system, strategic goals, objectives, outcomes and targets.

The organisation's strategic intent is most important and focuses on the organisation's plans and objectives in its day-to-day business. It is of critical importance to realise that even if the values and strategies are well designed and enunciated, the success would depend upon their implementation by individuals in the organisation, therefore this is a pivotal factor. The strategic intent compels an organisation to reconceptualise its current business practices and articulates how the future would be worth being in the future. In essence the vision and mission statements look into the future more rigorously.

VISION

Vision and mission statements are the starting points for strategy development. As a rule, vision and mission are determined early on in the strategic planning process. There is an on-going debate about which begets which;

- Does mission stem from vision?
- Does vision evolve from mission?
- Is it an iterative process?

In fact, vision is that igniting spark that can inspire and energise people to do better. The focus of a vision is to reach out hungrily for the future and drag it into the present. To quote Tom Peters, "Developing a vision and living it vigorously are essential elements of leadership". The latest trend in many organisations is to apply the "VIP" approach i.e. "Vision Integrated Performance."

Articulating a vision is the soul-searching activity, where an organisation tries to answer the critical questions like `why are we here' and 'where are we today'? This analysis of the present is essential, because it provides the true picture of today from where we begin the journey towards the future. The vision is a compelling but not controlling force that shows us where we want to be.

The vision, mission and values of the municipality were reviewed and debated during last years' Lekgotla and the following statement reflects the vision adopted by Council:

"Agricultural Hub of Choice"

The political and administrative delegates attending the current Lekgotla concurred that the vision statement crafted the previous year will articulate the future destination of the Ephraim Mogale Local municipality for the next 20 years and beyond.

MISSION

As in the case of the vision statement the political and administrative delegates agreed that the existing mission statement crafted last year would remain without amendment.

"To involve the community in the economic, environment and social development for sustainable service delivery"

Subsection 2 of section 152 of the Constitution is prescriptive in what the municipality must strive to achieve, within its financial and administrative capacity, to achieve the objectives set out in subsection (1). The mission statement outlined above fully conforms to section 152 of the constitution as it guides the municipality towards ensuring that the mission statement adheres to the intent of the constitution for local government organisations.

VALUES

It is commonly known that incorrect assumptions about an organisational value system can lead to misunderstandings at best and result in failed projects and lack of provision of basic services at worst. Hence, a value system is a fundamental belief that is inculcated and practiced in the organisation. In fact, the organisational culture is often dependent on its value systems and It must be remembered that unless these values are internalised by one and all in the organisation, they derive into the so called "nice to have kind of thing" or beautiful wall hangings.

The key fact about culture is manifested in the organisations value system and can be determined by answering the following questions:

- What is important to our organisation?
- How are decisions made?
- Who is in charge?
- How do I relate to other employees and groups within our organisation?
- What behaviour is rewarded and recognised?
- What is compensation based upon?

These are fundamental questions, which if answered honestly will define the culture of the organisation.

As in the case of the vision and mission statements the opportunity was taken last year to review the existing value system of Ephraim Mogale Local Municipality and it was agreed by all delegates to amend the current values from seven (7) to six (6), which are reflected in the table 5 as follows

Table 5: Ephraim Mogale LM Values

Value	Description		
Communication	Everybody is empowered within the whole community		
Transparency	Invite and encourage public sharing and democratic participation in council's activities.		
Commitment	Focus and concentrate on council's core activities in a consistent manner.		
Transparency	Conduct council's business in a fair, responsible, flexible, equitable and honest manner.		
Accountability	Report regularly to all stakeholders regarding council's actual performance.		

Value	Description	
Teamwork	In all aspects of conducting ourselves and our mandate, we will focus	
	on service excellence.	

STRATEGY

Providing strategic direction entails aligning the vision of the municipality and encapsulating the intent thereof into the IDP in order to ensure that the municipality serves the needs of the community with effective, efficient and economical service delivery. This process involves conducting an in-depth analysis to identify the changes that have occurred and their impact on the strategic focus of the current IDP.

Ephraim Mogale Local Municipality held a Strategic Planning Lekgotla on the 06th-08th February 2018 involving the Mayoral Committee, Council, senior management and relevant Sector departments. The purpose of the strategic planning workshop was to develop a revised IDP based on the review of strategic goals, objectives, strategies, status quo analysis and current community needs. The review and development of the strategic goals was effected by way of crafting a Strategy Map which creates a picture of the strategic intent of the municipality. It depicts the strategic goals in support of the strategy in terms of different perspectives and their respective inter dependency based upon the Balanced Scorecard methodology as developed by Kaplan and Norton, namely;

- Learning and growth perspective,
- Institutional perspective,
- Financial and
- Customer perspectives

The Balanced Scorecard model has proved to be the most popular performance and strategic management tool used by both public and private organisations nationally and internationally. The benefits of implementing the model include the provision of strategic focus and direction to the organisation; improves governance and accountability; promotes alignment and transparency and improves management effectiveness

Based on the outcomes from the SWOT analysis; refer Section 2, pains and enablers were identified which served to assist the development of the strategic goals that are reflected in table 6.

Table 6: Strategic Goal Development

Pains	Enablers	Proposed goals	
Poverty Stricken Communities	Strategic Geographical Location	Empowered Communities	
High rate of unemployment	Diversified Economy	Inclusive Economy	
Poor Revenue	Revenue Sources	Financial Viability	
Generation/Enhancement			
Ageing infrastructure	Utilisation of asset base	Accelerated Service Delivery	
Segregated Human Settlements	Integrated Planning	Plan for the future	
Compromised Inter-Governmental Relations	Developmental Partnerships	Accelerated Service Delivery	

Ineffective Governance (Systems and Processes	Effective Organisation	and	Efficient	Sound Governance Practices
Stable Human Resources Capacity	Capable and co	ompetent	workforce	Skilled and Retained Workforce

The outcome of the workshop yielded clear and tangible strategic goals based on the critical success factors of the municipality, inclusive of strategic objectives, strategies and indicators to measure the intended results to be achieved and these were adopted by the delegates attending the Strategic Lekgotla. The Strategy map of Ephraim Mogale Local Municipality is articulated in the diagram below.

Customer **Empowered** Satisfaction **Communities Financial Finance Inclusive** Viability Growing **Economy** Sound **Accelerated** Institutional Plan for the Governance **Service Delivery Processess** Future **Practices** Learning and Skilled and Growth Retained

Figure 1: Ephraim Mogale Strategy Map

Table 7 below details the goal statement and preferred outcome of each strategic goal along with its alignment to the designated Key Performance Areas (KPA)

Workforce

Table 7: Strategic Goal, Statements, Outcome and alignment to KPA's

KPA Description	Strategic Goal	Goal Statement	Goal Outcome
KPA 1: Spatial Rationale	Plan for the future		Effective regional Land Use management
KPA 2: Basic Services Delivery and Infrastructure Development	Accelerated Service Delivery	The primary focus of this goal is the eradication of service backlogs, balanced with community needs priorities and funded by means of own resources and available grants	delivery backlogs
	Empowered Communities	Provision of amenities to communities for recreational purposes to encourage incorporation of sporting bodies to develop formal sporting codes, aimed specifically at	Self-actualisation

		the Youth and previously disadvantaged persons	
KPA 3: Local Economic Development	Inclusive Economy	To engage with external partners (mines) with a view to solicit funding to establish SMME and Co-Operatives	Sustainable growth and job creation
KPA 4: Municipal Transformation and Institutional Development	Skilled and Retained Workforce		Capacitated workforce
KPA 5: Municipal Financial Viability and Management	Financial Viability	The ability to generate sufficient income to meet operating payments, debt commitments and where applicable, to allow growth while maintaining service levels	Financial liquidity
KPA 6: Good Governance and Public Participation	Sound Governance Practices	Create a culture of exercising ethical and effective leadership towards achieving transparency, good performance, effective oversight and legitimacy and accountability	Effective Oversight

Strategy is about those broad priorities that are to be pursued in order to achieve the vision and mission. Having developed the high level strategic goals the Balanced Scorecard model serves as the tool for effective translation and implementation of manageable strategic objectives, outcomes, programmes and developmental strategies

STRATEGIC OBJECTIVES

1. INTRODUCTION

Definitive strategic objectives provide a way of measuring the progress toward the achievement of the strategic goals of the municipality and is the vehicle of turning the Vision into reality. Strategic objectives are detailed, valued, and timed plans of what the municipality will do to meet each strategic goal. They set out a work plan for the organisation, typically over a twelve-month period.

Strategic objectives are equivalent in meaning to high-level outputs for each programme and clearly state what the municipality intends doing (or producing) to achieve its vision. Strategies devised from the strategic objectives relate to careful plans or methods for achieving particular goals. 'You cannot manage what you do not measure' is a well-known proverb, therefore indicators and targets were identified to measure the achievement of outcomes and strategies. Proposed projects to be implemented over the next three financial years were identified in order to implement the immediate short term strategies. A summary of the developed strategic objectives and their respective purpose statement and outcome is detailed in table 8 as follows.

Table 8: Strategic Objectives, Statements and Outcomes

Strategic Objective	Objective Statement	Outcome
To improve social well-being	Provision of services with respect to social, education and recreational needs that are accessible to all communities regardless of age, gender and previously disadvantaged persons	Safe, healthy empowered communities
To grow the economy and provide livelihood support	As a result of the high unemployment rate within the municipal area, special emphasis should be placed on local economic development and job creation initiatives and development of partnerships to capacitate SMME and Co-Operatives	Enhanced and sustainable local economy
To become financially viable	Increased revenue generation to ensure a balanced budget to provide for both operational and capital project funding whilst growing investments and cash reserves to become less grant depended	Increased generation of own revenue and sufficient reserves for investment into communities and reduced grant dependency
	Implementation and provision of basic services to an approved minimum level of standards in a sustainable manner; as per the national guidelines	Improved access to basic services
To build Integrated human settlements	To ensure that municipal development planning is harmoniously used and well managed	Rationally developed and sustainable integrated human settlements
To create a culture of accountability and transparency	Effective enforcement of internal financial and administrative systems supported with functional Audit and Risk controls and sound relationships between political and administrative structures	Sound governance through effective oversight
To develop and retain skilled and capacitated workforce	The municipality must attract and retain skilled personnel to inculcate a culture of customer focused, competent staff dedicated to improving service delivery whilst creating a conducive working environment for all its employees	Effective and efficient workforce focused on service delivery

This step in strategy formulation acts as the integration of strategy and operational planning. Strategy is about those broad priorities that are to be pursued in order to achieve the vision and mission. The Strategic Objectives developed in prior years were maintained and their alignment to the outputs of Output 9 and Key Performance Areas as stipulated by the Department of Cooperative Governance and Traditional Affairs, are expressed in table 9 below.

Table 9: Strategic Objective alignment to Output 9 and KPA's

KPA	Description	Outcome 9 Outputs	Strategic Objectives
KPA 1	*	* *	To build Integrated human settlements
	Basic Services Delivery and Infrastructure Development	_	To improve community well-being through accelerated service delivery

KPA	Description	Outcome 9 Outputs	Strategic Objectives
			To improve social well-being
KPA 3	Local Economic Development	Implementation of community work programme	To grow the economy and provide livelihood support
KPA 4	Municipal Transformation and Institutional Development	Differentiate approach to municipal financing, planning and support	To develop and retain skilled capacitated workforce
KPA 5	Municipal Financial Viability and Management	Improve municipal financial and administrative capability	To become financially viable
KPA 6	Good Governance and Public Participation	Refine ward committee model to deepen democracy Single co-ordination window	To create a culture of accountability and transparency

These Strategic Objectives serves as the vehicle for effective translation and implementation of manageable strategies, outcomes, programmes and appropriate measurement. Ephraim Mogale Local Municipality's strategic objectives are discussed in more detail in Section 6.3.

The Final Strategic Document will reflect a Strategic Scorecard, referred to as Appendix A.

2. STRATEGIC OBJECTIVES AND PROGRAMMES

The Strategic Objectives Programmes were developed taking cognisance of the vision/mission statements as well as other contributing factors of the municipality and are reflected in table 10.

Table 10: Strategic Objective Programmes

KPA	Strategic Objective	Programme
KPA 1 Spatial Rationale		Land Use Management
		Spatial Planning
		Building Plans Administration
		Housing
		Facilities Maintenance Management
KPA 2: Basic Service		Electricity
Delivery And Infrastructure	of accelerated service delivery	Water and Sanitation
Development		Roads and Storm Water
		Project Management
	To improve Social Well-being	Environmental Management
		Waste Management
		Sports And Recreation

KPA	Strategic Objective	Programme
		HIV & AIDS and other Diseases
		Cemeteries
		Arts and Culture
		Libraries
		Safety and Security
		Community Facilities Management
		Parks Management
		Disaster Management
KPA 3: Local Economic	To grow the economy and provide livelihood support	Local Economic Development (LED)
Development:		Tourism
		External Social Partnerships
		Extended Public Works Programme
KPA 4: Municipal	To develop and retain skilled and capacitated	Institutional Development
Fransformation and Institutional Development	workforce	Workplace Health, Safety & EAP
-		Labour Relations
KPA 5: Municipal	To become Financially Viable	Financial Reporting
Financial Viability and Management		Financial Accounting (Revenue)
		Financial Accounting (Expenditure)
		Financial Management
		Asset Management
		Budget Management
		Supply Chain Management
		Fleet Management
	To create a culture of accountability and transparency	Good Governance and Oversight
And Public Participation		IDP Development
		Performance Management
		Customer/ Stakeholder Relationship Management
		Public Participation
		ICT
		Communications
		Legal Services

KPA	Strategic Objective	Programme
		Polices
		Enterprise Risk Management
		Audit
		By-Laws
		Transversal programmes
		Municipal Security Services
		Indigents
		Records Management

2.1 KPA 1: SPATIAL RATIONALE

STRATEGIC GOAL: PLAN FOR THE FUTURE

STRATEGIC OBJECTIVE: TO BUILD INTEGRATED HUMAN SETTLEMENTS

The National Development Plan advocates the following regarding reversing the spatial effects of apartheid and human settlements:

- Better quality public transport
- More people living closer to their places of work
- Strong and efficient spatial planning system, well integrated across the spheres of government
- Upgrade all informal settlements on suitable well-located land by 2030
- Better quality public transport
- Zero emission building standards by 2030

The focus of the Limpopo Development Plan is to provide effective strategies towards accelerated job-creation through the development of an equitable economy and sustained growth and aligned to the fourteen (14) outcomes that are contained in the Medium-Term Expenditure Framework for 2015-2019 with specific reference to the Limpopo Province.

National Outcomes 8 and 10 relates to this goal where sustainable human settlements and improved quality of household life are promoted. It is important to take into consideration environmental assets and natural resources that are well protected and continually enhanced in line with the development of integrated human settlement. The outputs relate to the reversion of the spatial effect of apartheid and to ensure a low carbon economy.

The municipality aims to have formalised integrated human settlements by 2025. This entails the development of residential and business sites, provision of mixed shopping facilities, schools, religious institutions and clinics as well as the development of parks and recreation facilities. New investments and the establishment of industries and enterprises need to be actively progressed to provide the economic growth necessary to diversify the economy of the municipal area. The municipality must create an environment conducive for economic growth through investments in socio-economic infrastructure to trigger local economic growth and forge partnerships with stakeholders to invest in the local economy. This also includes the priority of moving people closer to economic activities and opportunities.

The spatial positioning and related possibilities to link with and benefit from other growing economies around the municipal area should be exploited through extensive marketing and branding of the municipality. The land use management programme must be enforced in order to secure orderly utilisation of land and to prevent disorderly development and that all land use and township establishment applications are thoroughly scrutinised and speedily processed.

The outcome to be achieved through this objective is rationally developed and sustainable integrated human settlements. This relates to the implementation of the Spatial Planning and LUM Act to achieve uniform, effective and comprehensive system of spatial planning and land use management and ensure the system promote social and economic inclusion.

Key projects/initiatives to achieve this strategic objective are as follows:

- Development of Spatial Development Framework (SDF) aligned to SPLUMA
- Development of Land Use Management Scheme (LUMS)
- Development of Land Use Management By-Laws

The following programmes are linked to the above strategic objective:

- Spatial Planning
- Land Use Management
- Building Plans Administration
- Housing
- Facilities Maintenance Management

SPATIAL PLANNING:

Programme/Function	Spatial Planning			
Programme Objective Statement (SMART)	Sustainable development of land through the integration of social, economic and environmental considerations in both forward planning and ongoing land use management to ensure that development of land serves present and future generations			
Programme Objective Outcome	Cohesive Spatial Planning for the municipality			
Short Term Strategies (1-2 Yrs.)	 Implement SPLUMA and associated Regulations Implement the municipal SDF Continued Spatial Planning and Land Use Management awareness workshops with Magoshi Development of Marble Hall Precinct Plan to attract investment 			
Medium Term Strategies (3-4 Yrs.) Long term Strategies (5 Yrs. +)	 Development of Precinct Plans for identified rural nodes to attract investments To ensure that economic planning and development is guided by the SDF to attract investments by 2025 Review the SDF 			
Long term strategies (5-11s. +)	• Review the SDF			

Projects

Project (A)	Development of Marble Hall Precinct Plan
Project (B)	Development of Precinct Plans for the Rural Nodes
Project (C)	Review SDF

KPI's

In order to measure the contribution and progress made in achieving the abovementioned outcome, the following indicator and 5 year targets have been identified:

Indicator	Development of Marble Hall Precinct Plan by 2021				
Annual Targets (5 years)	Year 1	Year 2	Year 3	Year 4	Year 5
Actual	1	1	N/A	N/A	N/A

Indicator	Precinct Plans for the identified rural nodes by 2024				
Annual Targets (5 years)	Year 1	Year 2	Year 3	Year 4	Year 5
Actual	N/A	N/A	2	2	N/A

LAND USE MANAGEMENT:

Programme/Function	Land Use Management			
Programme Objective Statement (SMART)	Promote proper Land Use Management			
Programme Objective Outcome	Enforcement of Land Use Management tools			
Short Term Strategies (1-2 Yrs.)	 Continuous Land Use Awareness Workshops with Magoshi Tenure Upgrading for informal townships Demarcation of sites in rural areas Amendment of selected sections in the Municipal Planning By-law Establishment of Municipal Planning Tribunal by 2021 Conduct Feasibility study for municipal owned land Curb random land invasions by enforcement of By-laws 			
Medium Term Strategies (3-4 Yrs.)	Tenure Upgrading of informal townshipsDemarcation of sites in rural areas			
Long term Strategies (5 Yrs. +)	Review of the Land Use Scheme (LUS)			

Projects

Project (A)	Land Tenure Upgrading for informal townships
Project (B)	Demarcation of sites in rural areas under traditional leadership
Project (C)	Amendment of selected sections in the Municipal Planning By-law

KPI's

In order to measure the contribution and progress made in achieving the abovementioned outcome, the following indicator and 5 year targets have been identified:

Indicator	Number of Land Tenure for informal townships upgraded				
Annual Targets (5 years)	Year 1	Year 2	Year 3	Year 4	Year 5
Actual	1	N/A	1	N/A	1

Indicator	Number of sites demarcated in rural areas under traditional leadership				
Annual Targets (5 years)	Year 1	Year 2	Year 3	Year 4	Year 5
Actual	1	1	1	1	1

Indicator	Number of feasibility studies for municipal owned land				
Annual Targets (5 years)	Year 1	Year 2	Year 3	Year 4	Year 5
Actual	1	N/A	N/A	N/A	N/A

BUILDING PLANS ADMINISTRATION:

Programme/Function	Building Plans Administration
Programme Objective Statement (SMART)	Compliance with National Building Regulations and Building Standard Act 103 0f 1977
Programme Objective Outcome	Increase regularisation of built environment
Short Term Strategies (1-2 Yrs.)	 Implementation of Building By-laws Enforce building control regulations Promote sustainable build environment Capacitate department Develop a building plan procedure manual
Medium Term Strategies (3-4 Yrs.)	Maintain Short Term Strategies
Long term Strategies (5 Yrs. +)	Maintain Short Term Strategies

Projects

Pr	roject (A)	None	

KPI's

In order to measure the contribution and progress made in achieving the abovementioned strategies incorporated within this programme, appropriate indicators and 3 year targets have been identified and will be incorporated in the 2018/19 SDBIP.

HOUSING:

Programme/Function	Housing
Programme Objective Statement (SMART)	To ensures the provision of sustainable integrated human settlements (not a core function of the municipality)
Programme Objective Outcome	Eradication of Informal settlements
Short Term Strategies (1-2 Yrs.)	Acquisition of suitable affordable land
Medium Term Strategies (3-4 Yrs.)	Establishment of integrated human settlement developments
Long term Strategies (5 Yrs. +)	Maintain Medium-Term strategies

Projects

	Project (A)	None			
--	-------------	------	--	--	--

KPI's

In order to measure the contribution and progress made in achieving the abovementioned strategies incorporated within this programme, appropriate indicators and 3 year targets have been identified and will be incorporated in the 2018/19 SDBIP.

FACILITIES MAINTENANCE MANAGEMENT

Programme/Function	Facilities Maintenance Management			
Programme Objective Statement (SMART)	To provide and maintain accessible municipal community facilities			
Programme Objective Outcome	Well maintained and structurally sound facilities			
Short Term Strategies (1-2 Yrs.)	 Conduct status quo analysis of existing municipal facilities and community needs Secure adequate funding to support maintenance and refurbishment programmes Maintain facilities at desired levels Ensure that Council approved hiring rates for Community Halls are applied, namely R2 000 per day Develop Business plan with respect to maintenance and provision of new facilities 			
Medium Term Strategies (3-4 Yrs.)	Plan and build new office accommodation in compliance with MFMA Circular 51 requirements			
Long term Strategies (5 Yrs. +)	Maintain Short-Term Strategies			

Project (A)	Conduct status quo analysis of existing municipal facilities
Project (B)	Create additional interim office accommodation

KPI's

In order to measure the contribution and progress made in achieving the abovementioned strategies incorporated within this programme, appropriate indicators and 3 year targets have been identified and will be incorporated in the 2019/20 SDBIP.

2.2 KPA 2: BASIC SERVICE DELIVERY AND INFRASTRUCTURE DEVELOPMENT STRATEGIC GOAL: ACCELERATED SERVICE DELIVERY

STRATEGIC OBJECTIVE: TO IMPROVE COMMUNITY WELL-BEING THROUGH ACCELERATED SERVICE DELIVERY

The NDP states that to grow faster and in a more inclusive manner, the country needs a higher level of capital spending in general and public investment in particular. The focus is on financing, planning and maintenance of infrastructure. The priorities that are relevant to Ephraim Mogale listed in the NDP are as follows:

- The upgrading of informal settlements
- Public transport infrastructure and systems supported by facilities upgrades to enhance links with road-based services
- The timely development of a number of key new water schemes to supply urban and industrial centres, new irrigation systems
- The establishment of a National water conservation programme with clear targets to improve water use and efficiency
- Accelerated investment in demand-side savings, including technologies such as solar water heating
- Competitively priced and widely available broadband

The NDP targets are:

- All people have access to clean potable water and there is enough water for agriculture, industry
- Reduce water demand in urban areas to 15% below the business-as-usual scenario by 2030
- Proportion of people with access to electricity grid should rise to at least 90% by 2030
- The country would need an additional 29 000MW of electricity by 2030. About 10 900MW of existing capacity is to be retired, implying new build of more than 40 000MW
- At least 20 000MW of this capacity should come from renewable sources

National Outcome 6 is: An efficient, competitive and responsive economic infrastructure network with the following outputs:

- Output 1: Improving Competition and regulation
- Output 2: Ensure reliable generation, distribution and transmission of electricity
- Output 3: To ensure the maintenance and strategic expansion of our road and rail network, and the operational efficiency, capacity and competitiveness of our sea ports
- Output 4: Maintenance and supply availability of our bulk water infrastructure
- Output 5: Communication and information technology
- Output 6: Develop a set of operational indicators for each segment

National Outcome 9 is: A responsive, accountable, effective and efficient local government system

Output 2: Improving access to basic services and meeting the basic needs of the population

In response to the abovementioned priorities and targets, the municipality intends to respond, as far as their powers and functions permit in pursuit of the following:

- Maintenance and upgrading of infrastructure
- Infrastructure development
- Quality services in all municipal areas

Significant backlogs exist in terms of basic service delivery, specifically with respect to water and sanitation which is the responsibility of the district municipality. However, the municipality needs to refurbish its existing ageing infrastructure and It is therefore critical to consider the funding options available to support the significant investment required and it is of critical importance that the municipality should implement its Infrastructure Master Plan.

The outcome to be achieved through this strategic objective is the eradication of service delivery backlogs and the continuous maintenance of existing infrastructure to sustain the attainment of approved service level standards and the provision of sustainable and reliable basic services.

Key projects / initiatives to achieve this strategic objective are:

- Application to become a Water Authority
- Construction of a new Water reservoir (externally funded by WSA and DWA)
- Co-ordinate with the WSA the implementation of projects from the Water and Sanitation Master Plan
- Co-ordinate with SANRAL and RAL on the implementation of roads projects within the Municipality
- Monitor the water quality through the Blue drop Water certification criteria
- Installation of VIP toilets
- Implement the Electricity Master and Maintenance Plan
- LED retrofit program
- Increase the main supply of electricity to the municipal license area

- Acquisition of Road management system
- Implementation of the Roads and Storm Water Master
- Implementation of all MIG approved projects
- Co-ordinate the maintenance of vehicle and Equipment's

The following programmes are linked to the above strategic objective:

- Water and Sanitation
- Electricity
- Roads and Storm Water
- Project Management
- Mechanical Workshop

WATER AND SANITATION:

Programme/Function	Water and Sanitation		
Programme Objective Statement (SMART)	Although not a core function, the municipality will provide sustainable uninterrupted supply of quality potable water and sanitation services at the projected minimum service level standard to be defined in collaboration of the designated Water Authority		
Programme Objective Outcome	Co-ordinate the eradication of Water and Sanitation backlogs		
Short Term Strategies (1-2 Yrs.)	 Co-ordinate through the Water and Sanitation Forum the development of a Water and Sanitation Master Plan Co-ordinate the Construction of a reservoir in liaison with the WSA and DWA Co-ordinate with the WSA the implementation of projects from the Water and Sanitation Master Plan in annual SDBIP Co-ordinate the Improvement of Back to Basics rating In conjunction with the District address the high backlog in the provision of piped water in the yard or through communal taps. Monitor the water quality through the Blue drop Water certification criteria using the reports of the WSA In conjunction with the District address the high backlog in the provision of basic levels of sanitation through installation of VIP toilets (refer proposals cited in Circular 89, Dec 2017 with respect to reprioritization of grant funding to fund the Bucket Eradication Programme) 		
Medium Term Strategies (3-4 Yrs.)	 Continue progressing short term strategies Application to become a WSA, SLA with Lepelle Northern Water Evaluate alternative technical options for supplying specific areas with water if the application is granted 		
Long term Strategies (5 Yrs. +)	Implement Functions and Powers associated with being a Water Authority if the application is granted		

Project (A)	Bucket Eradication Programme (in conjunction with the District municipality)
Project (B)	Construction of a reservoir (in liaison with the WSA and DWA)
Other Projects	Co-ordinate with the WSA the implementation of projects from the Water and Sanitation Master Plan

KPI's

In order to measure the contribution and progress made in achieving the abovementioned outcome, the following indicator and 5 year targets have been identified

	% of households with access to basic levels of Water by 30 Jun 2019 (GKPI) report only				
Annual Targets (5 years)	Year 1	Year 2	Year 3	Year 4	Year 5
Actual					

	% of households with access to basic levels of Sanitation by 30 Jun 2019 (GKPI) report only				
Annual Targets (5 years)	Year 1	Year 2	Year 3	Year 4	Year 5
Actual					

ELECTRICITY:

Programme/Function	Electricity
Programme Objective Statement (SMART)	To provide all communities with access to sustainable and reliable electricity supply and public lighting that support settlement expansion and economic development
Programme Objective Outcome	Eradication of electricity backlogs and provision / maintenance of public lighting network.
Short Term Strategies (1-2 Yrs.)	 Implementation of the Energy Master Plan guided by the available budget Update Service Level Standards and submit to Council for approval as per Circular 75 and 89 Implementation of the operation and maintenance plan as per the available budget. Extension and maintenance of public lighting network as per the available budget Provide Eskom with the statistical data on electrical backlogs

Medium Term Strategies (3-4 Yrs.)	 Monitor the implementation of the agreed projects by Eskom as per INEP funding Increase the main supply of electricity to the municipal license area in conjunction with Eskom as the supplier and project manager Capacitate maintenance teams through HR co-ordinated training programmes Do a Cost of supply study Increase the Main supply of electricity to the industrial area Revising of the EMP and OMP Extend LED light fittings program Evaluate merit and costs of alternate energy sources such as solar. Introduction of Smart meters
	Continue progressing all Short Term Strategies
Long term Strategies (5 Yrs. +)	Continue progressing all Medium Term Strategies

Project (A)	Monitor the implementation of the agreed projects by Eskom as per INEP funding
Project (B)	Increase the main supply of electricity to the municipal license area

KPI's

In order to measure the contribution and progress made in achieving the abovementioned strategies, the following indicators and 5 year targets have been identified:

	% of households with access to basic levels of electricity by the 30 June 2019 (GKPI)				
Annual Targets (5 years)	Year 1	Year 2	Year 3	Year 4	Year 5
Actual	4 Reports	4 Reports	4 Reports	4 Reports	4 Reports
	97%	97%	97%	97%	97%

Indicator	Upgrade Municipal Main Supply (Main Substation)				
Annual Targets (5 years)	Year 1	Year 2	Year 3	Year 4	Year 5
Actual	10MVA				12MVA

Or

Indicator	Industrial Substation second supply phase 3 (cable)				
Annual Targets (5 years)	Year 1	Year 2	Year 3	Year 4	Year 5
Actual	900m	700m			

ROADS AND STORM WATER:

Programme/Function	Roads and Storm Water
Programme Objective Statement (SMART)	Construct and maintain roads and storm water systems including the resealing of roads that meet the minimum levels of service standards with respect to the establishment and provision of an effective transport infrastructure.
Programme Objective Outcome	• Ensure that all roads are accessible to stimulate economic activities and provide safe transport infrastructure routes
Short Term Strategies (1-2 Yrs.)	 Continue with program to upgrade and complete identified Bermuda access roads Implementation of the Roads and Storm Water Master plan as per the available budget Implementation of the Roads maintenance plans as per the available budget Capacitate maintenance teams through HR coordinated programs Implementation and adherence to the roads maintenance schedules Consider the provincial roads projects plans when prioritizing RMP projects to avoid Bermuda roads Coordinate submission of capital projects for submissions to Province Procurement of additional heavy duty machinery
Medium Term Strategies (3-4 Yrs.)	 Maintain Short-Term Strategies Revision of the RMP and OMP
Long term Strategies (5 Yrs. +)	Continue progressing all Medium Term Strategies

Projects

Project (A)	Continue with program to upgrade and complete identified Bermuda access roads
Project (B)	Implementation of the Roads and Storm Water Master plan as per the available budget

KPI's

In order to measure the contribution and progress made in achieving the abovementioned strategies, the following indicators and 5 year targets have been identified:

Indicator	% spending on Internal Capital funded projects by the 30 June 2019				
Annual Targets (5 years)	Year 1	Year 2	Year 3	Year 4	Year 5
Actual					

Indicator	Number of Kms	Number of Kms of gravel roads to be constructed in tar by 30 Jun 2019				
Annual Targets (5 years)	Year 1	Year 2	Year 3	Year 4	Year 5	
Actual	6.35km	4km	4.2km	4.5km	5km	

PROJECT MANAGEMENT:

Programme/Function	Project Management		
Programme Objective Statement (SMART)	Discipline of planning, organizing and managing resources to bring about the successful completion of approved MIG projects to achieve strategic goals and objectives		
Programme Objective Outcome	Effective implementation of all MIG projects within the parameters of budget, time and specification		
Short Term Strategies (1-2 Yrs.)	 Implement project prioritization taking cognizance of the approved MIG allocated funds Registration and amendment of identified MIG projects Ensure 100% spending of MIG funding Ensure Capital Project Implementation Plan is implemented as per schedule 		
Medium Term Strategies (3-4 Yrs.)	Maintain Short Term Strategies		
Long term Strategies (5 Yrs. +)	Maintain Medium Term Strategies		

Projects

Project (A)	Acquisition of project management system	
-------------	--	--

KPI's

In order to measure the contribution and progress made in achieving the abovementioned strategies, the following indicators and 5 year targets have been identified:

	% of Capital budget spend in terms of new IDP identified projects as per the Capital implementation plan by the 30 June 2019 (GKPI)				
Annual Targets (5 years)	Year 1	Year 2	Year 3	Year 4	Year 5
Actual	100%	100%	100%	100%	100%

Indicator	% spending on MIG funding by the 30 June 2019				
Annual Targets (5 years)	Year 1	Year 2	Year 3	Year 4	Year 5

Actual			

WASTE MANAGEMENT:

Programme/Function	Waste Management		
Programme Objective Statement (SMART)	To extend basic waste collection and waste disposal systems that is environmentally compliant to current legislation.		
Programme Objective Outcome	Serviced households provided weekly with access to a minimum level of basic waste removal service (kerb-side or bulk container)		
Short Term Strategies (1-2 Yrs.)	 Develop integrated Waste Management Plan through Municipal Infrastructure Support Agent Development of a recycling strategy domestic and agriculture Extend service of basic levels of refuse collection to more informal settlements and rural areas Identify villages willing to pay a flat rate for waste collection services and inform BTO Compliance with Landfill and disposal legislation 		
Medium Term Strategies (3-4 Yrs.)	 Implementation of the integrated waste management plan Implementation of a recycling strategy Replace old fleet 		
Long term Strategies (5 Yrs. +)	 Apply for a new license for the Extension of Marble Hall Landfill site Development of waste transfer station 		

Projects

Project (A)	Compliance with Landfill compliance audit recommendations
Project (B)	Finalize Integrated Waste Management plans (Misa)
Project (C)	Purchase bulk containers

KPI's

In order to measure the contribution and progress made in achieving the abovementioned strategies, the following Strategic indicators and 5 year targets have been identified:

	% of households with access to a minimum level of basic waste removal by 30 June 2019 (once per week) (GKPI)				
Annual Targets (5 years)	Year 1	Year 2	Year 3	Year 4	Year 5

Actual	>17.4%		

STRATEGIC OBJECTIVE: TO IMPROVE SOCIAL WELL-BEING

Improvement of social well-being entails a whole spectrum of services including health, education, libraries, safety and security, inclusive of road safety. The NDP states that when people feel unsafe it makes it harder for them to develop their capabilities, pursue their personal goals and to take part in social and economic activities, by 2030 people should feel safe and have no fear of crime.

On the priority of health care for all, the NDP has far reaching priorities, but only those relevant to Ephraim Mogale LM are listed below:

- Progressively improve TB prevention and cure
- Reduce maternal, infant and child mortality
- Significantly reduce prevalence of non-communicable chronic diseases
- Proper nutrition and diet, especially for children under three, are essential for sound physical and mental development
- Protection and upliftment of disadvantaged groups
- Promotion of gender equality and to empower women and sets the target to eliminate gender disparity in primary and secondary education

The provision of primary health care is not a municipal competency, but the municipality should support health care facilities with municipal services such as water, sanitation and refuse removal and support awareness programmes in the promotion of healthy living. Provision of safe water and sanitation as well as refuse removal to all communities, also contributes to healthy living conditions of community members.

The Limpopo Development Plan focuses on improved health care and aims focus on the following main priority areas:

- To transform the public health system so as to reduce inequalities in the health system
- Improve quality of care and public facilities
- Boost human resources and step up the fight against HIV and AIDS, TB and other communicable diseases as well as lifestyle and other causes of ill health and mortality

On the priority of education the NDP covers this challenge in great detail including the need to make early childhood development a top priority among the measures to improve the quality of education and long-term prospects of future generations. Although education is not a function of local government, the municipality does contribute to improving quality of education through the provision of library services and programmes that provide access to research through the internet.

Other matters articulated in the NDP which are relevant to the Ephraim Mogale LM include the following:

 Provide income-support to the unemployed through various active labour market initiatives such as the extended public works programmes, training and skills development, and other labour market related incentives.

- Absolute reductions in the total volume of waste disposed to landfill each year
- Improved disaster preparedness for extreme climate events
- Achieve the peak, plateau and decline trajectory for greenhouse gas emissions, with the peak being reached around 2025.

National Outcomes 2 and 8 want to achieve a long and healthy life for all South Africans as well as sustainable human settlements and improved quality of household life. The outputs and sub-outputs that are aimed to be achieved are:

- Increasing life expectancy
- Combating HIV/AIDS and decreasing the burden of disease from Tuberculosis
- Improve health and social status of the population
- Meet the needs of specific communities, women, elderly, youth, disabled, pensioners and the marginalised
- Provide life skills education to youth and increase the implementation of youth friendly services
- Revitalise primary health care

The outcome to be achieved through this strategic objective relates to ensuring a safe, healthy and empowered communities.

Key projects / initiatives to achieve this strategic objective are:

- Develop integrated waste management plan
- Develop a cost recovery refuse collection model
- Development of a recycling strategy
- Decentralization of registration and licensing of vehicles to Elandskraal
- Provision of a mobile Library for rural areas

The following programmes are linked to this strategic objective:

- Sports and Recreation
- HIV & AIDS and other Diseases
- Cemeteries
- Arts and Culture
- Libraries
- Safety and Security
- Waste Management

- Environmental Management
- Disaster Management
- Parks Management

SPORTS AND RECREATION:

Programme/Function	Sports and Recreation
Programme Objective (SMART)	Facilitate promotion of health and well-being of communities
Programme Objective Outcome	Healthy communities
Short Term Strategies (1-2 Yrs.)	 Establish status quo on existing facilities Establishing community needs with regard to sporting and recreational facilities in conjunction with ward committees Develop Business Plan to identify funding sources and prioritise implementation Utilisation of 15% of MIG funding to support above Dialogue with local and sector sporting federations, etc. to garner support and funding Establish new Sport Councils for sport activity coordination Provision on organogram for additional personnel
Medium Term Strategies (3-4 Yrs.)	 Implementation of a Sports and Recreation Business Plan Maintenance and upgrading of new and existing facilities
Long term Strategies (5 Yrs. +)	Maintenance and upgrading of new and existing facilities

Projects

Project (A)	Mayors Cup
Project (B)	Leeuwfontein Sports Complex

KPI's

In order to measure the contribution and progress made in achieving the abovementioned strategies, the following Strategic indicators and 5 year targets have been identified:

	Number of Capital projects implemented in terms of Sporting / Recreational facilities				
Annual Targets (5 years)	Year 1	Year 2	Year 3	Year 4	Year 5
Actual					

HIV & AIDS AND OTHER DISEASES:

Programme/Function	HIV & AIDS and other Diseases
Programme Objective (SMART)	Coordinate the provision of Health services as facilitated through the Provincial and District offices for the effective control of HIV & AIDS and other STD's
Programme Objective Outcome	Reduce the prevalence of HIV & AIDS and other STD's
Short Term Strategies (1-2 Yrs.)	 Maintain dialogue and implement awareness programs as directed by both Provincial and District municipality initiatives Maintain dialogue with District and all appropriate sector departments Implement Wellness policy Mainstream internal HIV & AIDS and other STD's through the municipal Wellness programme
Medium Term Strategies (3-4 Yrs.)	Continue with Short Term strategies
Long term Strategies (5 Yrs. +)	Continue with Short Term strategies

Projects

Project (A)	

KPI's

In order to measure the contribution and progress made in achieving the abovementioned strategies, the following Strategic indicators and 5 year targets have been identified:

Indicator	Number of quarterly HIV /AIDS awareness campaigns conducted by June 2019				
Annual Targets (5 years)	Year 1	Year 2	Year 3	Year 4	Year 5
Actual	4	4	4	4	4

CEMETERIES:

Programme/Function	Cemeteries
	The establishment and maintenance of cemeteries in accordance with applicable by-laws and legislation
Programme Objective Outcome	Community upliftment
Short Term Strategies (1-2 Yrs.)	 Develop cemetery Master plan Develop cemetery maintenance plan Identification of suitable land to establish proposed new cemeteries

Medium Term Strategies (3-4 Yrs.)	•	Develop land suitable for new cemeteries
	Implementation of the Cemetery Master plan	
	•	Maintain cemeteries
Long term Strategies (5 Yrs. +)	•	Maintain cemeteries

Project (A)	Maintenance of cemeteries through EPWP
Project (B)	Conduct audit of land availability for new cemeteries SDF

KPI's

In order to measure the contribution and progress made in achieving the abovementioned strategies incorporated within this programme, appropriate indicators and 3 year targets have been identified and will be incorporated in the 2019/20 SDBIP.

ARTS AND CULTURE:

Programme/Function	Arts and Culture	
Programme Objective (SMART)	Maintain and promote arts and cultural heritage for the benefit of future generations	
Programme Objective Outcome	Sustainable arts and cultural heritage values	
Short Term Strategies (1-2 Yrs.)	Support /promote Arts and Culture events	
	Commemorate Heritage Day celebration	
	Develop annual program of events	
	Engage with Provincial Sports, Arts and Culture	
	Department for additional funding	
	Host the annual "Diturupa" cultural festival	
Medium Term Strategies (3-4 Yrs.)	Maintain Short-Term strategies	
Long term Strategies (5 Yrs. +)	Maintain Short-Term strategies	
	Facilitate declaration of heritage site	
	Develop heritage site as a tourism attraction	

Projects

Project (A)	Host the annual "Diturupa" cultural festival and Heritage festival

KPI's

In order to measure the contribution and progress made in achieving the abovementioned strategies incorporated within this programme, appropriate indicators and 3 year targets have been identified and will be incorporated in the 2019/20 SDBIP.

LIBRARIES:

Programme/Function	Libraries
Programme Objective (SMART)	To provide ancillary educational support through the provision of library services to create a learning environment for all sectors of the community
Programme Objective Outcome	Facilitate promotion of education upliftment within communities
Short-Term Strategies (1-2 Yrs.)	 Conduct status quo on existing library facilities Develop business plan on needs Dialogue with Provincial Department Sports, Arts and Culture for additional funding Investigate alternative external funding sources Maintain adequate stock and supply of suitable reading and reference books
Medium-Term Strategies (3-4 Yrs.)	 Negotiate with Province for the provision of a mobile Library for rural areas Maintain adequate stock and supply of suitable reading and reference books
Long-term Strategies (5 Yrs. +)	Maintain adequate stock and supply of suitable reading and reference books

Projects

Project (A)	Provision of a mobile Library for rural areas by Provincial SAC

KPI's

In order to measure the contribution and progress made in achieving the abovementioned strategies, the following Strategic indicators and 5 year targets have been identified:

	Number of internet users at the Library facilities per quarter				
Annual Targets (5 years)	Year 1	Year 2	Year 3	Year 4	Year 5
Actual					

SAFETY AND SECURITY:

Programme/Function	Safety and Security
	Facilitate safe and secure neighbourhoods and ensure that all legislated road ordinance and local by-laws are enforced to provide a safe environment for all road users and minimise traffic violations and road accidents traffic law enforcement
Programme Objective Outcome	Safe and secure communities
Short Term Strategies (1-2 Yrs.)	Enforcement of all local by-laws

	•	Implement Law enforcement projects to improve the safety and security of the public in general
	•	Conduct a feasibility study with respect to the
		decentralization of registration and licensing of vehicles to
		Elandskraal
Medium Term Strategies (3-4 Yrs.)	•	Implement Law enforcement projects to improve the safety
		and security of the public in general
	•	Conduct a feasibility study with respect to the
		decentralization of registration and licensing of vehicles to
		Elandskraal
	•	Debt collection of unpaid traffic fines
	•	Ensure proper functioning of the testing station in line with
		DOT legislation.
Long term Strategies (5 Yrs. +)	•	Implement Law enforcement projects to improve the safety
		and security of the public in general

Project (A)	Appoint debt collection service provider

KPI's

In order to measure the contribution and progress made in achieving the abovementioned strategies incorporated within this programme, appropriate indicators and 3 year targets have been identified and will be incorporated in the 2019/20 SDBIP.

DISASTER MANAGEMENT:

Programme/Function	Disaster Management
Programme Objective (SMART)	To focus on ways and means to prevent and/or mitigate the risks and/or results of disasters and to maximise preparedness for potential emergencies and disasters, thus optimising the safe guarding of life and property
Programme Objective Outcome	Mitigate the risks and/or results of disasters
Short Term Strategies (1-2 Yrs.)	Capacity building of communities
Medium Term Strategies (3-4 Yrs.)	• Finalise and Implementation of Disaster Management Plan (DMP)
	Capacity building of communities
Long term Strategies (5 Yrs. +)	Implementation of the (DMP)

Projects

Project (A)	Develop a Disaster Management Plan (DMP)	
-------------	--	--

KPI's

In order to measure the contribution and progress made in achieving the abovementioned strategies incorporated within this programme, appropriate indicators and 3 year targets have been identified and will be incorporated in the 2019/20 SDBIP.

ENVIRONMENTAL MANAGEMENT:

Programme/Function	Environmental Management
Programme Objective (SMART)	To ensure communities are contributing toward Climate Change and reduction of Carbon footprint
Programme Objective Outcome	Environmental friendly community
Short Term Strategies (1-2 Yrs.)	Develop Environmental Master Plan and Management framework
	Monitor implementation Waste Management programme
	 Enforcement of relevant by-laws
	 Implementation of strict pollution control
	 Monitoring of water quality, air quality management, noise management
	Awareness campaigns on environmental issues
	Hosting of events on environmental calendar
	Create an Environmental organizational unit and capacitate
Medium Term Strategies (3-4 Yrs.)	Continuation of Short-Term Strategies
Long term Strategies (5 Yrs. +)	Continuation of Short-Term Strategies

Projects

<u> </u>	
Project (A)	Develop Strategic Environmental Assessment Master Plan and Management
	Framework

KPI's

In order to measure the contribution and progress made in achieving the abovementioned strategies incorporated within this programme, appropriate indicators and 3 year targets have been identified and will be incorporated in the 2019/20 SDBIP.

PARKS MANAGEMENT:

Programme/Function	Parks Management
Programme Objective (SMART)	The establishment and maintenance of parks and recreational facilities in accordance with applicable by-laws and legislation
Programme Objective Outcome	Recreational friendly community
Short Term Strategies (1-2 Yrs.)	 Monitor implementation Parks Management programme Enforcement of relevant by-laws

	Implementation of landscaping master plan
Medium Term Strategies (3-4 Yrs.)	Continuation of Short-Term Strategies
Long term Strategies (5 Yrs. +)	Continuation of Short-Term Strategies

Project (A) Implementation on Landscaping master plan	
---	--

KPI's

In order to measure the contribution and progress made in achieving the abovementioned strategies incorporated within this programme, appropriate indicators and 3 year targets have been identified and will be incorporated in the 2019/20 SDBIP

2.3 KPA 3: LOCAL ECONOMIC DEVELOPMENT

STRATEGIC GOAL: INCLUSIVE ECONOMY

STRATEGIC OBJECTIVE: TO GROW THE ECONOMY AND PROVIDE LIVELIHOOD SUPPORT

The National Development Plan aims for an economy that will create more jobs by:

- Realising an environment for sustainable employment and inclusive economic growth
- Promoting employment in labour-absorbing industries
- Increased investment in new agricultural technologies, research and the development of adaptation strategies for the protection of rural livelihoods and expansion of commercial agriculture
- An additional 643 000 direct jobs and 326 000 indirect jobs in the agriculture, agro-processing and related sectors by 2030
- Strengthening government's capacity to give leadership to economic development
- Mobilising all sectors of society around a National vision

It further aims to achieve the following targets by 2030:

- Unemployment rate should fall to 14% by 2020 and 6% by 2030
- Require an additional 11 million jobs, total employment should rise from to 24 million
- Proportion of adults working should increase from 41% to 61%
- Proportion of adults in rural areas working should rise from 29% to 40%
- Labour force participation should rise from 54% to 65%
- Gross Domestic Product (GDP) should increase by 2.7 times in real terms
- Proportion of national income earned by the bottom 40% should rise from about 6% to 10% in 2030
- Broad ownership of assets by historically disadvantaged groups
- Public Employment programmes should reach 1 million by 2015 and 2 million by 2030

The NDP further aims to have an inclusive and integrated rural economy. It is envisaged that by 2030, South Africa's rural communities should have greater opportunities to participate fully in the economic, social and political life of the country. A million jobs to be created through agricultural development based on effective land reform and the growth of irrigated agriculture and land production. The focus is also on basic services that enable people to develop the capabilities they need to take advantage of economic opportunities throughout the country and so contribute to the development of their communities through remittances and the transfer of skills. Food security and the empowerment of farm workers is also a priority. Industries, tourism and small enterprises should be developed where potential exists.

National Outcome 4 and 7 relate to decent employment through inclusive economic growth and vibrant, equitable and sustainable rural communities with food security for all. The outputs of these two outcomes refer to the implementation of community work programmes.

Ephraim Mogale Local Municipality seeks to compile programmes and strategies that involve partnerships and encourage entrepreneurship through capacitating communities and thus grow the local economy in a sustainable manner. Project specifications need to be developed that will incorporate labour intensive methods and identify opportunity areas and expose SMMEs to incubation projects which will stimulate development and thereby enhance job creation will enhance and expand the SMME value chain. Through the aforementioned initiatives the municipality strives to positively reduce the unemployment rate.

Ephraim Mogale Local Municipality strives towards contributing to the priorities set out in the NDP and National Outcomes through the implementation of this strategic objective. The outcome to be achieved through this strategic objective is an enhanced and sustainable local economy.

The following projects/initiatives will assist the successful implementation of this strategic objective:

- Job Creation through development of N11 & R573 (Moloto Corridor Project)
- Develop Flag Boshielo Dam as a tourism destination
- Leverage job opportunities through expansion of mining activities
- Creation of job opportunities through agricultural related activities
- Develop an LED Development Plan

The following programmes are linked to the above strategic objective:

- Local Economic Development (LED)
- Tourism
- External Social Partnerships
- Extended Public Works Programme (EPWP)

LOCAL ECONOMIC DEVELOPMENT:

Programme/Function	LED
Programme Objective Statement (SMART)	To facilitate economic growth and sustainable job creation

Programme Objective Outcome	Reduce the level of unemployment
Short Term Strategies (1-2 Yrs.)	 Develop an LED Development Plan Host an LED Summit Review LED Strategy inclusive of Social Responsibility and Tourism strategies Leverage Vision statement to create job opportunities in agriculture related activities Leverage job opportunities through development of N11 and R573 (Moloto Development Corridor project) Leverage job opportunities through expansion of mining activities Promote investment through hosting of economic forums
	 Provision of appropriate skills training for the development of SMMEs and Cooperatives Management of Hawkers activities Promote Community Work Programme sites targeting the
	 unemployed youth in informal settlements Promote and develop craft market Implementation of Limpopo Business Regulations Act Establish a Tourism Association
Medium Term Strategies (3-4 Yrs.)	 Leverage job opportunities through expansion of mining activities
Long term Strategies (5 Yrs. +)	Maintain Short / Medium Term strategies

Project (A)	Host LED Summit
Project (B)	Develop craft market

KPI's

In order to measure the contribution and progress made in achieving the abovementioned strategies, the following indicators and 5 year targets have been identified:

Indicator	Hosting of a LEI	Hosting of a LED Summit by 30 June 2020			
Annual Targets (5 years)	Year 1	Year 2	Year 3	Year 4	Year 5
Actual					

Indicator	ssuing of Business Permits by June 2020				
Annual Targets (5 years)	Year 1	Year 2	Year 3	Year 4	Year 5

Actual	1	1	1	1	1

Indicator	Development of	Development of Craft Market by 2022			
Annual Targets (5 years)	Year 1	Year 2	Year 3	Year 4	Year 5
Actual	N/A	N/A	1	N/A	N/A

TOURISM

Programme/Function	Tourism
Programme Objective Statement (SMART)	To become a leading tourist destination in the District
Programme Objective Outcome	Viable tourist destination
Short Term Strategies (1-2 Yrs.)	 Develop Tourism Strategy to increase the inflow of tourists Co-Hosting Cultural and Heritage events
Medium Term Strategies (3-4 Yrs.)	Develop Flag Boshielo Dam as a tourism destination
Long term Strategies (5 Yrs. +)	Maintain Short / Medium Strategies

Projects

Project (A)	Develop Business Plan with respect to Flag Boshielo Dam tourism

KPI's

In order to measure the contribution and progress made in achieving the abovementioned strategies incorporated within this programme, appropriate indicators and 3 year targets have been identified and will be incorporated in the 2019/20 SDBIP

EXTERNAL SOCIAL PARTNERSHIPS

Programme/Function	External Social Partnerships
Programme Objective Statement	Strengthen the relationships with external partnerships
(SMART)	
Programme Objective Outcome	Establish partnership agreements with external social
	partnerships
Short Term Strategies (1-2 Yrs.)	Develop partnerships, Corporate and Social Responsibility
	programmes
	Develop partnership with Tompi Seleka Agri college to
	secure placements for suitably qualified candidates
	 Develop sound agreements with external partnerships
	MOU agreements approved and incorporated in 2019/20
	IDP

Medium Term Strategies (3-4 Yrs.)	•	MOU agreements in terms of project commitment
		implemented
Long term Strategies (5 Yrs. +)	•	Maintain Short-Term strategies

D (A)	
Project (A)	
1 10 000 (11)	
3 \ /	

KPI's

In order to measure the contribution and progress made in achieving the abovementioned strategies, the following Strategic indicators and 5 year targets have been identified

	Number of MOU's signed with respect to external Social Responsibility Programmes				
Annual Targets (5 years)	Year 1 Year 2 Year 3 Year 4 Year 5				
Actual					

EXTENDED PUBLIC WORKS PROGRAMME (EPWP)

Programme/Function	EPWP
Programme Objective (SMART)	The establishment and promotion of opportunities that create job opportunities through the mechanism of EPWP, both in Capital labour intensive projects and LED initiatives
Programme Objective Outcome	To create job opportunities
Short Term Strategies (1-2 Yrs.)	Establish correct reporting functional resposibility
	 Ensure that the procurement process recognizes the role of awarding tenders to contractors who employ or sub contract work to emerging SMME's
	• Establish labour intensive projects such as cleaning, waste re-cycling etc.
	Maintain EPWP Town cleaning project
	 Expansion of EPWP Security program in preparation of a cost reduction strategy
	 Partner through the Corporate Social Investment (CSI) and Social Labour Plan (SLP) programmes to leverage FTE work opportunities
Medium Term Strategies (3-4 Yrs.)	Implement Security Cost reduction strategy (Incorporation of EPWP Security program into Municipal Security service)
	Maintain Short Term Strategies
Long term Strategies (5 Yrs. +)	Maintain Short Term Strategies

Project (A)	

KPI's

In order to measure the contribution and progress made in achieving the abovementioned strategies, the following Strategic indicators and 5 year targets have been identified:

Indicator	Number of EPWP job opportunities provided through EPWP grant by 30 June 2019 (GKPI)				
Annual Targets (5 years)	Year 1	Year 2	Year 3	Year 4	Year 5
Actual					

2.4 KPA 4: MUNICIPAL TRANSFORMATION AND INSTITUTIONAL DEVELOPMENT

STRATEGIC GOAL: SKILLED AND RETAINED WORKFORCE

STRATEGIC OBJECTIVE: TO DEVELOP AND RETAIN SKILLED AND CAPACITATED WORKFORCE

The NDP priority of Building a capable and developmental State advocates the following:

• Staff at all levels have the authority, experience, competence and support they need to do their jobs

National Outcome 12 that deals with an efficient and development oriented public service targets the following outputs:

- Business processes, systems, decision rights and accountability management
- The institutional capacity and effectiveness of municipalities is increased
- Clean, responsive and accountable administration

This strategic objective responds to the institutional priority issues that relate to training and development that will ensure a responsive and performing workforce and resources that will create a customer-focused, friendly and helpful working environment. The municipality must attract and retain skilled personnel and provide WSP & skills audit related training in support of the strategic intent of the municipality.

The outcome to be achieved through this strategic objective is an effective and efficient workforce focused on service delivery.

The following projects/initiatives will assist the successful implementation of this strategic objective:

• Conduct skills needs audits and align it to the WSP

- Filling of all critical positions
- Conduct an employee satisfaction survey
- Develop employee retention strategy
- Provide qualified professional counselling with respect to the Employment Assistance Programme

The following programmes are linked to the above strategic objective:

- Institutional Development
- Workplace Health, Safety and EAP
- Labour Relations

INSTITUTIONAL DEVELOPMENT:

Programme/Function	Institutional Development
Programme Objective Statement (SMART)	Improved efficiency and effectiveness of the municipal administration by capacitating existing and new staff
Programme Objective Outcome	Capacitated, motivated and effective staff
Short Term Strategies (1-2 Yrs.)	 Conduct organisational analysis Review the organisational structure and ensure alignment to IDP and organisational needs Complete employee job description, contract exercise Contribute towards addressing critical shortage of office accommodation Conduct skills needs audits and align it to the WSP Address salary disparities Address grading disparity between Councilors and Administrative staff Ensure filling of all critical positions in 2018/19 as per Council resolution Conduct an employee satisfaction survey to determine underlying reasons for poor work ethics Implement staff motivation measures Implement Employee Assistance Programme (EAP) Develop employee retention strategy and submit to Council for approval Develop Talent management strategy Review and update the Employment Equity Plan Develop a detailed Council Resolution register maintained by the chairman of the Portfolio Committee

	Conduct awareness campaign with respect to accepted dress code
Medium Term Strategies (3-4 Yrs.)	 Implementation of employment equity targets Maintain Short Term Strategies
Long term Strategies (5 Yrs. +)	Maintain Short Term Strategies

Project (A)	None

KPI's

Indicator	Review organisational structure and align to the IDP and Budget by 30 June 2019				
Annual Targets (5 years)	Year 1	Year 2	Year 3	Year 4	Year 5
Actual	1	1	1	1	1

Indicator	% of approved critical positions processed within three months on post being vacant (task 13 and above)				
Annual Targets (5 years)	Year 1	Year 2	Year 3	Year 4	Year 5
Actual	100%	100%	100%	100%	100%

	% of employees from previously disadvantaged groups appointed in the three highest levels of management as per the approved EE plan by the 30 June 2019 (GKPI)				
Annual Targets (5 years)	Year 1	Year 2	Year 3	Year 4	Year 5
Actual	100%	100%	100%	100%	100%

Indicator	% of budget spent implementing the Workplace Skills Plan by the 30 Jun 2019 (GKPI)				
Annual Targets (5 years)	Year 1	Year 2	Year 3	Year 4	Year 5
Actual	100%	100%	100%	100%	100%

Indicator	Conduct employee satisfaction survey by the 30 June 2019				
Annual Targets (5 years)	Year 1	Year 2	Year 3	Year 4	Year 5
Actual	1	N/A	N/A	1	N/A

WORKPLACE HEALTH, SAFETY & EAP:

Programme/Function	Workplace Health and Safety and EAP		
Programme Objective Statement (SMART)	Occupational health is concerned with the health and safety of employees at work. The aim of the programme is to promote a healthy, safe and legislative compliant work environment, and a healthy, active and productive worker		
Programme Objective Outcome	To improve the health and safety of the employees in compliance with OHS Act		
Short-Term Strategies (1-2 Yrs.)	 Appointment of safety representatives Retain & improve status quo in terms of the municipality's health and safety plan Submission of health and safety policy to Council for approval Promote health and safety in the workplace Provide professional counselling with respect to the Employment Assistance Programme 		
Medium-Term Strategies (3-4 Yrs.)	Maintain Short -Term Strategies		
Long-term Strategies (5 Yrs. +)	Maintain Short-Term Strategies		

Projects

Project (A)	

KPI's

In order to measure the contribution and progress made in achieving the abovementioned strategies incorporated within this programme, appropriate indicators and 3 year targets have been identified and will be incorporated in the 2018/19 SDBIP.

LABOUR RELATIONS:

Programme/Function	Labour Relations
3	To ensure fair and equitable labour practices are implemented and compliant with the applicable Labour legislations

Programme Objective Outcome	Fair and equitable labour practices		
Short-Term Strategies (1-2 Yrs.)	 To conduct training workshops on internal labour policies Follow up on resolutions of monthly LLF meetings Ensure implementation of approved labour relation policies and procedures 		
Medium-Term Strategies (3-4 Yrs.)	Maintain sound and effective labour practices		
Long-term Strategies (5 Yrs. +)	Maintain sound and effective labour practices		

Project (A)	

KPI's

In order to measure the contribution and progress made in achieving the abovementioned strategies incorporated within this programme, appropriate indicators and 3 year targets have been identified and will be incorporated in the 2019/20 SDBIP.

2.5 KPA 5: MUNICIPAL FINANCIAL VIABILITY AND MANAGEMENT

STRATEGIC GOAL: FINANCIAL VIABILITY

STRATEGIC OBJECTIVE: TO BECOME FINANCIALLY VIABLE

This goal relates directly to the National Outcome 9 which is: A responsive, accountable, effective and efficient local government system. Under this outcome, outputs 1 and 6: Administrative and financial capability as well as Implement a differentiated approach to municipal financing, planning and support relate directly to the goal under discussion. The following sub-outputs advocated that are relevant to Ephraim Mogale LM are as follows:

- The average monthly collection rate on billings to rise to 90%
- The percentage of municipalities under-spending on capex to be reduced from 63% to 30%
- The percentage of municipalities spending less than 5% of operational expenditure on repairs and maintenance to be reduced from 92% to 45%

The municipality needs to implement its revenue enhancement strategy to increase revenue generation and become less grant dependent and be in a financial position to fund infrastructure projects from own funds whilst building sufficient cash reserves.

The outcome to be achieved through this strategic objective is Increased generation of own revenue and sufficient reserves for investment into communities and reduced grant dependency.

The following key strategic projects/initiatives will assist the municipality to achieve this strategic objective:

- Implement Revenue enhancement strategy
- Increase revenue collection from 82% to 95% by 2021
- Appointment of competent human capital and build in house capacity
- Strict enforcement of SCM policy
- Develop BTO Standard Operating Procedure Manual
- Review and implement budget policy
- Capacity Building
- Develop cost containment policy

The following programmes are linked to this strategic objectives:

- Financial Reporting
- Financial Accounting (Revenue)
- Financial Accounting (Expenditure)
- Asset Management
- Budget Management
- Supply Chain Management
- Fleet Management

FINANCIAL REPORTING:

Programme/Function	Financial reporting		
Programme Objective Statement	To ensure submission of credible Annual Financial		
(SMART)	Statements (AFS) in each financial year as legislated		
Programme Objective Outcome	Improved compliance and obtain a Clean Audit opinion from		
	the office of the AG		
Short-Term Strategies (1-2 Yrs.)	• Appointment of a service provider for compilation of the AFS for (12 months)		
	Obtain an improved Audit opinion from the office of the AG		
Medium-Term Strategies (3-4 Yrs.)	Compile AFS bi-annually		
Long-term Strategies (5 Yrs. +)	Maintain Compilation of AFS bi-annually		
	Obtain a Clean Audit Opinion from the office of the AG		

Project (A): AFS compilation	

KPI's

In order to measure the contribution and progress made in achieving the abovementioned strategies, the following indicators and 5 year targets have been identified:

Indicator	Draft Annual Financial Statements (AFS) submitted on or before the 28 August 2019				
Annual Targets (5 years)	Year 1	Year 2	Year 3	Year 4	Year 5
Actual	1	1	1	1	1

	Number of quarterly section 52(d) MFMA reports submitted to Executive Mayor within legislative timeframes by the 30 June 2019				
Annual Targets (5 years)	Year 1	Year 2	Year 3	Year 4	Year 5
Actual	4	4	4	4	4

FINANCIAL ACCOUNTING (REVENUE):

Programme/Function	Revenue
Programme Objective Statement (SMART)	To enhance revenue collection from 82% to 95% by 2021
Programme Objective Outcome	To reduce Grant dependency and maintain a positive cash-flow
Short-Term Strategies (1-2 Yrs.)	Review and Implement Revenue Enhancement Strategy
	Implement Revenue Enhancement Strategy
	 Investigate and re-zone contentious properties to apply correct rate and tax tariffs
	 Investigate legality of identified suspect lease agreements with landowners
	Facilitate the review of rentals to be market related
	Perform Data Cleansing
	 Enforce collection of old debts through debt collection services (implement clause d (ii))
	Consider incentivising defaulting consumers

	1	
	•	Enforce collection from municipal employees and
		Councillors by implementing clause 15 of credit control
		and debt collection policy.
	•	Enforce collection from Government Sector through
		participation in IGR Forums
	•	Produce supplementary valuations; refer MFMA Circular
		89 in terms of reconciliation processes and optimizing revenue from property rates
	•	Enforcement of the by-laws through assigning law enforcement municipal team (bi-annually)
	•	Vat Review as a source of revenue contribution
	•	Improve stakeholder relationship management
	•	Implement billing process for villages willing to pay for waste collection services
Medium-Term Strategies (3-4 Yrs.)	•	Continue progressing all Short-Term Strategies
	•	Integrate the GIS with Financial system
Long-Term Strategies (5 Yrs. +)	•	Continue progressing all Short-Term Strategies
Long Term Sumogres (5 11s. 1)		Continue progressing an Short-Term Strategies

Project (A)		

KPI's

Indicator	% outstanding se	outstanding service debtors to revenue by the 30 June 2019 (GKPI)				
Annual Targets (5 years)	Year 1	Year 2	Year 3	Year 4	Year 5	
Actual						

Indicator	% Debt coverage	Debt coverage ratio by the 30 June 2019 (GKPI)				
Annual Targets (5 years)	Year 1	Year 2	Year 3	Year 4	Year 5	
Actual						

Indicator	Sumber of consultative meetings with Farmers Association by the 30 June 2019					
Annual Targets (5 years)	Year 1	Year 2	Year 3	Year 4	Year 5	

Actual	4	4	4	4	4

FINANCIAL ACCOUNTING (EXPENDITURE):

Programme/Function	Expenditure
Programme Objective Statement (SMART)	To ensure timeous processing of accurate invoices (within 30 days) and maintain positive cash flow reserves
Programme Objective Outcome	Sound Financial Liquidity and compliance with section 65 of the MFMA (eradication of fruitless and wasteful expenditure)
Short-Term Strategies (1-2 Yrs.)	 Maintain Invoice register Centralized submission of invoices to Finance Strict enforcement of SCM policy Enforce guidelines as per MFMA Circulars 70, 82 and 89 Ensure 100% spending of MIG to leverage additional funding from NT Ensure payment of creditors within 30 days as per legislation and President Ramaphosa's announcement
Medium-Term Strategies (3-4 Yrs.)	Continue progressing all Medium-Term Strategies
Long-term Strategies (5 Yrs. +)	Continue progressing all Medium-Term Strategies

Projects

Project (A):	Data Cleaning
	Debt Collection
	Consumer awareness
	VAT review
	Market related rental
	Supplementary valuation roll

KPI's

Indicator	Cost coverage ra	ost coverage ratio (GKPI) by the 30 June 2019				
Annual Targets (5 years)	Year 1	Year 2	Year 3	Year 4	Year 5	
Actual						

Indicator	% of approved (c	of approved (compliant) invoices paid within 30 days				
Annual Targets (5 years)	Year 1	Year 2	Year 3	Year 4	Year 5	
Actual	100%	100%	100%	100%	100%	

SUPPLY CHAIN MANAGEMENT:

Programme/Function	Supply Chain Management
Programme Objective Statement (SMART)	To effectively procure goods and services for the organization in a timely and cost effective manner in full compliance to legislative requirements
Programme Objective Outcome	Effective and efficient procurement of goods and services and improved compliance to required prescripts
Short Term Strategies (1-2 Yrs.)	 Review and enforce adherence to procurement plan Introduce Demand management plan Review SCM Standard Operating Procedure Manual Appoint additional Bid committee members with reference to subordinates below managers Strict enforcement of SCM Policy
Medium-Term Strategies (3-4 Yrs.)	Continue progressing Short-Term Strategies
Long-term Strategies (5 Yrs. +)	Continue progressing Short-Term Strategies

Projects

_		
Project (A)	Review SCM Standard Operating Procedure Manual	
1 10ject (11)	Review Selvi Standard Operating I rocedure Mandar	

KPI's

Indicator	% of Bids proces	of Bids processed in accordance with the procurement plan by 30 June 2019			
Annual Targets (5 years)	Year 1	Year 2	Year 3	Year 4	Year 5
Actual					

Indicator	6 reduction in the category of Irregular expenditure by 30 June 2019				
Annual Targets (5 years)	Year 1	Year 2	Year 3	Year 4	Year 5
Actual					

ASSET MANAGEMENT:

Programme/Function	Asset Management			
Programme Objective Statement (SMART)	To manage, maintain and safeguard the municipal asset register as per legislative requirements			
Programme Objective Outcome	A GRAP Compliant asset register			
Short-Term Strategies (1-2 Yrs.)	 Capacitating with intensive training of asset management unit Training on GRAP updates Develop Asset management policy Ensure all AG management issues are resolved Ensure Asset register is GRAP compliant 			
Medium-Term Strategies (3-4 Yrs.)	Maintain Short-Term Strategies			
Long-term Strategies (5 Yrs. +)	Maintain Short-Term Strategies			

Projects

Project (A)	Conversion of manual register in to the asset module

KPI's

In order to measure the contribution and progress made in achieving the abovementioned strategies, the following indicators and 5 year targets have been identified:

Indicator	Annual submission of the asset verification report to the MM by 30 Sept 2018				
Annual Targets (5 years)	Year 1	Year 2	Year 3	Year 4	Year 5
Actual	1	1	1	1	1

BUDGET MANAGEMENT:

Programme/Function	Budget Management
Programme Objective Statement (SMART)	To effectively manage the operational and capital spending patterns in line with budget mandates and projected cash flow requirements
Programme Objective Outcome	Financial Liquidity
Short-Term Strategies (1-2 Yrs.)	 Alignment of sub-systems to mSCOA Version 6.3 of the mSCOA chart to be used for the development of the 2018/19 MTREF Review and implement budget policy

		All Capital projects included in budget to be cash backed
	•	Alignment of budget to IDP
	•	Adherence to approved budget/IDP flow process plan
	•	Determine threshold of R&M budget, currently 3%
	•	Develop cost containment policy
Medium-Term Strategies (3-4 Yrs.)	•	Maintain Short-Term strategies
Long-term Strategies (5 Yrs. +)	•	Maintain Short-Term strategies

Project (A)	

KPI's

In order to measure the contribution and progress made in achieving the abovementioned strategies, the following indicators and 5 year targets have been identified:

Indicator	Submission of MTRE Budget to Council for approval by the 31 May 2019					
Annual Targets (5 years)	Year 1	Year 2	Year 3	Year 4	Year 5	
Actual	1	1	1	1	1	

FLEET MANAGEMENT:

Programme/Function	Fleet Management		
Programme Objective (SMART)	To ensure optimum availability of municipal vehicles in a cost effective manner		
Programme Objective Outcome	Optimum availability of municipal vehicles		
Short-Term Strategies (1-2 Yrs.)	 Determine departmental responsibility for this function Develop Fleet Management/ Maintenance Plan Reduce turnaround time for repairs to one week Ensure vehicle service cycles are adhered too Install Fleet tracking monitoring system per vehicle Upgrade fleet management policy and procedure manual 		
Medium-Term Strategies (3-4 Yrs.)	Maintain Short-Term Strategies		
Long-Term Strategies (5 Yrs. +)	Maintain Short-Term Strategies		

Projects

Project (A)	Develop Fleet Management / Maintenance Plan

KPI's

Indicator	% availability of municipal fleet vehicles				
Annual Targets (5 years)	Year 1	Year 2	Year 3	Year 4	Year 5
Actual	90%	90%	100%	100%	100%

2.6 KPA 6: GOOD GOVERNANCE AND PUBLIC PARTICIPATION

STRATEGIC GOAL: SOUND GOVERNANCE PRACTICES

STRATEGIC OBJECTIVE: TO CREATE A CULTURE OF ACCOUNTABILITY AND TRANSPARENCY

Related to this strategic objective are the following NDP priorities:

- Reforming the public service
- A public service immersed in the development agenda but insulated from undue political interference.
- A State that is capable of playing a developmental and transformative role
- Relations between national, provincial and local government are improved through a more proactive approach to managing the intergovernmental system
- A corruption-free society, a high adherence to ethics throughout society and a government that is accountable to its people
- Transforming society and uniting the country

In light of the abovementioned priorities, the NDP states that a plan is only as credible as its delivery mechanism is viable. A capable State is an essential precondition for South Africa's development it does not materialise by decree, nor can it be legislated or created from conference resolutions. It has to be painstakingly built, brick by brick, institution by institution, and sustained and rejuvenated over time. It requires leadership, sound policies, skilled managers and workers, clear lines of accountability, appropriate systems and consistent and fair application of rules.

High corruption levels frustrate society's ability to operate fairly and efficiently and the State's ability to deliver on its development mandate, therefore political will is essential to combat the scourge of corruption. The fight against corruption has to be fought on three fronts: deterrence, prevention and education. The social dimension of corruption can only be tackled by focusing on values, through education. International experience shows that with political will and sustained application of the right strategies, corruption can be significantly reduced and public trust restored.

National Outcome 12 deals with an efficient and development oriented public service targets the following outputs:

- Business processes, systems, decision rights and accountability management
- The institutional capacity and effectiveness of municipalities is increased
- Clean, responsive and accountable administration

This strategic objective responds to the institutional priority issue that relates to internal controls. This means improved and effective enforcement of internal controls and systems. Increased engagement with relevant sectoral stakeholders and communities. Empowering communities to become actively involved in public participation processes. Improved turnaround time and adherence to service delivery standards.

The outcome to be achieved through this strategic objective is sound governance through effective oversight.

The following projects / initiatives will assist successful implementation of this strategic objective:

- Intense anti-fraud and corruption campaign
- Implement an internal fraud deterrent control system
- Strict enforcement of SCM policy
- Obtain an Unqualified opinion from the office of the Auditor General
- Capacitate Ward committee members
- Implementation of an automated performance management system
- Establish a Customer Relations Section and Care Desk Facility
- Conduct a community satisfaction survey

Programmes linked to this strategic goal are:

- Audit
- Enterprise Risk Management
- Municipal Security Services
- IDP Development
- Performance Management
- ICT
- Communications
- Good Governance and Oversight
- Legal Services
- Policies
- By-laws
- Records Management
- Customer / Stakeholder Management
- Public Participation
- Indigents
- Transversal Special Programmes

INTERNAL AUDIT:

Programme/Function	Internal Audit
Programme Objective Statement (SMART)	To provide municipality with value adding internal audit assurance and consulting services
	To improve audit opinion of the municipality

	• ′	To provide sound oversight function over the governance and
		financial processes of the municipality
Programme Objective Outcome	•	Improved organization's governance through effective &
		efficient internal control system
Short Term Strategies (1-2 Yrs.)	•	Capacitate internal audit unit with additional staff
	•]	Ensure implementations of AG recommendations through the
		Audit Technical Committee
	•]	Provide pre-requisite support to the audit and performance
		Committee
	• (Conduct an external quality assessment readiness
Medium Term Strategies (3-4 Yrs.)	• ;	Strengthen the Audit & Performance Committee by striking a
		good combination of expertise
	•	Conduct an external quality assessment
	•	Maintain Short-Term Strategies
Long term Strategies (5 Yrs. +)	•]	Maintain Medium Term Strategies

Project (A)	

KPI's

In order to measure the contribution and progress made in achieving the abovementioned strategies, the following indicators and 5 year targets have been identified:

	% of auditor general matters resolved as per the approved Audit Action plan by 30 June 2020 (Total organisation)				
Annual Targets (5 years)	Year 1	Year 2	Year 3	Year 4	Year 5
Actual	100%	100%	100%	100%	100%

ENTERPRISE RISK MANAGEMENT:

Programme/Function	Enterprise Risk Management
Programme Objective Statement (SMART)	• To have a risk management system at optimized maturity level by 2021
	To build a corporate environment that is zero tolerant to fraud and corruption
	• To ensure provision of comprehensive, efficient and cost- effective security services
	Improved management of risks to seize opportunities related to the achievement of their objectives
Short Term Strategies Statement (1-2 Yrs.)	 Training of Risk Committee members and departmental risk champions Awareness campaigns on risk management activities

	Develop Business continuity plan
	Intense anti-fraud and corruption campaign
	Establishment of Municipal Anti-fraud and corruption
	hotline
	Develop Consequence management procedure manual
	(With legal services)
Medium Term Strategies (3-4 Yrs.)	Maintain Short-Term Strategies
Long term Strategies (5 Yrs. +)	Maintain Short-Term Strategies
	-

Project (A)	

KPI's

In order to measure the contribution and progress made in achieving the abovementioned strategies, the following indicators and 5 year targets have been identified:

Indicator	% execution of Risk management plan within prescribed timeframes per quarter (Total organisation)				
Annual Targets (5 years)	Year 1	Year 2	Year 3	Year 4	Year 5
Actual	100%	100%	100%	100%	100%

MUNICIPAL SECURITY SYSTEMS:

Programme/Function	Municipal Security Services
Programme Objective Statement (SMART)	Security services identify risks and serve as a deterrent to perceived criminal threats whilst providing for the safeguarding of property, assets and employees
Programme Objective Outcome	To safeguarding property, assets and employees
Short Term Strategies Statement (1-2 Yrs.)	 Implement the Security Upgrade plan Expansion of EPWP Security program in preparation of a cost reduction strategy Upgrade internal security arrangements
Long term Strategies (5 Yrs. +)	Maintain Medium Term Strategies

Projects

1100000	
Project (A)	EPWP Security program
Project (B)	Upgrade internal municipal security arrangements

KPI's

In order to measure the contribution and progress made in achieving the abovementioned strategies incorporated within this programme, appropriate indicators and 3 year targets have been identified and will be incorporated in the 2018/19 SDBIP.

LEGAL SERVICES:

Programme/Function	Legal Services
Programme Objective Statement (SMART)	To provide legal support to all departments and mitigation of legal risks
Programme Objective Outcome	Compliance to all applicable legislation and ensure that all formal contracts, legal documents are drawn up as prescribed
Short-Term Strategies (1-2 Yrs.)	 Ensure all municipal activities are legally compliant Ensure timelines with respect to processing of legal documents are adhered to Investigate legality of identified suspect various lease documents Avoid unnecessary litigation cases
Medium-Term Strategies (3-4 Yrs.)	Maintain Short-Term Strategies
Long-term Strategies (5 Yrs. +)	Maintain Short-Term Strategies

Projects

Project (A)	

KPI's

In order to measure the contribution and progress made in achieving the abovementioned strategies incorporated within this programme, appropriate indicators and 3 year targets have been identified and will be incorporated in the 2019/20 SDBIP

POLICIES:

Programme/Function	Policies
Programme Objective Statement (SMART)	To give guidance, advice and support with respect to the procedures that govern the daily work activities of the institution and employees of the organisation
Programme Objective Outcome	Ensure that all existing policies are reviewed and updated on an annual basis to reflect the current status quo and new policies developed as appropriate.
Short-Term Strategies (1-2 Yrs.)	 Ensure that policies exist for all processes/ activities in the municipality Review all existing policies and amend as appropriate Develop new policies as appropriate Provide access to all approved policies to all staff Ensure amended/new policies are communicated to staff

	 Conduct awareness campaign in terms of the implementation of all policies
Medium-Term Strategies (3-4 Yrs.)	Maintain Short-Term strategies
Long-term Strategies (5 Yrs. +)	Maintain Short-Term strategies

Project (A)	

KPI's

In order to measure the contribution and progress made in achieving the abovementioned strategies, the following indicators and 5 year targets have been identified:

Indicator	Number of new / reviewed policies adopted by Council by 30 Jun 2019				
Annual Targets (5 years)	Year 1	Year 2	Year 3	Year 4	Year 5
Actual					

INFORMATION COMMUNICATION TECHNOLOGY (ICT):

Programme/Function	ICT
Programme Objective Statement (SMART)	Integration of computer and network hardware, software which enable users to access, store, transmit, manipulate information
Programme Objective Outcome	Implementation of effective ICT systems and availability of secured information and data
Short-Term Strategies (1-2 Yrs.)	 Implementation of 3 Year ICT master systems plan Secure adequate funding to support ICT projects Evaluate implication of separating the Communication unit from ICT Maintain software and hardware to keep abreast with developing technology Review & implementation of Disaster Recovery Plan (DRP) Provision of access to Wifi by the community Conduct basic computer training for employees Conduct survey of employees laptops
Medium-Term Strategies (3-4 Yrs.)	Maintain Short-Term strategies
Long-Term Strategies (5 Yrs. +)	Maintain Short-Term strategies

Project (A)	ICT Master System Plan
Project (B)	Email Server Upgrade
Project (C)	Install Wifi in all Wards

KPI's

In order to measure the contribution and progress made in achieving the abovementioned strategies, the following indicators and 5 year targets have been identified:

Indicator	% availability of ICT network services				
Annual Targets (5 years)	Year 1	Year 2	Year 3	Year 4	Year 5
Actual					

COMMUNICATIONS:

Programme/Function	Communications	
Programme Objective Statement (SMART)	Communication with the organization will be used for a wide variety of activities including, but not limited to: strategic communications planning, media relations, public relations (which can include social media, broadcast and written communications, and more), brand management, reputation management, speech-writing, customer-client relations, and internal/employee communications	
Programme Objective Outcome	Effective dissemination of municipal information.	
Short-Term Strategies (1-2 Yrs.)	Implement Communication strategy	
	 Improve departmental submissions of information for the website content 	
	 Conduct awareness campaign with respect to the approved Communication Strategy 	
	• Review & Implement of Business Continuity Plan (BCP)	
	• Rebrand the municipality with the assistance of an external communication specialist	
	 Promote municipal achievements through available media platforms 	
	• Improvement of internal & external communication eg: through newsletters, radio, website & social media	
	Media relations	
	Consider merits of introducing an alternate ethnic language	
Medium-Term Strategies (3-4 Yrs.)	Maintain Short-Term strategies	
Long-Term Strategies (5 Yrs. +)	Maintain Short-Term strategies	

Project (A)	

KPI's

In order to measure the contribution and progress made in achieving the abovementioned strategies incorporated within this programme, appropriate indicators and 3 year targets have been identified and will be incorporated in the 2019/20 SDBIP.

BY-LAWS:

Programme/Function	By-laws
Programme Objective Statement (SMART)	To enforce by-laws of the municipalities
Programme Objective Outcome	Effective By-law enforcement
Short-Term Strategies (1-2 Yrs.)	 Timeous gazetting of-all By-Laws Develop new By-laws as appropriate Enforcement of By-laws Monitor development of By-law with respect to Hawker management control
Medium-Term Strategies (3-4 Yrs.)	Maintain Short-Term Strategies
Long-Term Strategies (5 Yrs. +)	Maintain Short-Term Strategies

Projects

Project (A)	
-------------	--

KPI's

In order to measure the contribution and progress made in achieving the abovementioned strategies incorporated within this programme, appropriate indicators and 3 year targets have been identified and will be incorporated in the 2019/20 SDBIP.

GOOD GOVERNANCE AND OVERSIGHT:

Programme/Function	Good Governance and Oversight
Programme Objective (SMART)	To provide transparency and openness in the daily administration of the Institution for the benefit of all stakeholders. To create a culture of accountability and transparency as per the National Development Plan (NDP) priorities of
Programme Objective Outcome	 Reforming the public service Fighting corruption Transforming society and uniting the country An accountable and transparent administration through effective oversight

Short-Term Strategies (1-2 Yrs.)	Develop sound business processes, policies, systems and accountable manavgement Capacitate all leels of management in sound governance practices Ensure departments resolve all AG management issues Obtain an Unqualified Audit Opinion from the Office of the
	AG Functional oversight committees must be in place, e.g. Audit committee and Municipal Public Accounts Committees (MPAC) Clear delineation of roles and responsibilities between key leadership structures
Medium-Term Strategies (3-4 Yrs.)	Obtain a Clean Audit Opinion from the Office of the AG Maintain Short-Term Strategies
Long-Term Strategies (5 Yrs. +)	Maintain Medium Term Strategies

Project (A)	

KPI's

Indicator	Submission of Draft Final consolidated Annual Report to Council on or before 28 January 2020				
Annual Targets (5 years)	Year 1	Year 2	Year 3	Year 4	Year 5
Actual	1	1	1	1	1

Indicator	Obtain a Qualified Auditor General opinion for the 2017/18 financial year				
Annual Targets (5 years)	Year 1	Year 2	Year 3	Year 4	Year 5
Actual	Qualified	Unqualified	Clean Audit	Clean Audit	Clean Audit

PUBLIC PARTICIPATION:

Programme/Function	Public Participation			
Programme Objective Statement (SMART) Programme Objective Outcome	To implement responsive and accountable processes with the community. Improved public confidence			
Short-Term Strategies (1-2 Yrs.)	 Community engagement (Mayoral Imbizos, IDP processes, Annual Report) Empower Ward committee structures Establish effective Ward committee structures, with monthly meetings supported by respective Ward Councilors. Obtain legal opinion & Council authority for Ward Councilors to endorse "proof of residence" forms Establish appropriate Forums and schedule monthly departmental meetings with Portfolio Committees. Capacitate Ward committee members. Implement quarterly Ward operational plans Utilise the Community Development Workers (CDWs), Ward committees and Councilors to communicate project progress. 			
Medium-Term Strategies (3-4 Yrs.)	Maintain Short-Term Strategies			
Long-Term Strategies (5 Yrs. +)	Maintain Short-Term Strategies			

Projects

Project (A)	
-------------	--

KPI's

Indicator	Number of Public Participation Programs held by 30 June 2019				
Annual Targets (5 years)	Year 1	Year 2	Year 3	Year 4	Year 5
Actual					

Indicator	% of Ward operational plans submitted to Council per annum				
Annual Targets (5 years)	Year 1	Year 2	Year 3	Year 4	Year 5
Actual					

CUSTOMER/STAKEHOLDER RELATIONSHIP MANAGEMENT:

Programme/Function	Customer/Stakeholder Relationship Management		
Programme Objective Statement (SMART)	Create positive relationships with all relevant stakeholders hrough the appropriate management of their expectations and agreed objectives to strengthen participatory governance within the community		
Programme Objective Outcome	Support an organization's strategic objectives by interpreting and influencing both the external and internal environment		
Short-Term Strategies (1-2 Yrs.)	 Improve channels of communication internally and with the public using all available mediums, alternate media, newspapers etc., Train all employees in the principles of Batho Pele. Establish a Customer Relations Section and Care Desk Facility Conduct community satisfaction surveys at least every year Re-evaluate IGR and District Forum functionality Align municipal Calendar of Events with Provincial Corporate Diary Finalize HIV/AIDS policy and ensure it aligns to the National Youth strategy guidelines 		
Medium-Term Strategies (3-4 Yrs.)	Maintain Short-Term strategies		

Projects

Project (A)	Conduct community satisfaction survey
Project (B)	Establish a Customer Relations Section and Care Desk Facility

KPI's

In order to measure the contribution and progress made in achieving the abovementioned strategies, the following indicators and 5 year targets have been identified:

Indicator	Conduct annual Community Satisfaction Surveys by the 30 June 2019				
Annual Targets (5 years)	Year 1	Year 2	Year 3	Year 4	Year 5
Actual	1	1	1	1	1

IDP DEVELOPMENT:

Programme/Function	IDP Development
Programme Objective Statement	The Local Government Municipal Systems Act (MSA) No.32 of
(SMART)	2000 as amended, and other relevant supplementary legislative
	and policy frameworks require that local government structures

	prepare Integrated Development Plans (IDPs). In compliance with the relevant legislation		
Programme Objective Outcome	To provide the strategic framework that guides the municipality's planning and budgeting over the course of a political term to address the needs of the community within acceptable budget parameters		
Short-Term Strategies (1-2 Yrs.)	 Ensure that all phases of the development of the IDP are aligned to legislation and the approved IDP/Budget/Performance Process Plan Compliance to COGHSTA IDP guidelines Review the IDP annually taking cognizance of budget and internal/ external factors according to approved Process Plan Ensure that the strategic mandate (intent) of the IDP is effectively delivered through the mechanism of the SDBIP Effective communication to the community through Public Participation 		
Medium-Term Strategies (3-4 Yrs.)	Maintain-Short Term Strategies		
Long term Strategies (5 Yrs. +)	Maintain-Short Term Strategies		

Project (A)	IDP Annual Strategic Lekgotla

KPI's

In order to measure the contribution and progress made in achieving the abovementioned strategies, the following indicators and 5 year targets have been identified:

Indicator	Final IDP tabled and approved by Council by the 31 May 2020				
Annual Targets (5 years)	Year 1	Year 2	Year 3	Year 4	Year 5
Actual	1	1	1	1	1

PERFORMANCE MANAGEMENT:

Programme/Function	Performance Management
Programme Objective Statement (SMART)	Monitoring and evaluation of the organization's implementation of its strategic objectives, programmes and projects in line with the approved IDP through the SDBIP framework
Programme Objective Outcome	Improved organization efficiency and compliance with regard to Annual Audit on predetermined objectives
Short Term Strategies (1-2 Yrs.)	 Compliance to all relevant legislation and the Municipal PMS Framework Review PMS Framework

 Capacitation of all staff members in terms of PMS 	
•	Implementation of the automated Performance Management
	System
•	Maintain Short Term Strategies
•	Cascading of individual performance management to all
	employees
•	Maintain Short / Medium Term Strategies
	•

Project (A)	Implementation of the automated Performance Management System

KPI's

In order to measure the contribution and progress made in achieving the abovementioned strategies, the following indicators and 5 year targets have been identified:

Indicator	Final SDBIP approved by Executive Mayor within 28 days after approval of Budget				
Annual Targets (5 years)	Year 1	Year 2	Year 3	Year 4	Year 5
Actual	1	1	1	1	1

	Submission of Fi the 28 January 20		solidated Annua	al Report to Cour	ncil on or before
Annual Targets (5 years)	Year 1	Year 2	Year 3	Year 4	Year 5
Actual	1	1	1	1	1

Indicator	% of KPIs attain	ing organisation	al targets by 30	June 2020 (Tota	al organisation)
Annual Targets (5 years)	Year 1	Year 2	Year 3	Year 4	Year 5
Actual					

TRANSVERSAL SPECIAL PROGRAMMES:

Programme/Function	Transversal (Special) Programmes
Programme Objective Statement (SMART)	To comply with the National Outcomes 2 and 8 to achieve a long and healthy life for all South Africans as well as sustainable human settlements and improved quality of household life.
Programme Objective Outcome	To Improve the quality of life through addressing the needs of specific communities, women, elderly, youth, disabled, traditional healers, LGBT, pensioners and the marginalised
Short-Term Strategies (1-2 Yrs.)	Develop a Youth strategy

	Conduct awareness campaigns to combat identified social ills
	 Provide life skills and health education programmes to the youth
	 Provision of awareness campaigns conducted with respect to Children's Rights
	 Host events aimed at women, elderly, disabled, LGBT, traditional healers, and the marginalised
	 Host frequent moral regeneration meetings Solicit a more equitable allocation from the municipal budget to fund programmes and initiatives
Medium-Term Strategies (3-4 Yrs.)	Maintain Short-Term strategies
Long-Term Strategies (5 Yrs. +)	Maintain Short-Term strategies

Project (A)	Development of a Youth strategy

KPI's

In order to measure the contribution and progress made in achieving the abovementioned strategies, the following indicators and 5 year targets have been identified:

	Number of Trans with respect to G Jun 2020	1 0			
Annual Targets (5 years)	Year 1	Year 2	Year 3	Year 4	Year 5
Actual	4	4	4	4	4

INDIGENTS:

Programme/Function	Indigents
Programme Objective Statement (SMART)	To ensure that all qualifying indigent beneficiaries are registered to obtain free basic services
Programme Objective Outcome	Provision of free basic services to all qualifying Indigents
Short-Term Strategies (1-2 Yrs.)	 Conduct survey and re-validate the indigent register annually Conduct awareness campaign with respect to indigent benefits
Medium-Term Strategies (3-4 Yrs.)	 Review and update Indigent register Implement a rehabilitation programme to assist current indigents to exit and become financially self-sustainable
Long-term Strategies (5 Yrs. +)	Maintain Medium-Term Strategies

Projects

Project (A)	Validation of the Indigent register

KPI's

In order to measure the contribution and progress made in achieving the abovementioned strategies, the following indicators and 5 year targets have been identified:

Indicator	% of (indigents) 30 June 2019 (G		n access to free	basic electricity	services by the
Annual Targets (5 years)	Year 1	Year 2	Year 3	Year 4	Year 5
Actual	100%	100%	100%	100%	100%

RECORDS MANAGEMENT:

Programme/Function	Record keeping and management
Programme Objective Statement (SMART)	Systematic administration of records and documented information for its entire life cycle, from creation or receipt, classification, use, filing, retention, storage, to final disposition, for the purpose of maintaining and protecting memory/decisions of the institution in terms of National Archives and Records Services Act and related legislations.
Programme Objective Outcome	 Ability to maintain created, used and disposal of records to achieve efficient, transparent and accountable governance in terms of National Archives and Records Services Act, 1996 (Act 43 of 1996) and related legislations. Ability to provide historical record of the institutions operations and activities to facilitate sound decision-making. Minimised risks of poor decision-making arising from gaps in information and background.
Short-Term Strategies (1-2 Yrs.)	 Conduct continuous workshops for officials and Councilors on the importance of record keeping and management. Review the workflow chart (mail tracking) in the Records Office. Appoint and retain adequately trained personnel in Records office Establish a designated centralized secure Records storage facility
Medium-Term Strategies (3-4 Yrs.)	Maintain Short-Term Strategies.
Long-term Strategies (5 Yrs. +)	Maintain Short-Term Strategies.

Projects

Project (A)	Establish a designated centralized secure Records storage facility

KPI's

In order to measure the contribution and progress made in achieving the abovementioned strategies incorporated within this programme, appropriate indicators and 3 year targets have been identified and will be incorporated in the 2019/20 SDBIP.

CHAPTER 12 MUNICIPAL PROJECTS AND BUDGET SUMMARY

1. Municipal Projects and Budget Summary

Project	Project	Project	Project	Strategic	Outcome	Performance	Target	Medium To	erm Exper	diture Fra	mework		Fundi	Implem	EIA
No:	Name:	Description:	Location	Objective		Indicator		2020-21	2021- 22	2022- 2023	2023- 2024	2024- 2025	ng	entatio n Agent	
						KPA 1: SPATIAL RATIO	VAL								
SR01	Compliance with Town Planning Scheme regulations	To process land uses applications received.	EPMLM	To build Integrated human settlements	Rationally developed and sustainable integrated human	% of land use applications received and processed within 60 days as per the SPLUMA Act 16 of 2013	100%	R0.00	R0.00	R0.00	R0.00		Own	EPMLM	N/a
SR02	EPMLM Town Planning By- Laws	To ensure alignment to the Spatial Planning Land Use Management Act	EPMLM		settlements	Number of Town Planning related By- Laws/policies developed and gazetted	01	202 994.07	215 173.71	R0.00	R0.00		own	EPMLM	
SR03	Compliance with National Building Regulations	To ensure approval of building plans	EPMLM			% of buildings; constructed with approved plans, inspected within 5 days that comply with the National Building Regulations and Building Standards Amendments Act No 49 of 1995	100%	R0.00	R0.00	R0.00	R0.00		Own	EPMLM	
SR04	Maintenance of Municipal buildings	To maintain municipal buildings in a good condition.	EPMLM			Number of municipal buildings maintained as per the approved municipal maintenance plan	20	R0.00	R0.00	R0.00	R0.00		Own	EPMLM	
SR05	Housing	To maintain municipal houses in a good condition	EPMLM			Number of municipal houses to be maintained as per the requests received from the occupants by June 2020	8	56 180.00	59 550.80	R0.00	R0.00		Own	EPMLM	

Project	Project	Project	Project	Strategic	Outcome	Performance	Target	Medium Te	erm Expen	diture Fra	mework		Fundi	Implem	EIA
No:	Name:	Description:	Location	Objective		Indicator		2020-21	2021- 22	2022- 2023	2023- 2024	2024- 2025	ng	entatio n Agent	
SR06	Tenure Upgrading	To provide local communities with tenure rights through proclamation of settlements.	EPMLM	To build Integrated human settlements	Rationally developed and sustainable integrated human settlements	Township Proclamation/Registrat ion/ Deed	2	R650000	R0.00	R0.00	R0.00		Own	HDA/ COGHS TA	
SR07	Appropriate land use and integrated development	To ensure Land Use Awareness workshops held with Magoši	EPMLM			Number of Land Use Awareness workshops to held	4	56 180.00	59 550.80	R0.00	R0.00		own	EPMLM and COGST A	
SR08	The Partial Up-liftment of the Moratorium on the sale of Council Land	To uplift the Moratorium on the sale of council land partially at Marble hall Extension 4 industrial Area	EPMLM			Number of draft Policy on Sale and Disposal of Municipal Land to be approved by council	1 Land Alinatio n Policy	R0.00	R0.00	R0.00	R0.00		Own	EPMLM	
SR09	Review of SDF	To review Spatial Developmen t Framework and Implementati on in terms of the SPLUMA Act	EPMLM			Number of Reviewed EPMLM Spatial Development Framework submitted to Council by June 2019	1	R0.00	R0.00	R0.00	R0.00		Own	EPMLM	
SR10	Township Establishment	To provide local communities with tenure rights through proclamation	EPMLM			Number of sites demarcated	300	R459 000	R0.00	R0.00	R0.00		Own 0	EPMLM and COGHS TA	

Project	Project		Project	Strategic	Outcome	Performance	Target	Medium Te	rm Expen	diture Fra	mework		Fundi	Implem	EIA
No:	Name:	Description:	Location	Objective		Indicator		2020-21	2021- 22	2022- 2023	2023- 2024	2024- 2025	ng	entatio n Agent	
		of settlements.		To build Integrated	Rationally developed										
SR11	Human settlement	Allocation of RDP houses And Registration of housing beneficiaries	16 wards	human settlements	and sustainable integrated human settlements	Number of quarterly progress reports in terms of new housing units provided by CoGHSTA submitted to Council by June 2020	04 progres s reports (600 houses allocate d and register ed)	R 0 00	R0.00	R0.00	R0.00		Own	COGHS TA	
SR12	Precint plan						,	R300 000	R0.00	R0.00	R0.00		Own	EPMLM	
BS01	Transformer Maintenance and oil testing	To test and maintain the transformers	Marble Hall	To improve community well-being	Improved access to basic	# of transformers maintained	50 transfor mers	2,279,000	2,500,0 00	2,650,0 00	2 809,0 00	2 977 540	Own	EPMLM	
BS02	Ring Main Unit Maintenance	To maintain the ring main unit.	Marble Hall	through provision of accelerated service delivery	services	# of ring main units serviced	tested. 20 Ring main units serviced						Own	EPMLM	
BS03	Public Lighting- Inspection of streets lights	Inspection of streets lights	EPMLM			# of Street light fittings inspected	1092	593 600	593 600	629 216	666 968	706 987	Own	EPMLM	
BS04	Public Lighting- Maintenance of streets lights	Maintenance of streets lights	EPMLM			% of faulty Street light fittings repaired within 90 days.	100%						Own	EPMLM	
BS05	Public Lighting- Inspection of Mast lights	Inspection of Mast lights	EPMLM			# of Mast lights fittings inspected	531						Own	EPMLM	
BS06	Public Lighting-	Maintenance of Mast lights	EPMLM			% of Faulty Mast light fittings repaired within 90 days	100%						Own	EPMLM	

	Maintenance										
New	of Mast lights Energy Efficiency &Demand side Management	Retrofit public lighting	EPMLM		Number of light fittings replaced	150 light fittings replace d	4,000,000			Energy Efficie ncy and Dema nd Side Manag ement Grant	
New(B S/E11- 18/19)	Install RMU & Cable to connect Ext 5&6	Install RMU and cable to link Ext5&6	Marble Hall		Number of RMUs installed	1 RMU installed	930,000			Own	EP
New(B S/E13- 18/19)	Netwrok design software	Purchase network design software	EPMLM		Number of network design software packages purchased	1 network design software design package	80,000			Own	EP
New(B S/E14- 18/19)	Truck Mounted crane	Purchase crane for truck	EPMLM		Number of cranes purchased and installed	1 crane purchas ed and installed	600,000			Own	EPI
New	Tools (3 tool sets-boxes complete with tools)	Purchase 3 tool boxes with tools	EPMLM		Number of toolboxes with tools purchased	3 toolboxe s with tools purchas ed	50,000			Own	EPI
New	Industrial Substation Second Supply Phase 4 (cable)	Install new 11kV cable from OTK Substation to Industrial Substation	Marble Hall, Ext 4, Erf 148 to 878		Meter of new cable installed from stand 1007 to Ind substation	900met er of new cable installed		3,250,0 00		Own	EPN
New	Replace Minisubstation - Stand Sportfield	Replace minisubstatio n at Sportfield	Marble Hall, Ext 1, Remaind er 12JS		Number of minisubstation installed	1 minisub station installed	0	0	1,700,0 00	Own	EPN

BS07	Replace 30 meters	Replace 30 old meters	Marble Hall		# of electricity meters replaced	30 Electricit y meters replace d				200,0		Own	EPMLM
BS08	Replace streetlight wood poles at Mamphokgo 20	Replace 20 wood streetlight poles at Mamphokgo	Mampho kgo		# of wood streetlight poles replaced at Mamphokgo	20 wood poles replace d.	250,000	260,00 0	270,00 0	0			EPMLM
3S09	Replace Streetlight wood poles at Mmotwaneng 20	Replace 20 wood streetlight poles at Mmotwanen	Mmotwa neng		Number of wood poles replaced.	20 wood streetlig ht poles replace d	250,000	260,00 0	270,00 0	300,0 00		Own	EPMLM
3S10	Upgrade Municipal ESKOM Supply	Increase the current 7.5MVA ESKOM supply to 10MVA	Marble Hall, Ext1, ESKOM Main substatio		MVA Capacity from ESKOM	10MVA supply from Eskom	2,000,000	3,000,0 00	3 000 000	3 000 000	3 000 000	Own	EPMLM/ ESKOM
3S12	Industrial substation Second Supply Phase 3 (Cable OTK to Ind sub)	Install new 11kV cable from OTK Substation to Industrial Substation	Marble Hall, Ext 4, Erf 148 to 878		Meter of new cable installed from OTK substation	900met er of new cable installed	1,000,000	0	0	0		Own	EPMLM
3S13	Replace Minisubstation Erf 338 – 630kVA	Replace minisubstatio n at Erf338	Marble Hall, Ext 3, Stand 338, Mopanie Street		Number of minisubstation installed	1 minisub station installed	0	1 500 000	0	0		Own	EPMLM
BS14	Retrofit Mast light fittings - Leeufontein	Replace 1kW HPS fittings with 475W LED fittings	Leeufont ein		Number of mast light fittings replaced	36 fittings replace d	0	0	0	0	620 000	Own	EPMLM
SS15	Shelving for workshop (20)	Purchase 20 shelves for	Marble Hall		Number of shelves purchased	10 shelves	0	0	0	100 000	50 000	Own	EPMLM

		electrical stores	
6	Generator – corporate services 220kVA	Purchase of Generator 220Kva which includes (slab & roof, 25k, cable 15K)	Ephraim Mogale LM
	Xmas decorations- Marble Hall	Purchase and installation of Xmas lights	Marble Hall
3	Replace old PEX Cable ERF 749-754	Replace old 11kV PEX cable. ERF 749-754 Wistaria & Dahlia streets	Marble Hall, Ext 5, Stand 749 to 754, Wistaria & Dahlia Streets
	Replace old 35mm² PILC 11kV cable from Erf181 to 830	Replace old 35mm² PILC 11kV cable from Erf181 to 830	Marble Hall, Ext 3, Erf181 to 830
	Replace 11kV overhead line with cable Industrial street.	Replace overhead line with cable from OTK substation to portion 1229	Marble Hall, Ext 4, Portion 1229
	Replace Minisubstation Stand 749	Replace minisubstatio n at Stand 749	Marble Hall, Ext 5, Stand 749
	Retrofit Mast light fittings - Regae	Replace 1kW HPS fittings with 475W LED fittings	Regae

BS23	Generator for functions(Mobi le unit	Purchase of Generator - 100kVA (on	Ephraim Mogale		Number of generators on trailers purchased	1 generat or on a	0	0	400 000	0		Own	EPN
	100kVA(on trailer)	trailer)				trailer purchas ed							
BS24	High Mast light project (40m masts)	Construction and installation of six masts lights	Leeufont ein		Number of high mast lights installed	6 high mast lights installed	0	0	0	5,000		Own	EPM
3S25	New LDV with toolbox	New LDV with toolbox	New LDV with toolbox		Number of new LDV's with toolbox purchased	1 new LDV with toolbox purchas ed	0	500 000	600 000	0	0	Own	ЕРМІ
BS26	Extend streetlights in Ficus street	Extend the streetlight betweork in Ficus street	Marble Hall		Number of streetlights installed	18 streetlig hts installed	0	872 992	0	0		Own	EPML
BS28	Replace 6 wood poles on overhead line - Dump Site	Replace 6 wood electrical distribution poles at the Municipal Dump site supply line	EPMLM		Number of wood poles replaced	6 wood poles replace d at OH line	0	100	0	0		Own	EPML
BS29	Replace RMU Ext.5 stand 902 with SF6 RMU	Replace oil, fused, ring main unit with a SF6 circuit breaker.	Marble Hall, Ext 5, Erf 902		Number of ring main units replaced	1 ring main unit replace d.	0	0	0	650 000		Own	EPML
BS30	Replace old PEX 11kV cable from 713 to 561	Replace problematic old PEX cable	Marble Hall		Section of old PEX cable from stand 713 to minisubstation stand 561 with new cable	440met er of cable replace d	1 600 000	0	0	0	0	own	EPML
3S31	Upgrade Switching Station to SF6 Erf202	Upgrade Switching Station to SF6 Erf202	SF6 ERF202 Marble Hall		Number of switching stations upgraded	1 switchin g station	0	0	0	0	1 000 000	Own	EPML

						upgrade							
BS32	Replace ring main unit Ext.1, Stand 97 Emerald street with SF6	Replace oil, fused, ring main unit with a SF6 circuit breaker.	Marble Hall, Ext 1, Erf 97		Number of ring main units replaced	1 ring main unit replace d.	0	0	0	650 000	0	Own	EPMLM
BS33	Replace old PEX 11kV cable from 812 to 1/900	Replace old 70mm, 11kV PEX cable with new cable	Marble Hall, Ext 5		Meter of cable installed	250met er of cable installed	0	0	880,00 0	0	0	Own	EPMLM
BS34	Replace old 35mm² PILC 11kV cable from Erf423 to 381	Replace old 35mm² PILC 11kV cable from Erf423 to 381	Marble Hall from Erf423 to 381		Meter of cable installed	380 meter cable installed	0	0	1,500,0 00	0		Own	EPMLM
BS35	New minisubstation -Densification	Install a new bigger minisubstatio	Marble Hall, Ext 5, Erf 561		Number of minisubstations installed	1 minisub station	0	0	0	1 000 000		own	EPMLM
BS36	Mast repair /retrofit/Energy efficiency Rathoke	Mast repair /retrofit/Ener gy efficiency	Rathoke		Number of mast light fittings replaced	30 fittings replace d	0	0	00	0	750 000	Own	EPMLM
BS37	High Mast light project (6 x 40m masts)	Construction and installation of six masts lights	Matlala- a- Ramoshe bo		Number of high mast lights installed	6 high mast lights installed	0	0	0	0	5 000 000	Own	EPMLM
BS39	Minisubstation Stand 456 Iris Street	Replace Minisubstatio n at Stand 456	Marble Hall, Ext 5, Stand 456		Number of minisubstations replaced	1 minisub station replace d	0	0	0	1,000		Own	EPMLM
BS40	Mast light project (6 masts)	Construction and installation of six masts lights	Phetwan e		Number of high mast lights installed	6 high mast lights installed	0	0	0	5,100 ,000		Own	EPMLM
BS41	Extend 11kV cable from	Extend 11kV	Marble Hall, Ext		Meter of cable installed	750met er of	0	0	0	0	2,500 ,000	own	EPMLM

	portion 1232 to Erf 862	portion 1232 to Erf 862	4, portion 1232 to erf 862			cable installed							
642	Smart metering project Phase 1	Installation of Smart meters at high consumption residential customers	Marble Hall, Ext 3 & 5		Number of meters installed	200met ers installed	0	0	0	0	1,000	Own	E
S43	Transformer Replacement 500kVA – Portion 151	Replace faulty 500kVA transformer	Marble Hall, Portion 151, Ext 4		Number of transformers replaced	1 transfor mer replace d	0	0	0	650,0 00		Own	E
S44	Replace Minisubstation Stand 1028	Replace minisubstatio n	Marble Hall, Ext 1 or 5, Stand 1028		Number of minisubstation installed	1 minisub station installed	0	1,500,0 00	0	0		Own	E
S45	Replace ring main unit Ext.4, Stand 991, Emerald street with SF6	Replace oil, fused, ring main unit with a SF6 circuit breaker.	Marble Hall, Ext 4, Erf 991		Number of ring main units replaced	1 ring main unit replace d.	0	0	0	850,0 00		own	Ef
3S46	Crane Truck	Purchasing of a Crane Truck			Number of crane trucks purchased	1 crane truck purchas ed	0	0	0	0	2 000 000	Own	EF
BS47	New stands	Replace Overhead line with cable Erf 991 to Erf 939 (400m)	New stands(M arble hall)		Number of minisubstations installed and meter of cable installed	1 minisub station installed and 1300me ter of cable installed	0	0	0	1,500		Own	EF
BS48	Matseding Highmast	Construction and installation of masts lights	Matsedin g		Number of high mast lights installed	5 high masts installed	0	0	0	600,0		Own	EF

BS49	Replace Overhead line with cable Erf 991 to Erf 939 (400m)	Replace Overhead line with cable Erf 991 to Erf 939 (400m)	New stands (Marble hall)		Meter of cable installed	400met er cable installed	0	0	0	1,200	Own	EPMLM	
BS50	New stands	Replace Overhead line with cable Erf 991 to Erf 939 (400m)	New stands(M arble hall)		Number of minisubstations installed and meter of cable installed	1 minisub station installed and 1300me ter of cable installed	0	0	0	5,400 ,000	Own	EPMLM	
BS52	Replace wired & 1 st generation prepaid meters with wireless meters(100)	Replace wire communicati on & 1st generation prepaid meters in Ext 6 with new wireless meters	EPMLM		Number of prepaid meters replaced	100 Prepaid meters replace d	0	0	300	300	Own	EPMLM	
BS52	Makgatle B & A community hall	Construction of a community hall	Makgatle		No of hall Constructed	1	R0.00	R0.00	R0.00	0.00	Own	EPMLM	Х
BS53	Mabitsi Sportsfield	construction of multi- purpose sports field	Mabitsi		No of Multi-purpose sports field constructed	1	R0.00	R 0 00	R0.00	0.00	Own	EPMLM	X
BS54	Leeuwfontein Sports Facility	Construction of Multi- Purpose Sports Fields	Leeuwfo ntein		No of Multi-purpose sports field constructed	1 Multi- purpose sport field	R2500 00000.00	R 0 00	R0.00	0.00	own	EPMLM	X
BS55	Rakgwadi community hall	Construction of a Community Hall	Rakgwad i		No of Multi-purpose sports field constructed	1	R0.00	R 0 00	R0.00	0.00	Own	EPMLM	Х
BS56	Mogalatsane/ Phetwane Community Hall	Construction of a Community hall	Mogalats ane/Phet wane		No of Multi-purpose sports field constructed	1	R0.00	R0.00	R0.00	0.00	MIG	EPMLM	Х

BS57	Stormwater Ext:6	Construction of Stormwater	marble hall X6		Km of storm-water constructed	0.5km of stormwa ter drain	R4 000 000	R0.00	R0.00	0.00		MIG	EPMLM	
		Control Structures				construc ted								
BS58	Manapyane Access Road Phase3	Upgrading from gravel to surfaced	Manapya ne		Km of roads to be upgraded		R0.00	R0.00	R0.00			MIG	EPMLM	>
BS59	Construction: N11 Dualisation	Repairing and expansion of the road	Marble Hall n11		No of T Junction upgraded	junction upgrade d	R0.00	R0.00	R0.00	R 10 0000 00	R12 0000 00	MIG	EPMLM	×
BS60	Rathoke internal street	Upgrading from gravel to surfaced	Rathoke		Km of roads to be upgraded	0.5km of road upgrade d	R0.00	R0.00	R7 500 000	R7 500 000		MIG	EPMLM	×
BS61	Building of bridge Mathukuthela	Construction of a bridge	Mathukut hela		No of bridge to be constructed		R0.00	R0.00	R0.00			MIG	EPMLM	X
BS62	Rehabilitation of Leeuwfontein internal streets	rehabilitation of internal streets	Leeufont ein		Km of roads to be rehabilitated	0.5km of roads upgrade d	R4 000 000	R6 000 000	R3 500 000	R0.00	R0.00	MIG	EPMLM	X
BS63	Moganyaka Access Road	Upgrading from gravel to surfaced	Moganya ka		Km of roads to be upgraded	0.5km of road upgrade d	R0.00	R0.00	R0.00	R12 000 000	R10 000 000	MIG	EPMLM	Х
BS64	Malebitsa Internal Road	Upgrading from gravel to surfaced	Malebitsa		Km of roads to be upgraded	1.0km of roads upgrade d	R8 000 000	R4 000 000	R0.00			MIG	EPMLM	X
BS65	Ngwalemong Internal Streets	Upgrading from gravel to surfaced	Ngwalem ong		Km of roads to be upgraded	0.5km of roads upgrade d	R0.00	R0.00	R0.00			MIG	EPMLM	X
BS66	Mashemong/M ooihoek Internal Street	Upgrading from gravel to surfaced	Mashem ong/moih oek		Km of roads to be upgraded	1.0km of roads upgrade d	R7 600 000	R8 000 000	R0.00			MIG	EPMLM	X
BS67	Mamphokgo Sports Complex	Planning and Design for Mamphokgo	Mampho go		No of Sports complex constructed	0.5km of road upgrade d	R0.00	R0.00	R0.00			MIG	EPMLM	X

		Cnorto	
		Sports Complex	
	Vaalbank Access Road	Upgrading from gravel to surfaced	Vaalbank
)	Construction of Industria Road	Upgrading from gravel to surfaced	Obaro road(indu strial)
S70	Dichoeung Internal Streets	Construction of Dichoeung Internal Streets	Dichoeun g
71	Bomag Roller Equipment	Purchasing of Bomag Roller Equipment	Ephraim Mogale
72	Bomag roller (Walk behind)	Purchasing of Bomag Roller (Walk behind)	Ephraim Mogale
73	Dumper truck	Purchasing of a Dumper Truck	Ephraim Mogale
574	Mobile Toilets	Purchasing of Mobile Toilets	Ephraim Mogale
75	Saw Cutter	Purchasing of a Saw Cutter machine	Ephraim Mogale
376	Road and Stormwater Master Plan	Developmen t and Implementati on of Road and Stormwater Master Plan	Ephraim Mogale

677	Light Delivery Vehicles	Purchasing of Light Delivery Vehicles	Ephraim Mogale		No of light delivery vehicle purchased	1	R0	R100 000.00	R0.00		Own	EF
578	Backhoe loader	Purchasing of Backhoe Loader	Ephraim Mogale		No of backhoe loader purchased	1	R 0.00	R 1 250 000	R0.00		Own	EP
S79	Tipper Truck	Purchasing of Tipper Truck	Ephraim Mogale		No of Tipper trucks purchased	1	R 0 00	R 1000 000	R0.00		Own	EP
S80	Grader machinery	Purchasing of Grader machinery	Ephraim Mogale		No of motor grader purchased	1	R0.00	R 4 500 000.00	R0.00		Own	EP
3S81	Low Bed Truck	Purchasing of Low Bed Truck	Ephraim Mogale		No of backhoe loader purchased	1	R 0 00	R 0 00	R0.00		Own	EPI
3S82	Roller compactor	Purchasing of Roller Compactor	Ephraim Mogale		No of backhoe loader purchased	1	R 0.00	R 900 000	R0.00		Own	EPI
3S83	Mabitsi internal Road	Upgrading from gravel to tar	Mabitsi		Km of road to be upgraded	1.5km of road upgrade d	R1 000 000	R5 000 000	R5 000 000	R5 000 000	MIG	EPI
3S84	Regae bus route	Upgrading from gravel to tar	Regae		Km of road to be upgraded	0.5km of road upgrade d	R1 000 000	R8 000 000	R6 000 000		MIG	EPI
3S86	Mmakgatle Internal roads	Upgrading from gravel to tar	Mmakgat le		Km of road to be upgraded	1.0km of roads upgrade	R 8 000 000	R2 000 000	R0.00	R0.00	MIG	EPI
3S87	Elandskraal internal Streets	Upgrading from gravel to tar	Elandskr aal		Km of road to be upgraded	0.5km of road upgrade d	R0.00	R0.00	R0.00		MIG	EPI
BS88	Rehabilitation of Internal streets	Upgrading from gravel to tar	Marble Hall		Km of road to be upgraded	0.5km of road rehabilit ated	R0.00	R 0 00	R 0 00	R4 000 000	MIG	EPI
3S89	Building of low level bridge Moganyaka	DESIGN AND CONSTRUC TION OF	Moganya ka		No of low level bridge constructed		R 0 00	R 0 00	R 0 00	R2 000 000.0 0	MIG	EP

		THE											
	Driefontein to Malebitsa Tar Road	BRIDGE Upgrading from gravel to tar	Driefontei n to Malibitsa		Km of road to be upgraded		R0	R 0 00	R 0 00			MIG	EP
	Upgrading of Matilu to Puleng Road	Upgrading from gravel to tar	Matilu to Puleng		Km of road to be upgraded		R 0 00	R 0 00	R 0 00	R8 000 000		MIG	EP
,	Mbuzini internal Streets	Upgrading from gravel to tar	Mbuzini		Km of road to be upgraded		R 0.00	R 0.00	R 0 00	R10 000 000	R5 000 000	MIG	EP
94	Ga Masha internal Streets	Upgrading from gravel to tar	Ga- Masha		Km of road to be upgraded		R0.00	R0.00	R 0 00			MIG	EP
95	Morarela internal Streets	Upgrading from gravel to tar	Morarela		Km of road to be upgraded		R0.00	R0.00	R 6 000 000	R6 000 000	R6 000 000	MIG	EPI
96	Greenside bus route	Upgrading from gravel to tar	Greensid e		Km of road to be upgraded		R 0	R0	R0	R6 000 000	R6 000 000	MIG	EPI
97	Frischgewaard Internal Streets	Upgrading from gravel to tar	Frischge waard		Km of road to be upgraded		R0.00	R0.00	R 0 00	R6 000 000	R6 000 000	MIG	EPN
S98	Moomane Internal Streets	Upgrading from gravel to tar	Mooman e		Km of road to be upgraded		R 6 000 000.00	R 6 000 000.00	R 0 00	R6 000 000	R6 000 000	MIG	EPN
S99	Matlelerekeng to Rathoke Bus Route	Upgrading from gravel to tar	Matlerek eng to Rathoke		Km of road to be upgraded		R 0	R0	R 0 00	R10 000 000	R10 000 000	MIG	EPN
3100	Mogalatsane/p hetwane internal street	Upgrading from gravel to tar	Mogalats ane to Phetwan e		Km of road to be upgraded	1.2km of roads upgrade d	R7 900 100.00	R 6 000 000	R 0 00	R		RAL	EPN
S101	Rehabilitation of second streets	Maintenance of second street	Marbleha II		Kilometres of roads to be maintained	1km	R0.00	R0.00	R 0 00			MIG	EPN
S102	Rehabilitation of Tambotie streets	Maintenance of tambotie street	Marbleha II		Kilometres of roads to be maintained	1km	R0.00	R0.00	R 0 00		R1 424 214.0 0	MIG	EPN
S103	Resealing of Marblehall streets	Sealing of marblehll streets	Marbleha II		Kilometres of roads to be maintained	1km	R3 000 000.00	R0.00	R 0 00			MIG	EPI

BS104	replacement of 20 stormwater catchment	Replacemen t of stormwater	Marbleha II		Number of stormwater catchment concrete cover	20	R500 000	R0.00	R 0 00			Own	EPMLN
BS105	implementatio n of rmp :maintenance	Catchment					R0.00	R0.00	R 0 00			Own	EPMLM
BS106	of 4th avenue implementatio n of rmp :maintenance of akasia						R0.00	R0.00	R 0 00	R115, 068.0 0		Own	EPMLM
BS107	streets implementatio n of rmp :maintenance of delphinium						R0.00	R0.00	R 0 00	R2 022 095.0 0		Own	EPMLM
BS 108	streets implementatio n of rmp :maintenance of diamond						R158,247 .00	R0.00	R 0 00		R158, 247.0 0	Own	EPMLN
BS109	implementatio n of rmp :maintenance						R0.00	R0.00	R 0 00			Own	EPMLN
BS110	of 1st streets implementatio n of rmp :maintenance of ewoud						R0.00	R0.00	R 0 00	R12,0 96,83 8.00		Own	EPMLN
BS111	malan implementatio n of rmp :maintenance						R0.00	R0.00	R 0 00			Own	EPMLN
BS112	of ficus street Extension of GNT bus services	Extension of GNT bus services	All areas		Number of villages to be covered		R0.00	R0.00	R 0 00			Own	EPMLN
BS113	Transfer of Taxi Ranks to the Municipality	Fastrack the transfer of taxi ranks	EPMLM		Number of Taxi Ranks to be transferred		R0.00	R0.00	R 0 00			Own	EPMLN

BS114	Development of Integrated Transport Masterplan	Develop an Integrated Transport Masterplan	EPMLM			Number of Integrated Transport plan developed		-	-	R 0 00		Own	EPMLM	
BS115	Support to Parks; environment and Culture	Maintenance of Parks and environment	Marble Hall Leeufont ein Elandskr aal Regae Rathoke			-		R 675 000	R 700 000	R 0 00		Own	EPMLM	
BS116	Streets	Grading of roads	EPMLM			Kilometer of roads graded	1500km	2 500 000	R2 625 000	R 0 00		Own	EPMLM	
BS117	Streets	Repairing of base and surface patches	EPMLM			M² of base and surface patched	1300 m²						EPMLM	
BS118	Streets	Cleaning of stormwater structures	EPMLM			KM of stormwater drains and channels cleaned	52.7km						EPMLM	
BS119	Streets	Road marking	EPMLM			KM of surfaced roads marked	172 km	R314 700	329 000	R369 000	400 0 00.00		EPMLM	
BS120	Aerodrome	Maintenance of Marble Hall Aerodrome	EPMLM			Number of Aerodrome Maintained	1	R0.00	R100 000	R 0 00		Own	EPMLM	
SANITA	TION (REFUSE)													
BS121	Machinery and equipment	Procure bins and communal bins for refuse collection for the four villages/ Extension of refuse collection to villages to extend service	Regae, Dichoeun g Matlerek eng , Phetwan e	To improve community well-being through provision of accelerated service delivery	Improved access to basic services	Number of bins purchased	5	0.00	R 0 00	R 0 00		Own	EPMLM	

		delivery to communities										
BS122	Machinery and equipment	Formalizatio n of recycling to adhere to waste act	Marble Hall			Number of recycling equipment purchased	1	0	0	0	Own	EPMLM
BS123	Loosening of gravel at landfill site for maintenance	Covering of waste at landfill to comply with permit	Marble Hall			Number of plan to be developed for the loosening of gravel for covering	1	210,000.0	R 231000 .00	R25300 0.00	Own	EPMLM
BS124	Fencing of access road	Repair fencing at landfill to comply with permit	Marble Hall	To improve community well-being through provision of	Improved access to basic services	Number of metres of fencing repaired at the access road to landfill site	2 km	0.00	R 0 00	R 0 00	Own	EPMLM
BS125	Conduct external compliance audit on landfill site	External audit of Landfill site in line with legislation	Marble Hall	accelerated service delivery		External compliance audit on landfill site conducted	1	180 000.0	198000 .00	213840 .00	Own	EPMLM
BS126	Procure service provider for assessment of material needed and to procure service provider for cell development	New cell development at landfill site in line with legislation	Marble Hall			Number of cell development at the landfill site	1	0.00	R 0 00	R 0 00	Own	EPMLM
BS127	Installation of weighbridge	Provision of weighbridge in line with the waste act	Marble Hall			Number of weighbridge installed at the landfill site	1	0.00	R 0 00	R 0 00	Own	EPMLM
BS128	Built 2 new toilet blocks at identifies parks	Provision of ablution facilities at parks	Marble Hall			Number of toilet blocks built in parks	-	0.00	R 0 00	R 0 00	Own	EPMLM
BS129	Landscaping and greening project	Beautificatio n of Town in line with the	Marble Hall			Number of landscaping and greening project implemented	1	0,00	R 0 00	R 0 00	Own	EPMLM

		Landscaping Master plan										
BS130	Built one recreational facility	Provision of recreational facilities in Communities	Matlerek eng			Number of recreational facilities built	1	0.00	R 0 00	R 0 00	Own	EPMLM
BS131	Develop 2 parks with full facilities	Provision of parks in communities	Elandskr aal / Doornlaa gte			Number of parks developed	2	0.00	R 0 00	R 0 00	Own	EPMLM
BS132	Machinery& Equipment	To purchase new Machinery Tipper	Marble Hall			Number of tipper purchased	1	R 0 00	R 0 00	R 0 00	Own	EPMLM
BS133	Machinery& Equipment	Purchase of Lawnmower s and brushcutters	Marble Hall			Number of brushcutters purchased		0.00	R 0 00	R 0 00	Own	EPMLM
BS134	Implementatio n of Landscaping master plan	Landscaping	Marble Hall			Implementation of Plan		500 000.0	R 0 00	R 0 00	Own	EPMLM
CEMETE												
BS135	Fencing of cemeteries	Fencing of cemeteries	All wards	To improve community well-being	Improved access to basic	Number of cemeteries fenced with EPWP employees	6	680 000.0 0	734440 .00	793351 .00	Own	EPMLM
BS136	Building of toilets and storerooms at the new cemetery	Provision of facilities at Marble Hall new cemetery	Marble Hall	through provision of accelerated service delivery	services	Number of facilities built at new cemetery	1	0.00	R 0 00	R 0 00	Own	EPMLM
BS137	Library for Elandskraal	Provide library facilities to Elandskraal community	Elandskr aal			Number of libraries provided to Elandskraal	1	0.00	R 0 00	R 0 00	Own	EPMLM
BS138	Repair visually impaired equipment	Repair equipment in Library	Marble Hall			Number of visually impaired equipment repaired	1	0.00	R 0 00	R 0 00	Own	EPMLM
SAC												

BS139	Mayor's cup	To promote sport through Mayors cup	All wards	Improved social we being	Safe, healthy empowered communities	Number of mayors cup events held	1	241020.0 0	R 0 00	R 0 00	Own	EPMLM
BS140	Mayor marathon	To promote athletics through Mayors Marathon	All wards			Number of Marathon events held	1	0	R 0 00	R 0 00	Own	EPMLM
BS141	Heritage day celebration	To have local Heritage day celebrations	All wards			# of Heritage Day celebrations held	1	138108,4 8	0	R 0 00	Own	EPMLM
BS142	Diturupa	To have a successful Diturupa festival on 2 January 2018	Tsikanos hi			# of Cultural festival held	1	328608.0 0	R 0 00	R 0 00	Own	EPMLM
BS143	Beauty pageant events	To organize an Ephraim Mogale Beauty pageant	All wards			# of Beauty Pageant held events held		129883.9 2	R 0 00	R 0 00	Own	EPMLM
BS144	IMMSA MEMBERSHI P	Participation of officials in sport games	Local			Number of games participated in by employees	2	17,000.00	R 0 00	R 0 00	Own	EPMLM
BS145	Promotion of SAC	To enhance Club development	All wards			Number of club development federations supported		40500.00	R 42750. 00	R 45321. 00	Own	EPMLM
BS146	Resurfacing of Tennis Courts	To rehabilitate tennis court and maintenance of the surroundings	EPMLM			Number of tennis courts resurfaced	01	0.00	R 0 00	R 0 00	Own	EPMLM
BS147	Local indigenous games events	To held Indigenous games	All wards			Number of local indigenous games held		0.00	R 0 00	R 0 00	Own	EPMLM

TRAFFIC

BS148	Arrive alive	To conduct Arrive alive campaigns	Marble Hall	Improved social well- being	Safe, healthy empowered communities	Number of of road safety awareness / prevention campaigns scheduled and held	10	16296.00	17273. 00	18272. 00	Own	EPMLM
BS149	Purchasing of Traffic Vehicles	Purchasing of vehicles	Marble Hall			Number of traffic vehicles purchased	2	0.00	R 0 00	R 0 00	Own	EPMLM
BS150	Palisade fencing	Repair fence and vehicle gate at DLTC	Marble Hall			Number of meters of palisade fence installed	100	0.00	R 0 00	R 0 00	Own	EPMLM
BS151	New Entrance- Boom Gates	Installation of New entrance- boom gate	Marble Hall			Number of boom gates installed	01	0.00	R 0 00	R 0 00	Own	EPMLM
BS152	Extension of offices(cubicles)	Secure cashiers at DLTC	Marble Hall			Number of cashiers cubicles installed	5	0.00	R 0 00	R 0 00	Own	EPMLM
BS153	Extension of services	Extension of Licensing services	Elandskr aal			Number of Licensing services extended		0.00	R 0 00	R 0 00	Own	EPMLM
BS154	Learners License Software	Learners License Software	Marble Hall				1	0.00	R 0 00	R 0 00	Own	EPMLM
BS155	Machinery & Equipment (dash Camera	Procure dash camera	All			Number of dash cameras	2	0.00	R 0 00	R 0 00	Own	EPMLM
DISASTE	R MANAGEMEN	Т										
BS156	DISASTER MANAGEMEN T	Awareness programmes	All wards	Improved social well- being	Safe, healthy empowered communities	Number of disaster awareness campaigns scheduled and held per wards	8	86 508.00	100867 .00	106520 .00	Own	EPMLM
BS157		Disaster Management Plan	All wards			Number of Disaster Management Plan	1	0 00	R 0 00	R 0 00	Own	EPMLM
KPA 3: L	OCAL ECONOMI	IC DEVELOPM	ENT									

LED01	LED Support	Ensure economic growth in all sectors of the economy in order to curb unemployme nt and related negative issues	EPMLM	To grow the economy and provide livelihood support	Enhanced and sustainable local economy	Number of training workshops conducted for SMME's	4	R0.00	R 0 00	R 0 00	Own	EPMLM
LED02	LED forum	To foster intergovernm ental relations with regard to LED issues	EPMLM	To grow the economy and provide livelihood	Enhanced and sustainable local	Number quarterly LED forum meetings held	4	R57 792.60	R60 871,23	R63 914, 79	Own	EPMLM
LED03	LED Summit	To foster intergovernm ental relations with regard to LED issues	EPMLM	support	economy	Number of LED Summits	1	R108 901, 80	R114 346,89	R 120 064, 23	Own	EPMLM
LED04	Establishment t of Tourism Association	To improve the relationship with tourism product owners and exploit the opportunities thereof	EPMLM			Number of Tourism Associations established	1	R0.00	R0.00	R0.00	Own	EPMLM
LED05	Updated cooperatives database	To ensure sufficient information for all cooperatives	EPMLM			Number of database developed	1	R0.00	R0.00	R0.00	Own	EPMLM
LED06	Effective CWP Local Reference Forum	To ensure proper management of CWP in all communities	EPMLM			Number of quarterly CWP Local Reference Forum meetings held	4	R0.00	R0.00	R0.00	Own	EPMLM

LED07	EPWP Expense	Job creation EPWP initiatives:	EPMLM		Number of EPWP job opportunities provided (FTE) through EPWP grant funding	447	R 0 00	R 0 00	R 0 00	Own	EPMLM
LED08	Tourism Forum	Job creation Tourism initiatives	EPMLM		# of quarterly Tourism Forum meetings	4	R 0 00	R 0 00	R 0 00	Own	EPMLM
LED09	Approved marketing strategy	Approved marketing strategy	EPMLM		Number of marketing strategies developed		R 0.00	R 0.00	R150 000	Own	EPMLM
LED10	LED Strategy	To update the LED strategy	EPMLM		Number of LED strategies developed	1	R 0.00	R 0.00	R 0 00	Own	EPMLM
LED11	LED Projects Awards	To encourage small businesses to improve business ethics	EPMLM		Hosting of an Annual LED Awards ceremony	1	R133 708.00	R140 000.00	R147 4 13.00	Own	EPMLM
LED12	Fashion Show	To promote fashion designing	EPMLM		Number of fashion shows held		R0. 00	R100 000	R150 000	Own	EPMLM
LED13	Marketing	To profile the LED initiatives	EPMLM		Number of LED initiatives profiled		R0.00	R250 000	R250 000	Own	EPMLM
LED14	Social Responsibility Programs	To improve the public private partnership	EPMLM		# of quarterly reports submitted to Council with respect to the implementation of Social Labour Plan (SLP) and Corporate Social Investment (CSI) programmes of Mining Companies	4	R 0 00	R 0 00	R 0 00	Own	EPMLM

KPA 5: FINANCIAL VIABILITY

FV01	Data Cleansing	To perform data Cleansing	EPMLM	To become financially viable	Increased generation of own revenue and sufficient reserves for investment into communities.	Number of consumer accounts updated	1500	R122 990.08	R 134 390 34	R141 1 09.86	R 0 00	Own	EPMLM
FV02	Revenue enhancement	Undertake campaign for consumers to opt mms and email transmission of invoices	EPMLM			% outstanding service debtors to revenue	15%	R500 000 00	R 525 000 00	R551 2 50.00	R 0 00	Own	EPMLM
FV03	Creditors payments	Report on any identified invoices not paid within 30 days to council.	EPMLM	To become financially viable	Increased generation of own revenue and sufficient reserves for investment	% of approved (compliant) invoices paid within 30 days	100%	R 0 00	R 0 00		R 0 00	Own	EPMLM
FV04	Payments of salaries	Transfer the administrativ e function of payroll to Human Resource and enforce the approved council related policy.	EPMLM		into communities and reduced grant dependency	Payments of Salaries by 25 th of every month.	12 Section 66 reports submitte d to council	R.0.00	R0.00	R0.00		Own	EPMLM
FV05	Compilation of annual and adjustment budget	Acquire budget compilation system and Prepare budget process plan for approval by 31st August 2016.	EPMLM			Submission of MTRE Budget to Council for approval by the 31 May	1 Approve d Budget	R 0 00	R 0 00	R 0 00		Own	EPMLM

FV06	Compilation of In Year reports	Appointment of service providers on a three year period for AFS and FAR and Split roles of Reporting and Budgeting within BTO.	EPMLM	To become financially	Increased	Number of quarterly section 52(d) MFMA reports submitted to the Mayor within legislative timeframes	12 Reports submitte d to Council	R 0 00	R 0 00	R 0 00		Own	EPMLM	
FV07	Implementatio n of SCM regulations and policies	Develop a procurement plan and linking of database to the financial system and also develop SCM procedure manual. Bid Committees should sit on a weekly basis	EPMLM	viable	generation of own revenue and sufficient reserves for investment into communities and reduced grant dependency	Number of quarterly SCM procurement plan reports submitted to the Executive Committee Number of quarterly deviation reports submitted to the MM	4 reports submitte d to Council	R 0 00	R 0 00	R 0 00		Own	EPMLM	
FV08	GAMAP/GRA P Asset Register	Make provision for the personnel to deal with asset management and Appointment of service provider for 36 months to develop the asset register and transfer skills to the	EPMLM			GRAP Compliance Register in Place	1	-	-	-	-	Own	EPMLM	

FV09	Fleet Management	designated personnel. To safeguard and monitor the usage of municipal vehicles.	EPMLM			Number of Fleet Management reports submitted to Council		R0.00	R0.00	R0.00	R0.00	R0.00		
FV10	AFS	To ensure submission of credible AFS	EPMLM			Draft Annual Financial Statements (AFS) submitted on or before 28th August	1 Set AFS submitte d by 31 August 2016	-	-	-	-		Own	EPMLM
KPA 4: M	IUNICIPAL TRA	NFORMATION	AND ORGA	NISATIONAL D	EVELOPMENT									
MTOD0 1	Employment Equity	Compliance with Employment	EPMLM	To employ, develop and retain skilled	Effective and efficient workforce	Number of EE Committee meetings held	1	20224.80	21438. 28	R 0 00			Own	EPMLM
		Equity Act		and capacitated workforce	focused on service delivery	Number of people employed in accordance with EE Plan	11						Own	
	Employment Equity	Employment Equity Committee				Number of EE Committee meetings held	4						Own	
MTOD0 2	Review of organizational structure	To ensure filling of all budgeted vacant posts	EPMLM			% of approved critical posts processed within three months on post being vacant (Sec 56/54A)	100%	0	R 0 00	R 0 00			Own	EPMLM
MTOD0 3	Training Courses	Skills development of staff and Councillors	EPMLM			No. of workforce trained as per target of Workplace Skill Plan (WSP)	60	R570 000	R598 500	R628 4 25.00			Own	EPMLM
MTOD0 4	Occupational Health and Safety	To ensure safe working environment	EPMLM			Number of quarterly Workplace Health and Safety Forum meetings held as scheduled	4	R337 062	R353 9 15.10	R371 6 12.86			Own	EPMLM

MTOD0 5	Employee programmes	Provide employees with wellness programs and support	EPMLM	To develop and retain	Effective and efficient	Number of Employee Wellness Programs held	4	R312 345 .60	R327 9 62.88	R344 3 61.03	Own	EPMLM
MTOD0 6	Employee Merit Awards	To maximize staff capacity and productivity	EPMLM	skilled and capacitated workforce	workforce focused on service delivery	Number of reports for staff awards		R134 832	R 0 00	R 0 00	Own	EPMLM
MTOD0 7	Top learners Awards	To maximize learners capacity and increase economy	EPMLM		,	Number of reports for learners awards	01	95,281.28	R 0 00	R 0 00	Own	EPMLM
MTOD0 8	Labour Forum	To ensure sound labour relations through participation of LLF members	EPMLM			Number of monthly Local Labour Forum (LLF) held as scheduled	12	0.00	R 0 00	R 0 00	Own	EPMLM
MTOD0 9	Human Resource Strategy	To ensure that HR policies gap is closed for proper staff management	EPMLM			Number of policies; processes and prescripts developed and reviewed	12	0.00	R 0 00	R 0 00		EPMLM
MTOD1 0	Placement of staff process	To place and align staff with functions for proper municipal functioning	EPMLM			Number of Approved placement letters issued to staff					Own	EPMLM
MTOD1	Review of organizational structure	To review the organization al structure for proper functioning of the municipality	EPMLM			Review Organizational structure and align to the IDP and Budget	1				Own	EPMLM
MTOD1 2	Job Evaluation	To close the salary- disparities by	EPMLM			% of signed Job Descriptions developed	100%	159 717.6 0	R 167 70 3.48	R 176 08 8.65	Own	EPMLM

		having all jobs evaluated		To develop and retain	Effective and efficient									
MTOD1 3	Bursary fund: Community	To train and prepare youth to be employable for economic development	EPMLM	skilled and capacitated workforce	workforce focused on service delivery	Number of annual community bursaries allocated	8	534 454.2 0	R 561 17 6.91	R 589 23 5.76			Own	EPMLM
MTOD1 4	Bursary fund: staff	To increase the capacity and productivity of staff	EPMLM			Number of annual staff bursaries allocated	17	411 604.2 0	R 432 18 4.41	R 453 79 3.63			Own	EPMLM
MTOD1 5	Records management	To ensure proper record keeping and management by June 2021.	EPMLM			Number of quarterly status reports in terms of the record management system submitted to the Municipal Manager	4 x quarterly reports on record keeping and manage ment compiled	0.00	250 000.00	250 000.00-	- R 0 00		Own	EPMLM
MTOD1 6		To ensure that physical files are safely kept at an off-site archive by June 2021.	EPMLM			Number of quarterly reports on archived records compiled	4 x quarterly reports on archived records compiled						Own	EPMLM
MTOD1	Customer care	To promote customer Services in a coordinated manner by June 2021.	EPMLM			Hosting of Batho Pele event by June 2021	1	R93200.00	R93200. 00	R0. 00.	R0.00		own	EPMLM
New						% procurement of employee name tags.	1	R3500.00	R3500	R0.00	R0.00		Own	EPMLM
MTOD1 8	Maintenance of fire detectors.	To ensure maintenance of the installed systems by June 2021.	EPMLM	To develop and retain	To develop and retain	Number of quarterly reports on maintenance of fire detectors compiled.	4 x quarterly reports on maintena nce of	R70 000.0 0	R17500. 00	R17500 0.00	R1750 0. 00	R1750 0.00	Own	EPMLM

				skilled and capacitated workforce	skilled and capacitated workforce		fire detectors compiled							
MTOD1	Purchase of office furniture	To ensure 100% procurement of office furniture by June 2021.	EPMLM			% of office furniture procured.	100% office furniture procured	R 350.000	R0.00	R0.00	R350 000.00	R0.00	Own	EPMLM
MTOD2 1	ICT Forums FRAMEWORK	To enhance the planning & processes of the ICT section	EPMLM			Number of quarterly ICT steering committee meetings held in terms of the implementation of the ICT governance strategy and policy	4	0.00	0.00	0.00	0.00		Own	EPMLM
MTOD2 2	ICT infrastructure	To provide a secure IT infrastructure that provide appropriate levels of data, in all municipal offices.	EPMLM			Number of quarterly reports on ICT infrastructure performance compiled	4 x quarterl y reports on ICT infrastru cture perform ance compile d	0.00	0.00	0.00	0.00		Own	EPMLM
MTOD2	Website Hosting	To ensure continued hosting and management of the website by SITA.	EPMLM			% of hosting and management of the website by SITA	100% hosting and manage ment of the website by SITA	68,254.20		R 0 00			Own	EPMLM
new	ICT Computers	To provide working tools to the employees	EPMLM	To develop and retain skilled and	Effective and efficient workforce focused on	Number of procured laptops and deskops	•	100,000.0						

		of the municipality		capacitated workforce	service delivery							
MTOD2 5	Legal Cost	To ensure that policies comply with legislations.	EPMLM		,	% of Service Level Agreements (SLA's) and Employment Contracts processed within the time frame of 30 days	100%	135,695.3 3	R 0 00	R 0 00	Own	EPMLM
						Number of policies developed in line with legislation.						
MTOD2 6	By-laws confirmation and publishing	To ensure that By-laws are compliant to legislations and are published	EPMLM			Number of By-laws received for confirmation and published	1				own	EPMLM
MTOD2 7	Legal matters	To advice and facilitate representatio n on legal matters	EPMLM			Number of legal advice given and the status of cases received and attended to.	12 reports				Own	EPMLM
MTOD2 8		To assist with the development and maintenance of Service Level Agreement	EPMLM			Number of Service Level Agreement developed and duly signed.	12 reports				Own	EPMLM
MTOD2 9	IDP Process	To guide the municipality towards achieving its vision and service delivery obligations	EPMLM	To develop and retain	Effective and efficient workforce	Final IDP tabled and approved by Council by the 31st May	01	R255 162 .80	R267 9 20.94	R 281 316 99	Own	EPMLM
MTOD3 0	Strategic Planning Session	To guide the municipality towards achieving its	EPMLM	skilled and capacitated workforce	focused on service delivery	Annual Strategic Lekgotla Planning session convened as scheduled	01	R316 159 20	R331 967.16	R348 5 64.52	own	EPMLM

		vision and	1				1						1	
		service												
		delivery												
		obligations												
MEODS	D. C		EDMI M			D (; (02	0.00	0.00		D 0 00	0	EDMI M	
MTOD3	Performance	To provide	EPMLM			Performance review for	02	0.00	0.00		R 0 00	Own	EPMLM	
1	Assessments	performance				section 54/56 conducted								
		review of												
		directors												
		/senior												
		managers to												
		ensure												
		accountability												
		to council												
MTOD3	PMS Quarterly	To improve	EPMLM			Number of Quarterly	04	R64 360.8	R67 578	R70 957	R 0 00	Own	EPMLM	
2	Lekgotla	the capacity of				institutional Performance		0	.84	.78				
		the				Reports submitted to								
		municipality				Council per quarter								
MTOD3	Review	To improve	EPMLM			Reviewed Performance	01	0.00	0.00	R 0 00	R 0 00	own	EPMLM	
3	performance	the capacity of				management Framework								
	management	the												
	Framework	municipality												
	1141110110111	indine pancy												
KPA 6: G	OOD GOVERNA	NCE AND PUBI	LIC PARTIC	CIPATION										
`	Special	To ensure	EPMLM	To create a	Public		12	R448 874	R401	R421	R 0	Own	EPMLM	
	Programs	the		culture of	confidence			.60	529	605.00	00			
	. regianie	maximum		accountabilit	through an				0_0	000.00				
		participation		y and	unqualified									
		of		transparency	audit opinion									
		designated		Tanoparency	addit opinion		1							
		groups in the												
1		activities of					1							
		special												
				To create a	Public		1							
1	I	programs												
		within the		aultura at										
		within the		culture of	confidence									
0000	Dublic	municipality		accountabilit	through an	Number of Comment	40	D200 070	D400	D.400		2118-	EDM A	
GG02	Public participation		EPMLM			Number of Community stakeholder meetings	12	R389 270	R408 733	R420 170		own	EPMLM	

		participation in the municipal activities				facilitated and attended								
	SOMA						1	R227 631 .60	R239 0 13	R250 964				
GG03	Ward committee support	To ensure the maximum participation of ward committees	EPMLM			No. of monthly Ward Committees meetings held	196 Ward Committ ees meeting s	1,920,000	R480 0 00.00	R480 0 00.00	R480 000.0 0	R480 000.0 0	Own	EPMLM
GG04	Mayoral programme: Youth development	To develop programs to ensure effective participation of young people in the activities of the municipality	EPMLM			Number of Youth programmes / initiatives implemented each quarter	4 Progra ms on various activitie s impleme nted	R145 454 .40	R136 977	R143 826			Own	EPMLM
GG05	Municipal Newsletter	To inform the community about municipal activities	EPMLM			Number of newsletters published	4 newslett ers publishe d	332 098.20	348 703.11	366 138.21	R 0		Own	EPMLM
GG06	Programmes, Events and Meetings	LAC,DAC,W AC Meetings To have LAC functional structures	Marble Hall			Number quarterly Local Aids Council meetings scheduled and held	4	R92 723. 40	R97 35 9.57	R 102 22 7.55	R 0		Own	EPMLM
GG07	Awareness campaigns	Conduct HIV /Aids Awareness campaigns	All wards	To create a	Public	Number of quarterly HIV/AIDS awareness campaigns conducted	4	R62 609. 40	R65 739.87	R 69 026. 86	R 0 00		Own	EPMLM
GG08	Training of Councillors	Skills Developmen t and training of Councillors	EPMLM	culture of accountabilit y and transparency	confidence through an unqualified audit opinion	Number of councillors to be trained	32	520 000.0 0	238,20 3.20	R0.	R0		Own	EPMLM

GG09	Internal Audit	Risk Based audit services	EPMLM			Internal Audit Policies reviewed by the Council	3	0.00	0.00	0.00		own	EPMLM
			EPMLM			Strategic Internal Audit Plan and Annual Internal Audit Plan approved by Audit Committee	1	0.00	0.00	0.00		own	EPMLM
			EPMLM			Number of Internal Audit report submitted to the Audit Committee per quarter (the internal audit report will comprise of the audit reports due as per the approved annual audit plan)	4	153 804.19	0.00	0.00		own	EPMLM
			EPMLM			% of Internal Audit Findings resolved per quarter as per the Internal Audit Action Plan(Total Organisation)	100%	0.00	0.00	0.00		own	EPMLM
GG10	Audit of Performance Information (AOPI)	Auditing performance information as per MSA 45	EPMLM			Number of AOPI audit reports compiled	4	0.00	0.00	0.00		own	EPMLM
GG11	Operation Clean Audit(OPCA)	Developing and implementin g audit	EPMLM			Action Plan on issues raised by the Auditor General compiled and tabled to Council	1	0.00	0.00	0.00		own	EPMLM
		improvement plan based on AGSA findings	EPMLM	To create a culture of accountabilit	Public confidence through an	% of Auditor General matters resolved as per the approved Audit Action plan(Total organisation)	100%	0.00	0.00	0.00		own	EPMLM
GG12	Operation Clean Audit(OPCA)	External quality assurance as per section 1312 of the Institute of		y and transparency	unqualified audit opinion	external quality assurance review/assessment of the internal audit function	1	300 000,00	0.00	0.00	0.00		

		Internal Auditors' international Standard for Professional Practice of Internal Auditing											
GG13	Audit & Perfomance Committee Audit &	Audit & Perfomance Committee Audit &	EPMLM			Number of quarterly Audit & Performance Committee Meetings held	4	488 237,40	0.00	0.00	0.00	own	EPMLM
	Perfomance Committee Audit & Perfomance	Perfomance Committee Audit & Perfomance	EPMLM			Number of quarterly Audit & Performance Committee Meetings held	4	488 237,40	0.00	0.00	0.00	own	EPMLM
	Committee	Committee	EPMLM			Number of quarterly Audit & Performance Committee Meetings held	4	488 237,40	0.00	0.00	0.00	own	EPMLM
GG14	Anti-fraud awareness workshops/ca	Awareness workshops on fraud and	EPMLM			Anti-fraud and Corruption Activity plan approved	1	0.00	0.00	0.00		own	EPMLM
	mpaigns	corruption matters	EPMLM			% execution per quarter of activities outlined in the Antifraud and corruption activity plan (Total Organisation)	100%	0.00	0.00	0.00		own	EPMLM
			EPMLM	To create a culture of accountabilit	Public confidence through an	Number of quarterly anti-fraud and corruption awareness campaigns held	4	0.00	0.00	0.00		own	EPMLM
GG15	Risk Management Committee	Quarterly and Special risk Committee meetings	EPMLM	y and transparency	unqualified audit opinion	Number of quarterly Risk Committee Meetings held	4	0.00	0.00	0.00		own	EPMLM
			EPMLM			Number of Risk Management reports submitted to the Audit Committee per quarter	4	0.00	0.00	0.00		own	EPMLM

			EPMLM	% execution of Risk management plan within prescribed timeframes per quarter (Total organisation)	100%	0.00	0.00	0.00		own	EPMLM
GG17	Security Management Services	Security advisory services for	EPMLM	Security risk assessment conducted and approved	1	0.00	0.00	0.00	0.00	own	EPMLM
		municipality	EPMLM	Security upgrade plan developed and approved	1	0.00	0.00	0.00	0.00	own	EPMLM
			EPMLM	% implementation of Security upgrade plan activities within prescribed time-frames	100%	R 169 180,20	0.00	0.00	0.00	own	EPMLM
			EPMLM	# of Municipal Community halls safe- guarded through EPWP programme	10	R 1 317 00.00	0.00	0.00	0.00	own	EPMLM
			EPMLM	# of Security monitoring & Incident management reports complied	12	0.00	0.00	0.00	0.00	own	EPMLM
			EPMLM	# of Security awareness/educational campaigns conducted	4	0.00	0.00	0.00	0.00	own	EPMLM
			EPMLM	# Municipal Buidlings Safe-guarded through contracted service provider.	19	6 000 000,00	R3 000 000	R3 000 000	R3 000 000	own	EPMLM

2. Sector Departments Projects 2019/20

2.1 SDM Infrastructure and Water Services

STRATEGY (APPROACH TO ACHIEVE OBJECTIVE)	PROJECT	BACKLOG	BASELINE 2018/2019	INDICATORS	ANNUAL TARGET 2019/2020	BUDGET 2019-2020	BUDGET 2020-2021	BUDGET 2021-2022	FUNDER/F UND NAME	
		Stra	tegic objective 1: To redu	ice water services b	acklog with 90% by Ju	ıne 2022				
RBIG										

STRATEGY (APPROACH TO ACHIEVE OBJECTIVE)	PROJECT	BACKLOG	BASELINE 2018/2019	INDICATORS	ANNUAL TARGET 2019/2020	BUDGET 2019-2020	BUDGET 2020-2021	BUDGET 2021-2022	FUNDER/F UND NAME		
By monitoring and supervising the project under SLA	Moutse phase 13 &14(Professiona I fees)	NA	The upgrading of WTW is completed	Percentage of M&E components installed	100% M&E Components Installed	R14 752 230.00	0	0	RBIG		
		Stra	tegic objective 1: To redu			ine 2022					
PLANNING & REGULATION											
Appointment of the professional service provider for the development of feasibility study or the upgrading of Marble Hall bulk sewer.	Development of feasibility study in Marble Hall town for bulk sewer and pump station	Old and under capacity of sewer network	Service provider appointed during 2015/16 FY	Number of feasibility studies conducted	01 Feasibility Study completed for Marble Hall Sewer line and pump- station	R3 000 000.00	R10 000 000.00	R15 000 000	SDM		
		Stra	tegic objective 1: To redu	ce water services ba	acklog with 90% by Jι	ine 2022					
				WSIG PROJECTS							
By facilitating the approval of final design by DWS By appointing the contractor	Flag Boshielo Water Conservation Water Demand Management	1559hh	The village is fully reticulated supplied water for 24hrs without payment	No of household meters installed	450 household meters Installed	R10 000 000	R10 000 000	R12 612 000	WSIG		
		Stra	tegic objective 1: To redu	ce water services ba	acklog with 90% by Jι	ıne 2022					
				MIG							
By facilitating the approval of final design by DWS By appointing the contractor	Ephraim Mogale VIP Backlog Programme (Phase2,3)	12 063	15 180 VIP units constructed	No of VIP sanitation units completed	3000 VIP sanitation units constructed	R12 000 000	R12 000 000.00	R12 000 000	MIG		

2.2 Eskom

Munic Name	Project Name	Planned CAPEX 2019/2020	Planned Connections 2019/2020
LIM471_Ephraim Mogale	Mogalatsane Ext	R 1 251 675.57	34
LIM471_Ephraim Mogale	Morarela Ext	R 1 848 583.72	53
LIM471_Ephraim Mogale	Mamphokgo Ext	R 3 468 572.50	75
LIM471_Ephraim Mogale	Mohlalaotwane	R 971 943.20	24

2.3 Department of Environmental Affairs

Name of Project /Programme	Area of Implementation	Total Budget	Project Timeframes
Sekhukhune District Good Green Deeds Programme (Eradication of illegal dumping sites)	All LMs	R9 049 773, 76	2019-2021
Youth Community Outreach Programme	All LMs	Multi-year programme	2019-2022

2.4 Department Of Education

NAME OF THE SCHOOL	EMIS NUMBER	LOCAL MUNICIPALITY	EDUCATION DISTRICT	IMPLIMANTING AGENT
MOKONE A MABULE SECONDARY	924651927	EPHRAEM MOGALE	SEKHUKHUNE SOUTH	LDPW&I

2.5 SASSA ICROP PLAN

MUNICIPALITY	OFFICE	AREA	DATE	TARGET NO OF BEN
Ephraim mogale	Leeuwfontein	Tsantsabela	19/09/2019	500

2.6. RAL

Item	Project No.	Road Number	Project Name	District	Municipalit y	Road - surfaced/gravel/bridges /drainage structures/erosion protection, etc.	Budget programme number	MTEF Forward Estimate s (19/20)	MTEF Forward Estimate s (20/21)	MTEF Forward Estimate s (21/22)	MTEF Forward Estimate s (22/23)
1	RAL/T6 30B	D2664,D2 919,D2922	D2664,D2919,D292 2 Tshikanosi to Malebitsa, Phase A Improvements to increase structual capacity of existing pavement layers by	Sekhukhune	Ephraim Mogale	Drainage structure, Road	Roads Infrastructure	R0	R0	R0	R0

Item	Project No.	Road Number	Project Name	District	Municipalit y	Road - surfaced/gravel/bridges /drainage structures/erosion protection, etc.	Budget programme number	MTEF Forward Estimate s (19/20)	MTEF Forward Estimate s (20/21)	MTEF Forward Estimate s (21/22)	MTEF Forward Estimate s (22/23)
			adding new granular layers								
2	RAL/T6 30B (A)	D2664,D2 919,D2922	D2664,D2919,D292 2 Tshikanosi to Malebitsa, Phase A Improvements to increase structual capacity of existing pavement layers by adding new granular layers	Sekhukhune	Ephraim Mogale	Drainage structure, Road	Roads Infrastructure	R17 777 582	R0	R0	R0
3	ТВА	Various roads	Household based Routine Road Maintenance	Sekhukhune	Ephraim Mogale	Maintenance	Programme 4	R12 623 241	R13 124 119	R13 124 119	

3. Annual Budget for Assessment of Municipal Financial Status 2020/2021-2021/2022-22/2023

Grants and Subsidies

The Municipality will receive the following Grants as per the Division of revenue Bill:-

		Adjusted	Budget Year	Budget Year +1	Budget Year +2
R Thousands		Budget	2020/21	2021/22	2022/23
RECEIPTS					
Operating Transfers and Grants					
National					
Grant MIG	33 443 004,00	33 443 004,00	33 238 000,00	35 885 000,00	37 822 000,00
Finanacial Management Grant	2 680 008,00	2 680 008,00	3 000 000,00	3 300 000,00	3 300 000,00
Equitable share	144 977 004,00	144 977 004,00	155 455 000,00	167 042 000,00	177 013 000,00
EPWP Grant	1 317 000,00	1 317 000,00	1 165 000,00	ı	-
Energy Efficiency & Demand Side					
Management Grant	1	-	4 000 000,00	3 000 000,00	3 000 000,00
Total Receipts of Transfer and Grants	182 417 016,00	182 417 016,00	196 858 000,00	209 227 000,00	221 135 000,00

Investments

- Investment policy was adopted by council on 29 May 2014, the reviewed policy has been submitted for approval with other budget related policies for 2019/20 financial year.
- All investments will be made in line with the investment policy.
- On a quarterly basis the Chief Financial Officer submit to council report reflecting information on the council's investment portfolio, including the type of investment, interest rates, period of investment and a summary of the exposures to particular financial institutions. The CFO must submit once a year a certificate of compliance that no gifts, commission or other consideration was received for investments made.
- The CFO must keep an investment register for all investments made.
 - -The municipality is banking FNB as its Primary account

Audits

2016/2017	2017/2018	2018/2019
Qualified	Unqualified	Qualified

The municipality has improved 2016/2017 audit opinion, after getting three years consecutive disclaimers. Action plan has been developed to improve the 2018/2019 audit opinion since the municipality obtained unqualified opinion in 2017/2018 financial year.

Revenue Management

The municipality continues to render services which are legislated primarily by the Constitution of the Republic of South Africa and Municipal Finance Management Act and Legislations.

Municipal revenue comprises of own revenue and grants. Own revenue contribute more 40% of total revenue for 2019/2020 financial year. The municipality main sources of revenue are as follows,

- Property Rates;
- Electricity,
- Refuse as well as other income.

The municipal revenue across the board has increased by average of 5.2% in year under review. All the grants revenue is dealt with in terms of the requirement of DORA. The municipality apply indigent policy to cater for the indigent population of Ephraim Mogale Local Municipality.

Electricity and property rates remain the major source of own revenue for the municipality.

The only municipal service charges the municipality provide to the community is refuse removal. Water and sanitation has now been taken fully over by the District Municipality.

The outstanding debtors amounted to R 43.6 million during 2017/18 audit, the average payment rate is 80%. The municipality is implementing its Debt Management and Credit Control Policy using its own internal capacity and debt collector to be appointed by the municipality.

Revenue sources

Electricity and property rates remain the major source of own revenue for the municipality.

The only municipal service charges that municipality provide to the community is refuse removal. Water and sanitation has now been taken fully over by the District Municipality.

LIM471 Ephraim Mogale - Table A4 Budgeted Finan	cial Performance (re	evenue and expend	liture)		
Description	Description Budget Year		2020/21 Medium Term Revenue & Expenditure Framework		
R thousand	Original Budget	Adjusted Budget	Budget Year 2020/21	Budget Year +1 2021/22	Budget Year +2 2022/23
Revenue By Source					
Property rates	37 509	37 406	39 126	41 004	42 973
Service charges - electricity revenue	61 292	60 063	66 460	69 909	73 265
Service charges - refuse revenue	4 464	4 783	5 252	5 504	5 769
Rental of facilities and equipment	164	182	189	198	208
Interest earned - external investments	3 685	5 570	4 000	5 837	5 837
Interest earned - outstanding debtors	7 463	7 900	8 263	8 660	9 076
Fines, penalties and forfeits	112	134	132	138	145
Licences and permits	3 522	4 878	5 105	5 351	5 607
Other revenue	1 442	1 110	1 158	1 213	1 272
Total Own Revenue	119 653	122 025	129 686	137 816	144 151
Grant MIG	33 443	33 443	33 238	35 885	37 822
Finanacial Management Grant	2 680	2 680	3 000	3 300	3 300
Equitable share	144 977	144 977	155 455	167 042	177 013
EPWP Grant	1 317	1 317	1 165	_	-
Energy Efficiency & Demand Side Management Grant		_	4 000	3 000	3 000
Total Grants	182 417	182 417	196 858	209 227	221 135
Total Revenue	302 070	304 442	326 544	347 043	365 286

Debtors Management

The municipality collect an average of 80% of revenue across the municipality however the challenge has always been the collection of historical debts. Debt collector has currently been appointed to deal with the situation. The municipality has positive liquidity ratio which means the municipality is able to honour its obligation in a period of 90 days without the challenge.

Billing

Billing system is in place at the municipality and marked improvement in the quality of billing statements has been observed. The municipality always starts by billing on a test system to avoid incorrect billing before billing on a live system.

Expenditure Management

The municipality is currently settling its creditors within 30 days after receipt of an invoice as required by the MFMA section 65(e) read with circular 49 issued by National Treasury. Currently municipal make payments on a daily basis to eradicate any possible backlogs. The municipality has also developed a centralized email to receive invoices to avoid any delays in paying those invoices.

Expenditure trend

EXPENDITURE	2020-2021	2021-2022	2022-2023
Capital Expenditure	52 251 100,00	64 998 742,42	66 900 900,00
Operational and Maintenance Expenditure	318 288 831,80	331 198 806,72	349 692 349,94

There are six key factors that have been taken into consideration in the compilation of the 2020/21 MTREF:

- National Government macro-economic targets;
- The general inflationary outlook and the impact on Municipality's residents and businesses;
- The impact of municipal cost drivers;
- The increase in prices for bulk electricity
- The increase in the cost of remuneration by 7%.
- The 80% average payment rate.

VOTE DESCRIPTION Current Year 2019/20		2020/21 Medium Term Revenue & Expenditure Framework			
	Original	Adjusted	_	Budget Year	-
Capital Expenditure - Functional	Budget	Budget	2020/21	+1 2021/22	+2 2022/23
Governance and administration	370	370	815	70	_
Executive and council					
Finance and administration	370	370	815	70	_
Internal audit					
Community and public safety	2 570	2 570	600	3 095	_
Community and social services	2 470	2 470	500	3 095	_
Sport and recreation					
Public safety					
Housing	100	100	100		
Health					
Economic and environmental services	40 537	40 537	44 076	55 691	45 931
Planning and development					
Road transport	40 537	40 537	44 076	55 691	45 931
Environmental protection					
Trading services	6 284	6 284	6 760	14 743	12 370
Energy sources	6 284	6 284	6 760	14 743	12 370
Water management					
Waste water management					
Waste management	_				
Other	456	600			
Total Capital Expenditure - Functional	50 217	50 361	52 251	73 599	58 301
Funded by:					
National Government	33 443	33 443	33 238	35 885	37 822
Provincial Government					SECOND SE
District Municipality					
Transfers recognised - capital	33 443	33 443	33 238	35 885	37 822
Borrowing					
Internally generated funds	16 814	16 918	19 013	37 714	20 479

Capital Expenditure

Total capital expenditure for 2019/2020: R 50 257 000

The Municipal Infrastructure Grant will fund 67% of capital expenditure and 33% will be funded from own in 2019/2020 financial year. Capital budget is highly financed by MIG over the MTREF.

Asset and Liability Management

Municipality has established asset management unit which is now fully functionalr. The unit was a key sub-function within the SCM division.

The unit is responsible to oversee the assets with total value of R925 Million at net book value.

The municipal asset register has the following key components;

- Investment property
- Community and infrastructure assets;
- Movable assets;
- Finance lease assets;
- Heritage assets;
- Land
- And other assets.

Municipality verifies assets on an ongoing basis. Assets are recorded either at fair value, cost or depreciated replacement cost. In general the community wealth of the municipality amounts to R 957 880 349. The total assets amount to R 1 039 983 751 whilst the total liabilities amount to R 45 900 236

CHAPTER 13 - INTERGRATION

The requirement of the IDP process is to achieve integration with the initiatives of other sphere of government, alignment between projects and programs and legislative requirement of sectorial legislation. The major output of this phase is the integration of plans and programmes. The following is an update on the status of such plans.

Status of the plans

Status of the plans Sector Plan	Date of approval	Last date of review	Current status
SDF	27/06/2007	Reviewed in 2018	Functional
LED Strategy	2008	Under review	Functional
LUMS	23/06/2017	Reviewed in 2017	Functional
5 years Financial plan	Annual	Annual	Functional
5 years Infrastructure Plan	Annual	Annual	Functional
Integrated Waste Management Plan	30/09/2003	Under Review 2019	Functional
Integrated Environmental Plan	29/03/2005	n/a	Functional

Status of the plans Sector Plan	Date of approval	Last date of review	Current status
Integrated Transport Plan	N/A	N/A	N/A
Draft HIV/AIDS policy	Draft available	Draft available	Draft available
Energy Master Plan	27/02/2018	New	Functional
Electricity Network Operations and Maintenance Plan	20/04/2018	New	Functional
Public Lighting Master Plan	28/05/2019	New	Functional
Road Master Plan	27/06/2017	2017/18 to be reviewed	Functional
		after every years	
Municipal Infrastructure Investment Framework	N/A	N/A	N/A
Public Participation/Communication Strategy	27/06/2013	2017/2018	Functional
Work skills Plan	N/A	2018/2019	Functional
Employment Equity Plan	11/12/2014	2018/2019	Functional
Housing Plan	COGHSTA	COGHSTA	COGHSTA
Audit Action Plan	Annually	Annually	Functional
Risk Management Strategy	N/A	N/A	Waiting for Council Approval
Anti-corruption plan	N/A	N/A	Waiting for Council Approval
Disaster Management Plan	26/09/2006	N/A	Waiting for Council Approval
Institutional plan (IDP)	Annual	Annual	Functional
PMS Framework	25/11/2010	12/12/2019	Functional
Safety and Security Strategy	N/A	N/A	N/A
Telecommunication Strategy	N/A	N/A	N/A
Human Settlement Plan	N/A	N/A	N/A

Status of the plans Sector Plan	Date of approval	Last date of review	Current status
Integrated Transport Plan	N/A	N/A	N/A

APPROVAL

Ephraim Mogale Local Municipality addressed gaps that were identified by adopting a developmental approach and by insuring that it can respond to and meet the challenges it faces as an organization. It has developed its strategic focus within its integrated developmental processes with programs based on both national KPAs and municipal strategies.

Signed	
CLLR MOTHOGOANE MD	DATE
CLLR MOTHOGOANE MD MAYOR	DATE